



US00D352758S

**United States Patent** [19]  
**Tate**

[11] **Patent Number: Des. 352,758**  
[45] **Date of Patent: \*\* Nov. 22, 1994**

[54] **DIVOT TOOL**

[76] **Inventor: John Tate, 14535 Firestone Blvd., La Mirada, Calif. 90638-5920**

[\*\*] **Term: 14 Years**

[21] **Appl. No.: 9,964**

[22] **Filed: Jun. 28, 1993**

[52] **U.S. Cl. .... D21/234**

[58] **Field of Search ..... 273/32 B; D21/234**

[56] **References Cited**

**U.S. PATENT DOCUMENTS**

D. 209,973	1/1968	Klitzner .....	D21/234
D. 225,756	1/1973	Stephens et al. ....	D21/234
3,744,542	7/1973	Stephens et al. .	
4,315,624	2/1982	Buckman .....	273/32 A
4,627,621	12/1986	Tate .....	273/32 B
4,960,239	10/1990	Wait .....	273/32 B
4,960,278	10/1990	Hainey .....	273/32 B
5,116,046	5/1992	Pace .....	273/32 B

**OTHER PUBLICATIONS**

Walt Disney Family Gift Catalog, Fall 1987, p. 23, item F (Mickey Paperweight).

Keeper of the Green brochure by Golf Design U.S.A.

*Primary Examiner*—Melvin B. Feifer

*Assistant Examiner*—Cheri Cohen

*Attorney, Agent, or Firm*—Charles H. Thomas

[57] **CLAIM**

The ornamental design for a divot tool, as shown and described.

**DESCRIPTION**

FIG. 1 is a left front perspective view of a divot tool showing my new design;

FIG. 2 is a front elevational view thereof, it being understood that the rear elevational view is identical thereto;

FIG. 3 is a right side elevational view, it being understood that the left side elevational view is identical thereto;

FIG. 4 is a top plan view thereof; and,

FIG. 5 is a bottom plan view thereof.

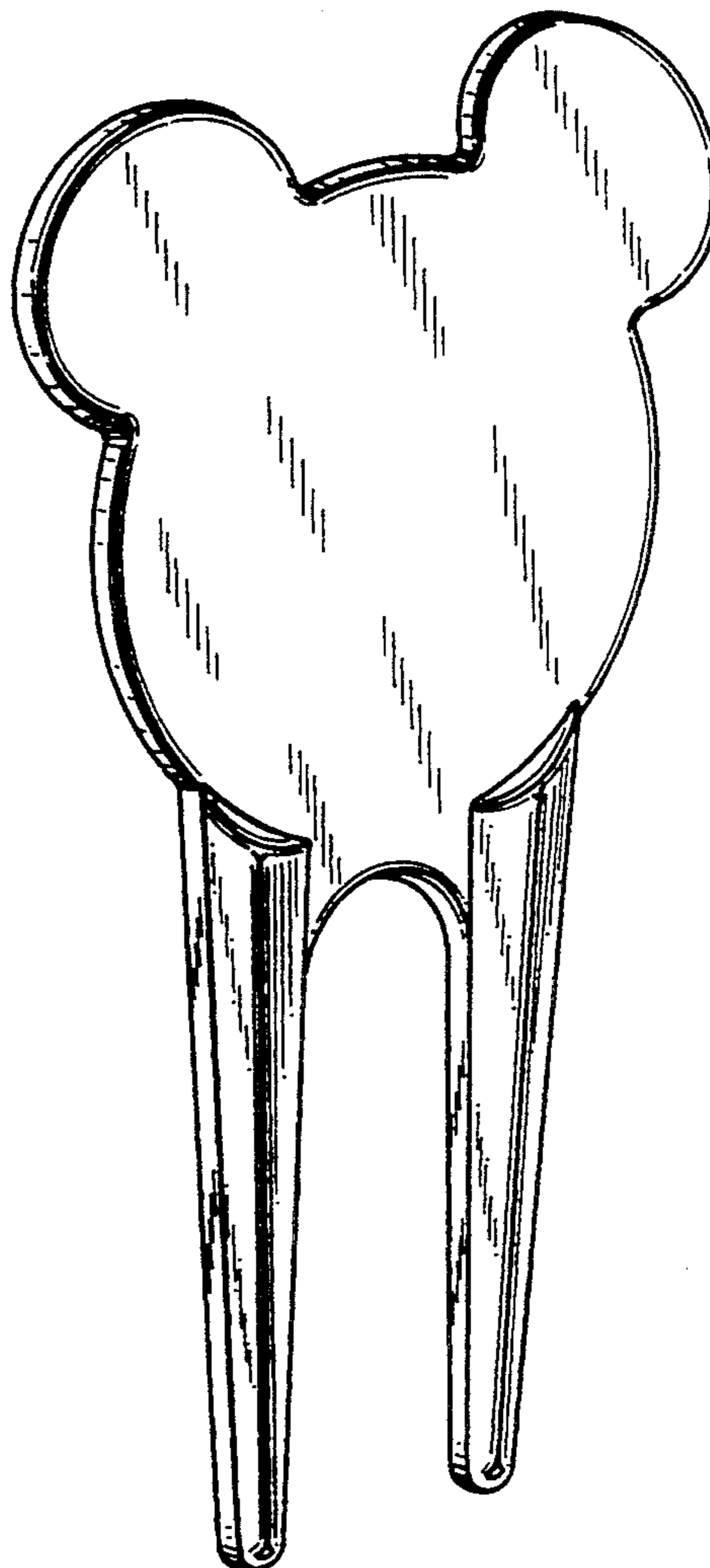


FIG-1

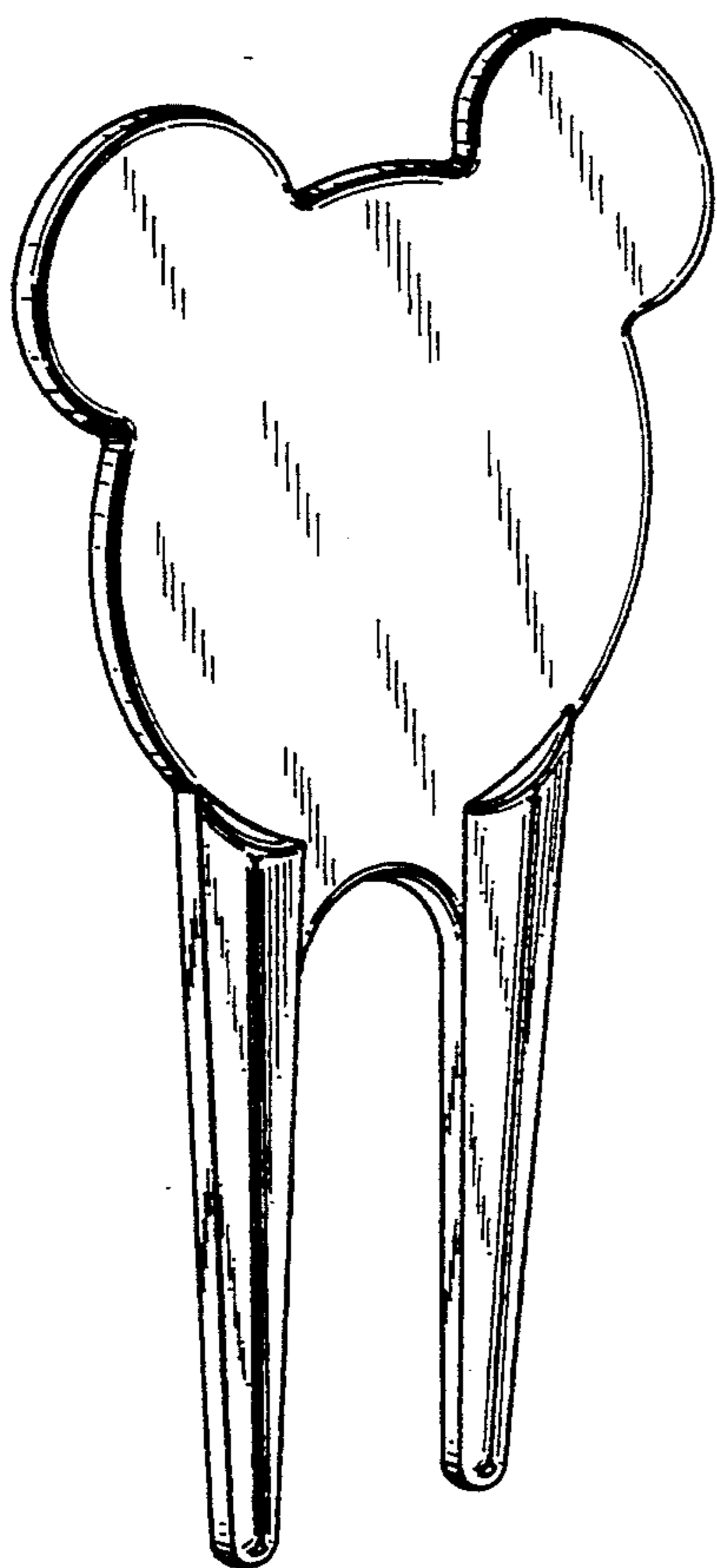


FIG-2

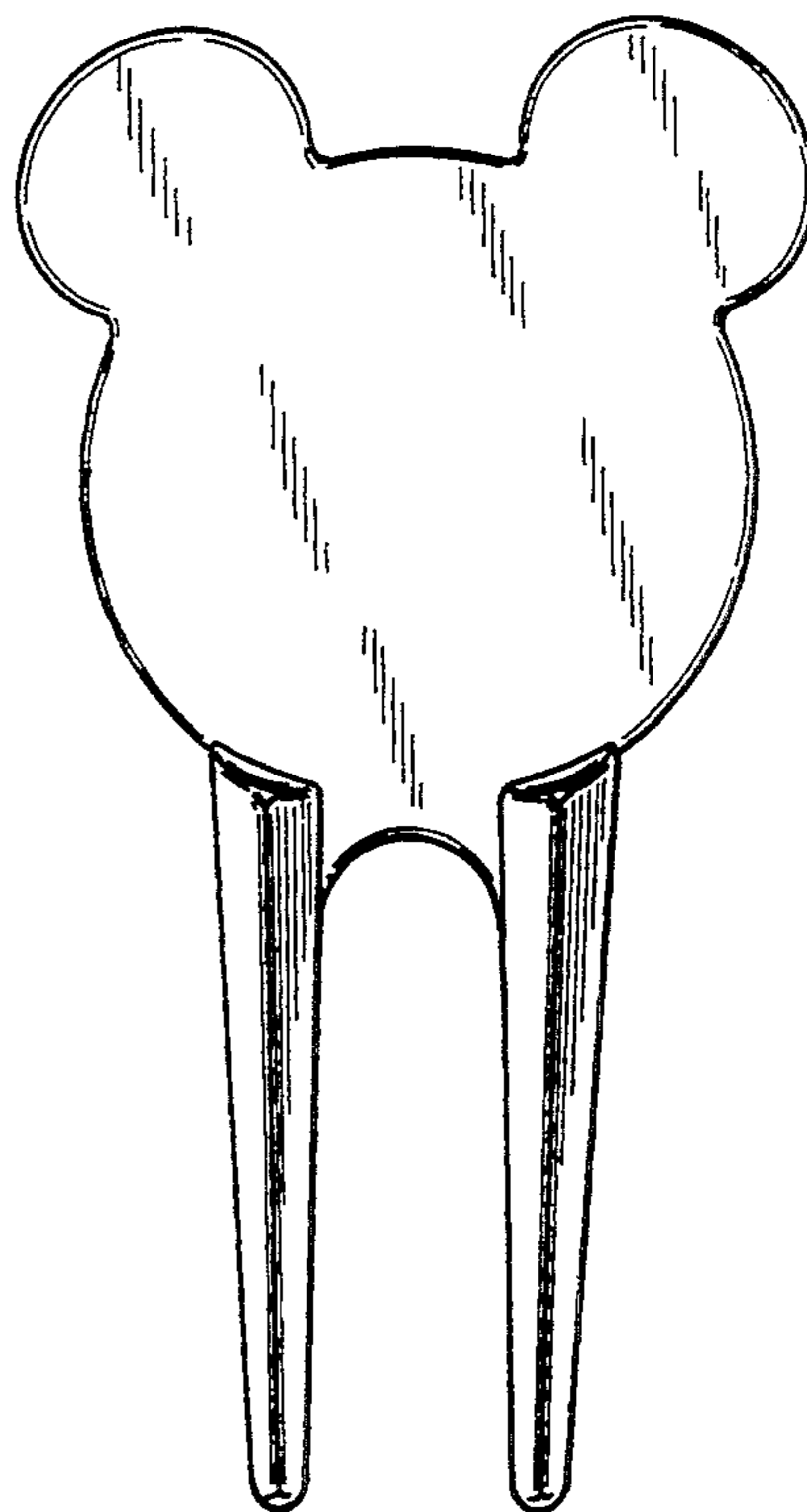


FIG-3



FIG-4



FIG-5

