



US00D343592S

United States Patent [19]

[11] Patent Number: **Des. 343,592**

Vernon

[45] Date of Patent: **** Jan. 25, 1994**

[54] **HOLDER FOR GREETING CARDS**

[76] Inventor: **Frank J. Vernon, 16 Powell Rd., Emerson, N.J. 07630**

3,581,419	6/1971	McCracken	40/124
4,203,239	5/1980	Williams et al.	D6/457
4,510,189	4/1985	Girard	40/124.1
4,993,560	2/1991	Jaffe	40/124

[*] Notice: The portion of the term of this patent subsequent to Apr. 2, 2005 has been disclaimed.

Primary Examiner—Wallace R. Burke
Assistant Examiner—Marcus Jackson
Attorney, Agent, or Firm—Siegmar Silber

[**] Term: **14 Years**

[57] **CLAIM**

[21] Appl. No.: **770,962**

The ornamental design for holder for greeting cards, as shown and described.

[22] Filed: **Oct. 4, 1991**

[52] U.S. Cl. **D11/120; D6/457**

DESCRIPTION

[58] Field of Search 40/124, 124.1, 152, 40/152.1, 1, 124.4; D6/553, 457; D20/10, 39, 40, 42, 43; D11/120, 118, 122, 130.1, 142

FIG. 1 is a front elevational view of a holder for greeting cards showing my new design with the broken lines indicating folding areas;

[56] **References Cited**

U.S. PATENT DOCUMENTS

D. 157,082	1/1950	Patton	D6/457
D. 222,307	12/1971	Dogliotti	D6/457
D. 241,209	8/1976	Petrosinelli	D6/457
D. 241,394	9/1976	Widdowson	D6/457
2,913,843	11/1959	Wittick	40/124
2,939,234	6/1960	Hill	40/124
3,203,125	8/1965	Stoessel	40/124.1

FIG. 2 is a side elevational view thereof, with the opposite side being a mirror image;

FIG. 3 is a top plan view thereof;

FIG. 4 is a bottom plan view thereof;

FIG. 5 is a perspective view thereof with the holder shown in closed condition;

FIG. 6 is a right side elevational view thereof;

FIG. 7 is a left side elevational view thereof;

FIG. 8 is a top plan view thereof; and,

FIG. 9 is a bottom plan view thereof.

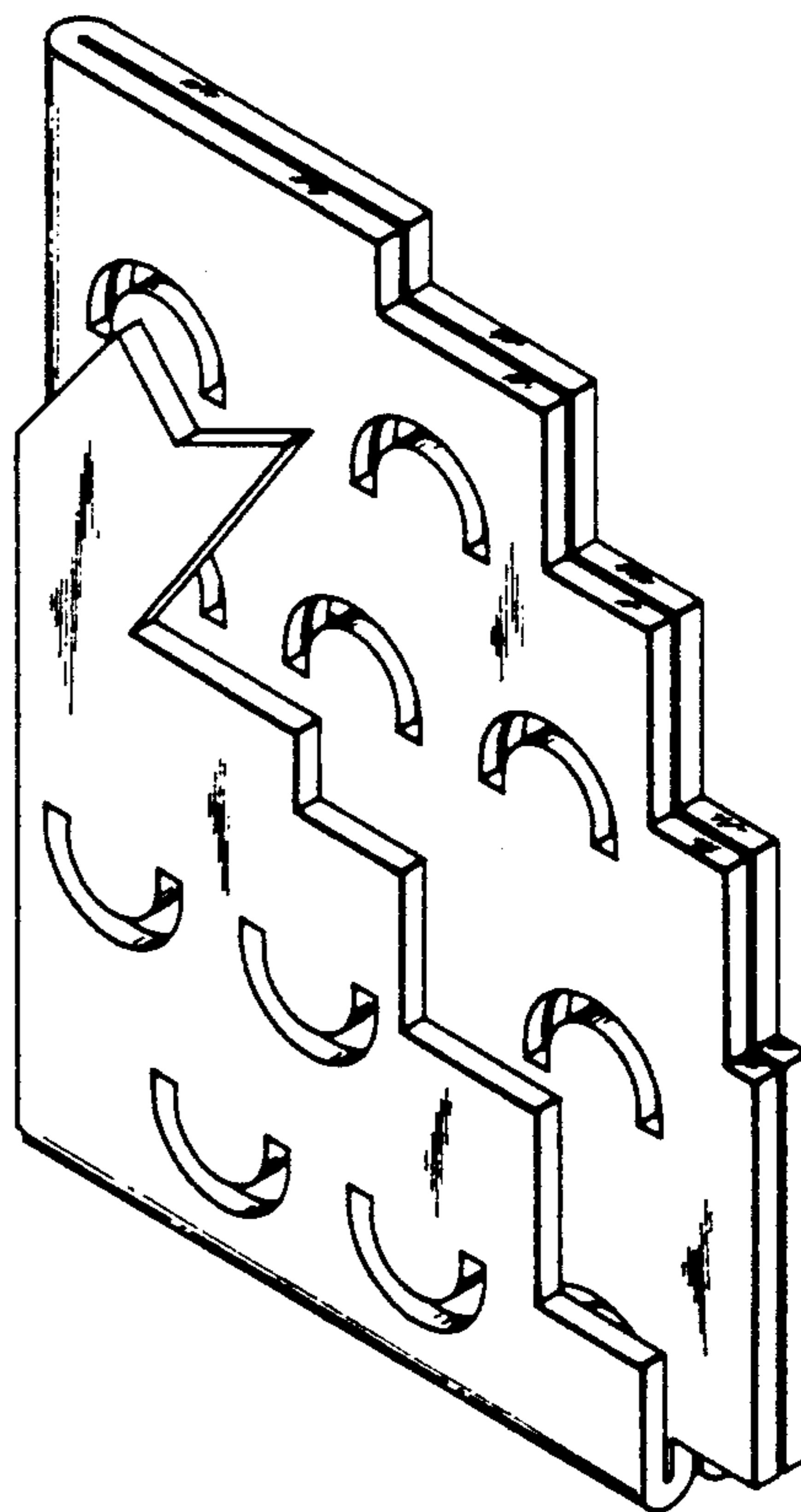
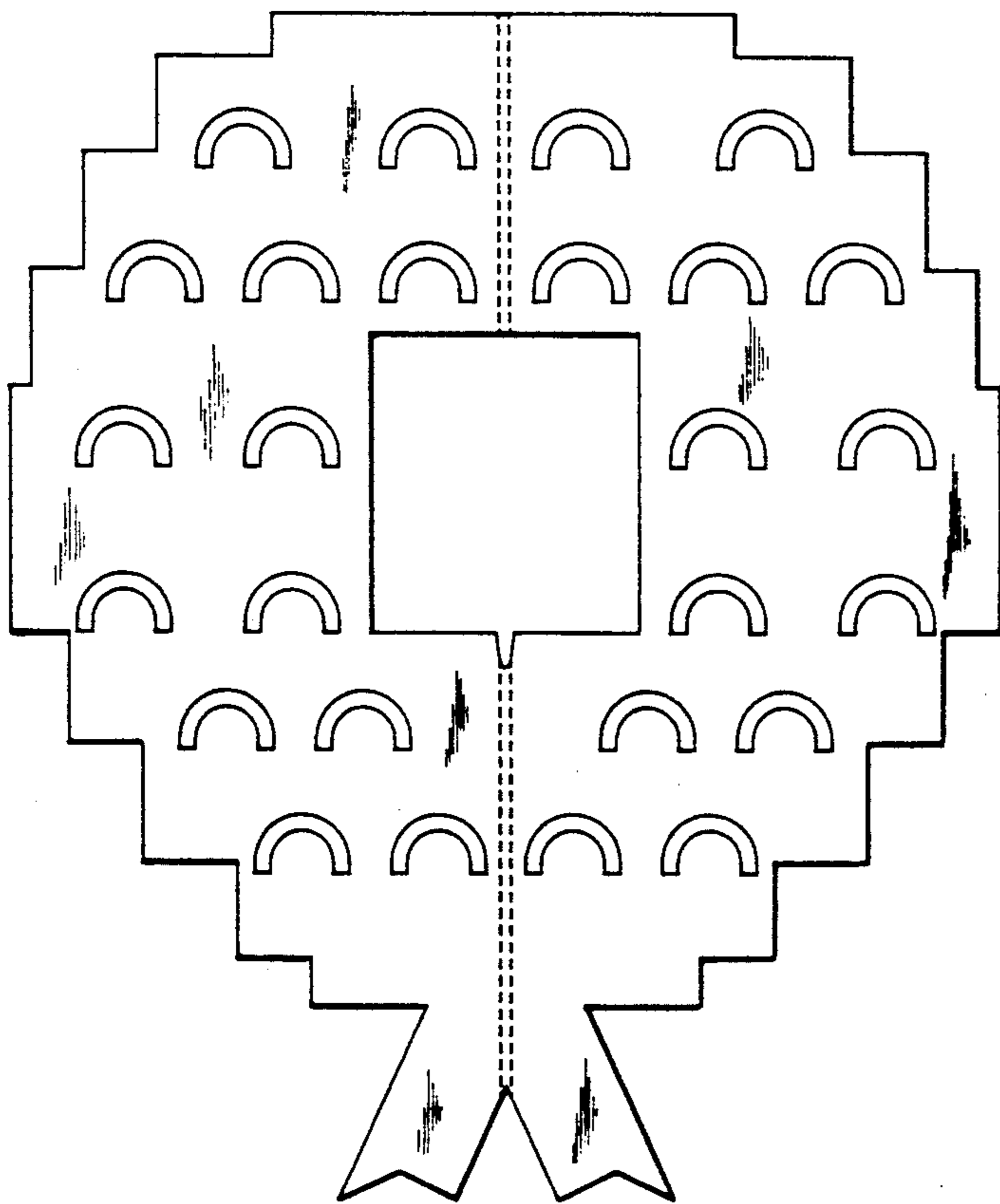


FIG. 3



FIG. 1

FIG. 2

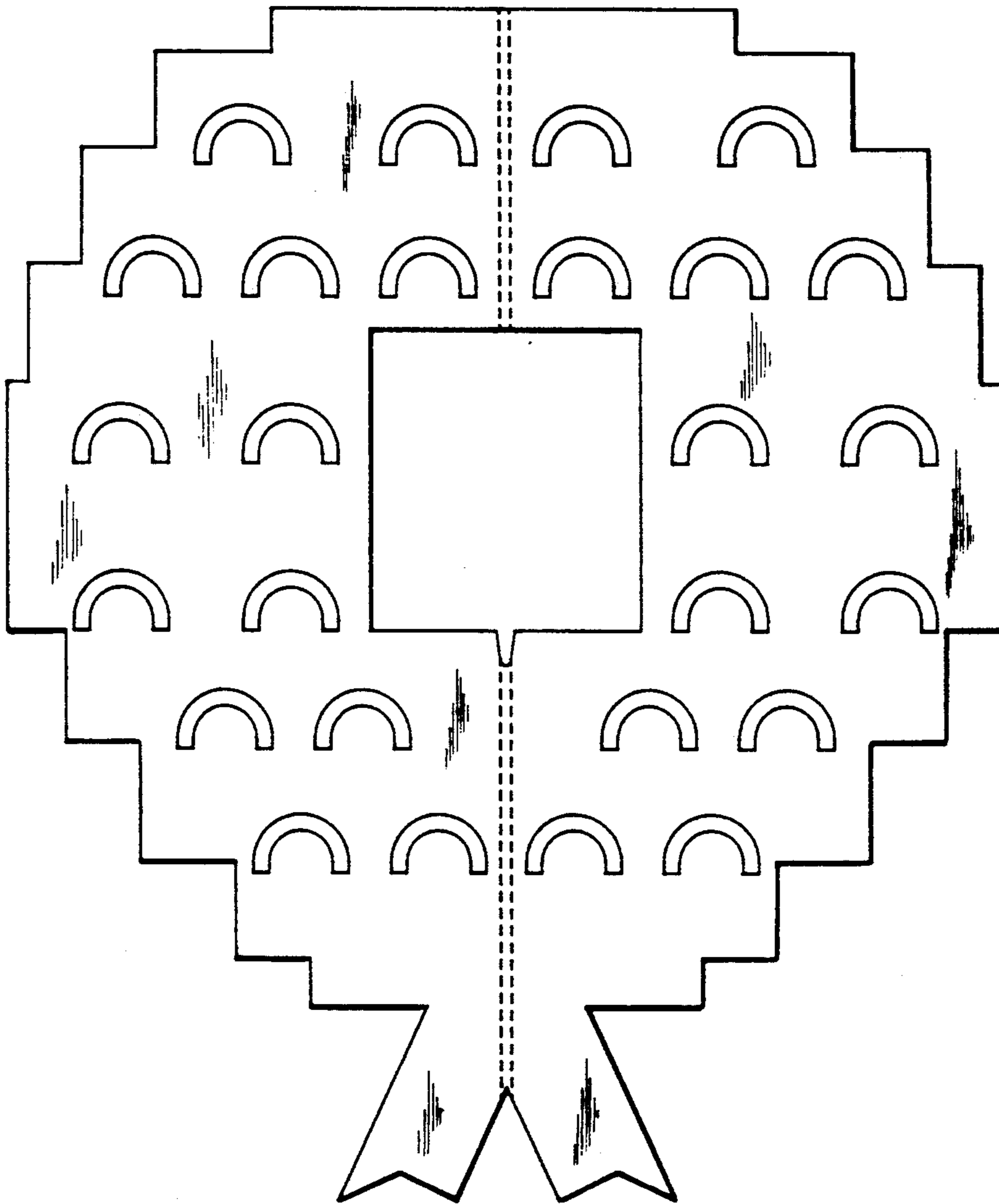


FIG. 4



FIG. 8



FIG. 5

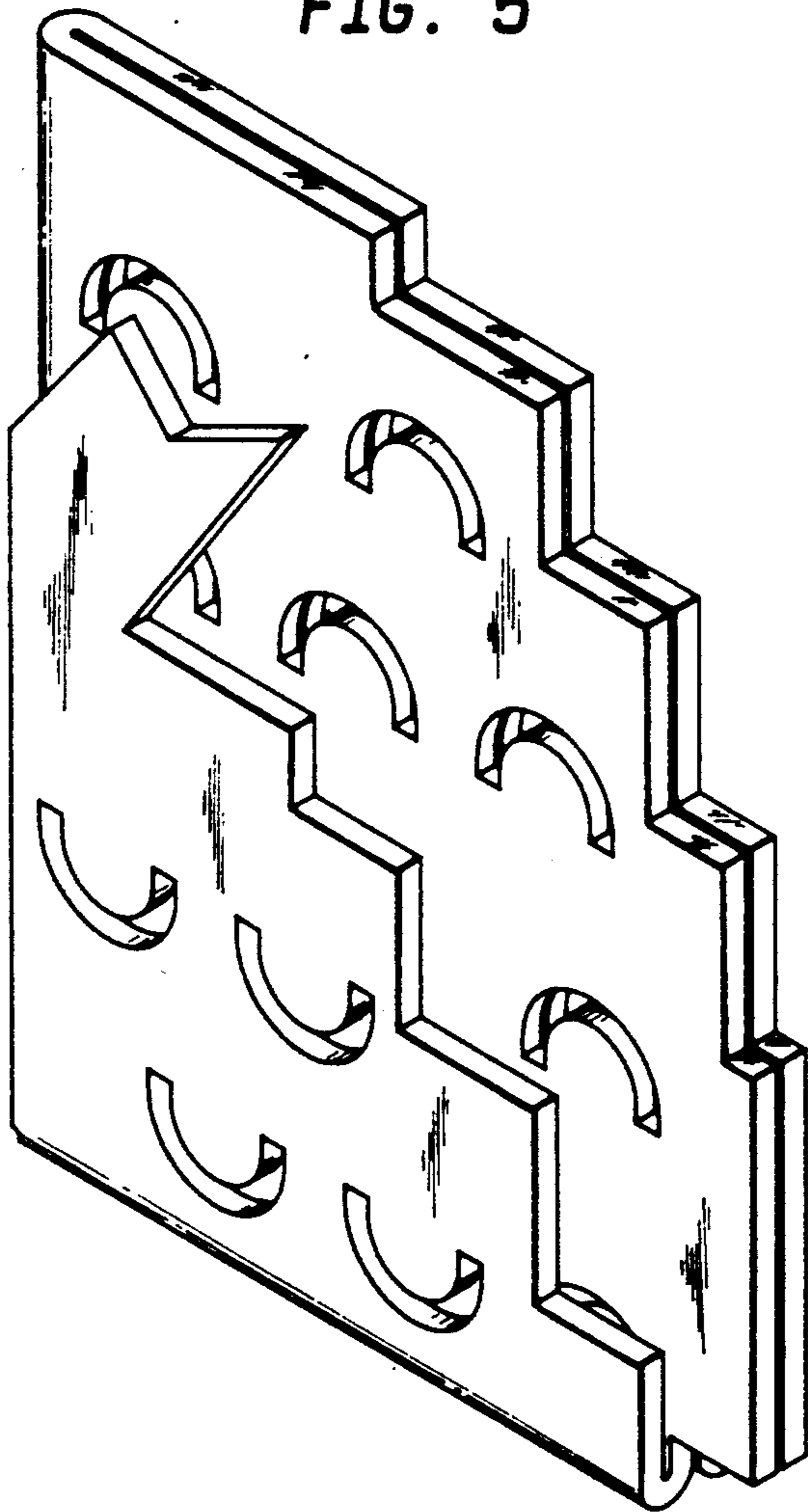


FIG. 7



FIG. 6



FIG. 9

