



US00D343135S

# United States Patent [19]

Witzky et al.

[11] Patent Number: **Des. 343,135**

[45] Date of Patent: **\*\* Jan. 11, 1994**

[54] **ANTI-THEFT TAG FOR CLOTHING ARTICLES**

[75] Inventors: **Hans P. Witzky, Pompano; Elbert W. Dooley, Jr., Lake Worth, both of Fla.**

[73] Assignee: **Sensormatic Electronics Corporation, Deerfield Beach, Fla.**

[\*\*] Term: **14 Years**

[21] Appl. No.: **4,821**

[22] Filed: **Feb. 16, 1993**

[52] U.S. Cl. .... **D10/106**

[58] Field of Search ..... **116/75, 77; 340/546, 340/547, 565, 566, 567, 568, 571, 572, 573; D10/104, 106, 121**

[56] **References Cited**

**U.S. PATENT DOCUMENTS**

4,812,811 3/1989 Asbrink et al. .... 340/571

5,079,540	1/1992	Narlow .....	340/572
5,109,217	4/1992	Siikarla et al. ....	340/572
5,169,188	12/1992	Kupperman et al. ....	340/572
5,208,580	5/1993	Crossfield .....	340/571

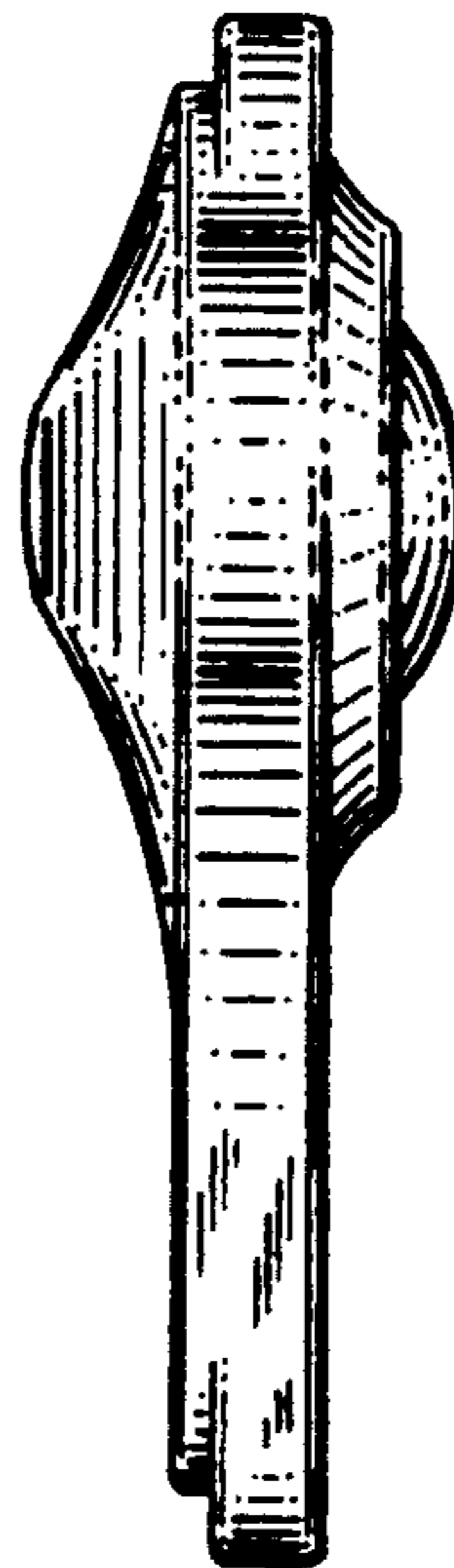

*Primary Examiner*—Wallace R. Burke  
*Assistant Examiner*—Marcus Jackson  
*Attorney, Agent, or Firm*—Robin, Blecker, Daley & Driscoll


[57] **CLAIM**

The ornamental design for a anti-theft tag for clothing articles, as shown and described.


**DESCRIPTION**

FIG. 1 is a top plan view of a anti-theft tag for clothing articles showing our new design;  
FIG. 2 is bottom plan view thereof;  
FIG. 3 is a left side elevational view thereof;  
FIG. 4 is a right side elevational view thereof;  
FIG. 5 is a front elevational view thereof; and,  
FIG. 6 is a rear elevational view thereof.

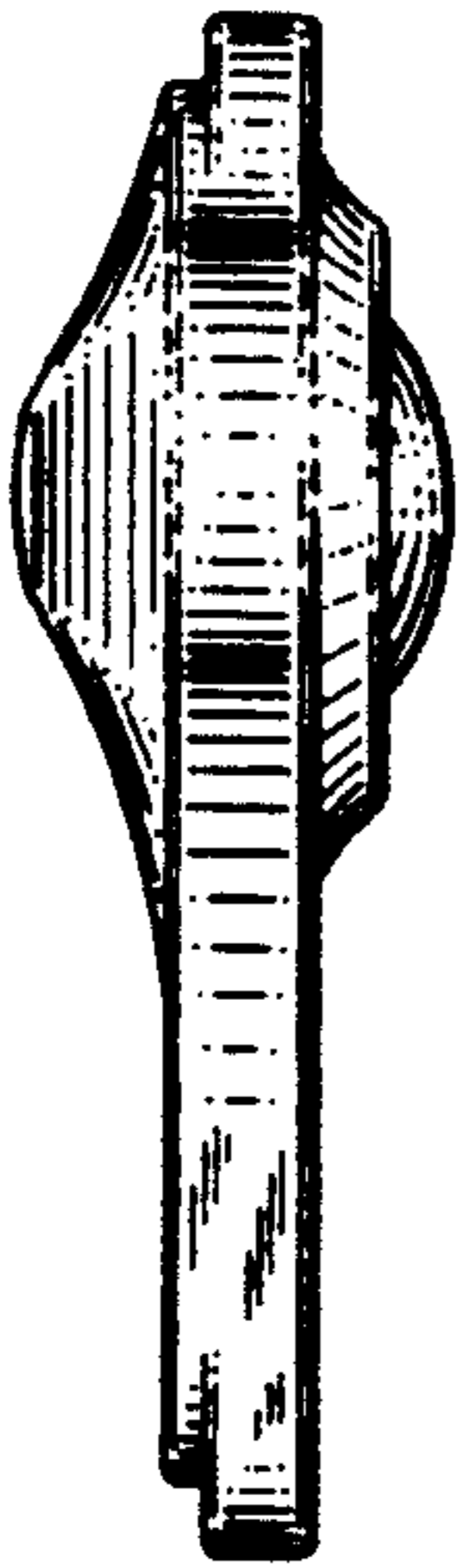




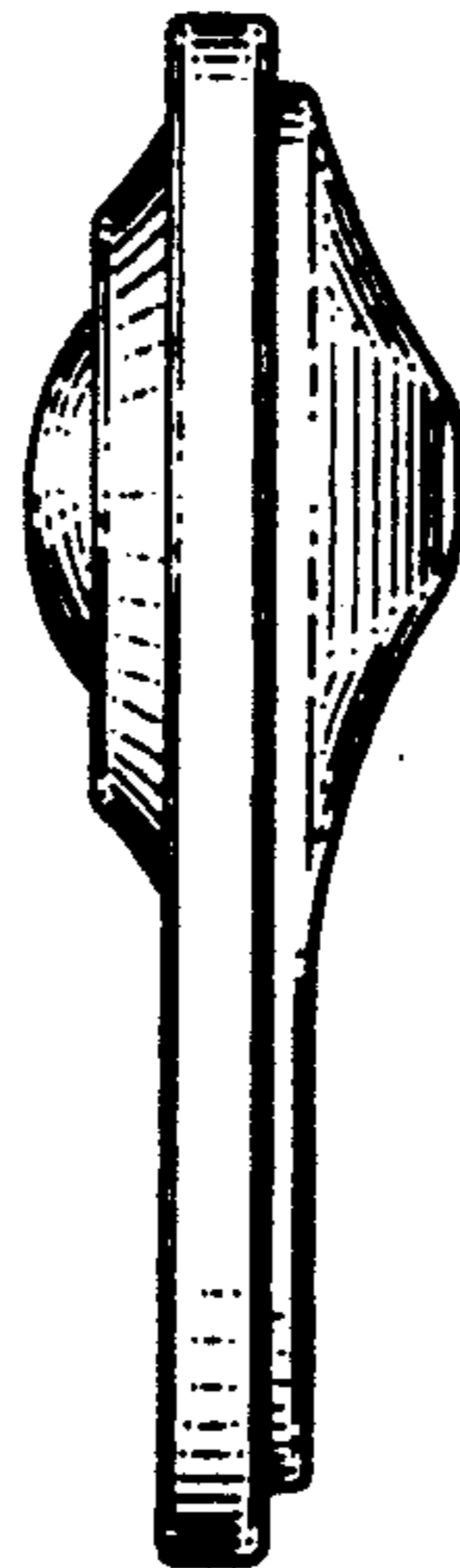
*FIG. 1*



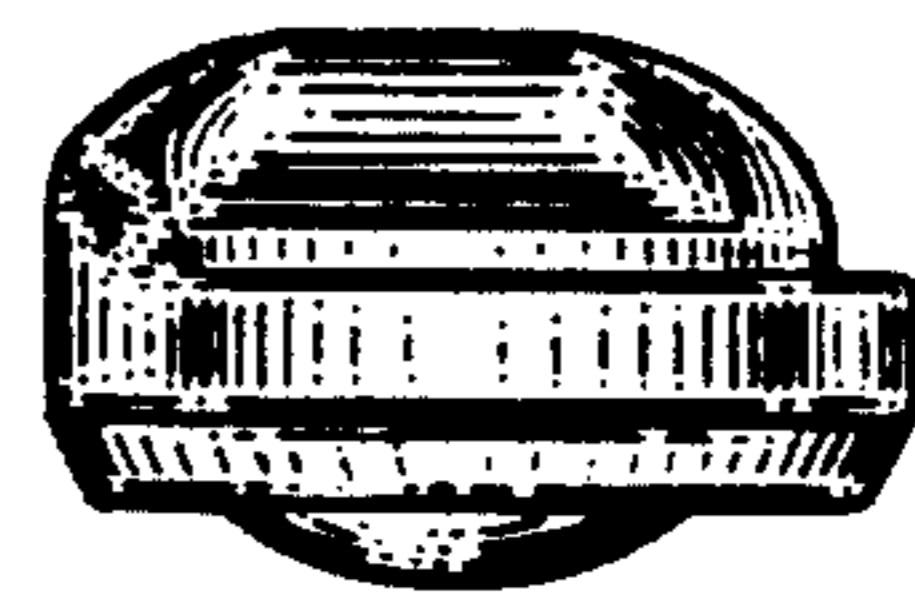
*FIG. 2*



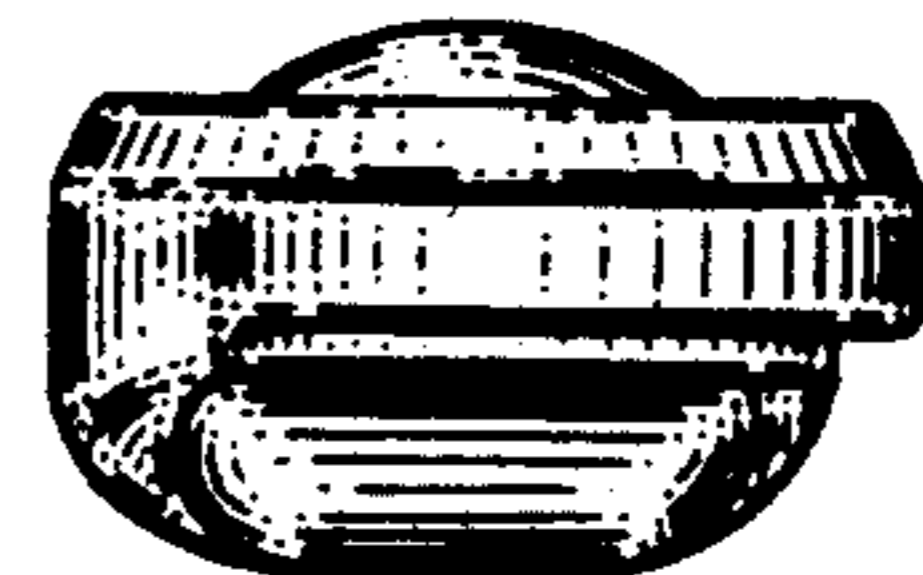
*FIG. 3*



*FIG. 4*



*FIG. 5*



*FIG. 6*