



US00D342858S

# United States Patent [19]

[11] Patent Number: **Des. 342,858**

Carty

[45] Date of Patent: **\*\* Jan. 4, 1994**

[54] **POCKET UNIT FOR ATTACHMENT TO A BEACH CHAIR**

*Attorney, Agent, or Firm*—Hugh E. Smith

[76] Inventor: **Joan Carty, 14 Beech Pl., Woodbury, N.J. 08096**

[57] **CLAIM**

The ornamental design for a pocket unit for attachment to a beach chair, as shown and described.

[\*\*] Term: **14 Years**

**DESCRIPTION**

[21] Appl. No.: **894,227**

FIG. 1 is a front elevational view of the pocket unit for attachment to a beach chair showing my new design; FIG. 2 is a rear elevational view thereof; FIG. 3 is a left side elevational view thereof; FIG. 4 is a right side elevational view thereof; FIG. 5 is a top plan view thereof; FIG. 6 is a bottom plan view thereof; and, FIG. 7 is an enlarged front elevational view showing a use thereof.

[22] Filed: **Jun. 8, 1992**

[52] U.S. Cl. .... **D6/606**

[58] Field of Search ..... **D6/595-598;**  
**297/191, 397; D5/4, 27, 13, 14, 5; 5/482;**  
**D3/40**

[56] **References Cited**

**U.S. PATENT DOCUMENTS**

D. 329,836 9/1992 Meyers ..... **D3/40**  
3,700,278 10/1972 Gulba ..... **297/191**

*Primary Examiner*—Wallace R. Burke

*Assistant Examiner*—Lisa Lichtenstein

The broken line showing of a beach chair, in FIG. 7, is for illustrative purposes only and forms no part of the claimed design. The criss-cross shading in FIGS. 1-7, represents fabric, and is understood to extend throughout the pocket unit.

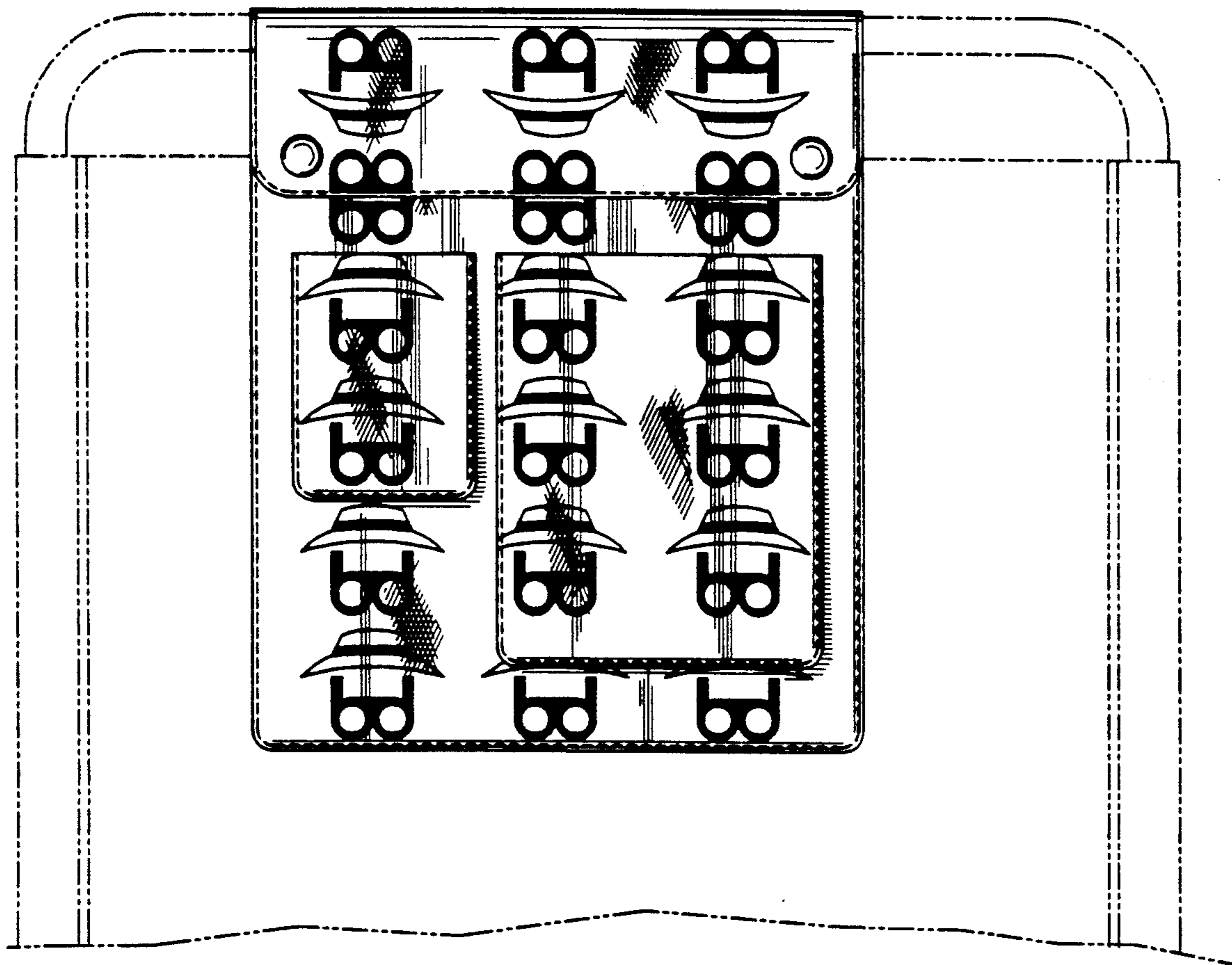


FIG. 1

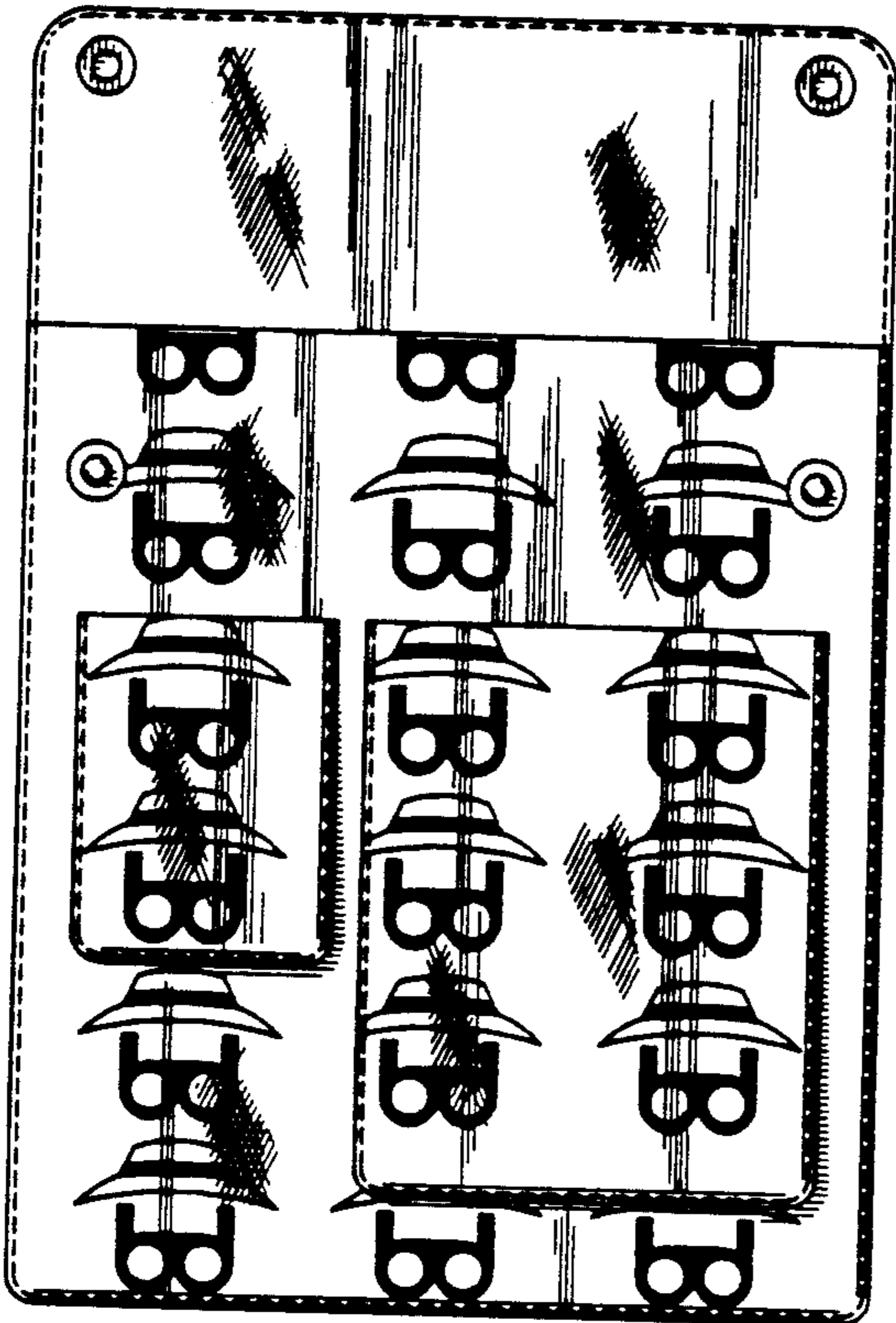


FIG. 2





FIG. 3



FIG. 4



*FIG. 5*



*FIG. 6*




FIG. 7

