



US00D333256S

United States Patent [19]

[11] Patent Number: **Des. 333,256**

Newcomer et al.

[45] Date of Patent: **** Feb. 16, 1993**

[54] **CLIP FOR SECURING ELECTRICAL WIRING**

[76] Inventors: **Charles H. Newcomer; Alan K. Galedrige; Richard N. Saylor**, all of P.O. Box 134, Grants Pass, Oreg. 97526

[**] Term: **14 Years**

[21] Appl. No.: **739,394**

[22] Filed: **Aug. 1, 1991**

[52] U.S. Cl. **D8/356**

[58] Field of Search **D8/356, 380, 373; 248/68 R, 74 A, 71, 74.3, 73, 74.2, 68.1, 71; 24/127, 129 R, 129 A, 335**

[56] **References Cited**

U.S. PATENT DOCUMENTS

- D. 261,960 11/1981 Mathews D8/356
- D. 269,851 7/1983 Kimura D8/356
- D. 272,042 1/1984 Muench D8/356
- D. 317,112 5/1991 Newwirth et al. D8/356
- 2,332,855 10/1943 Jones .
- 3,226,468 12/1965 Patton et al. .
- 3,536,281 10/1970 Meehan et al. .
- 3,537,698 11/1970 Callanan .
- 3,588,019 6/1971 Cozeck .
- 3,720,395 3/1973 Schuplin .
- 4,062,470 12/1977 Boteler .
- 4,114,241 9/1978 Bisping .

- 4,140,293 2/1979 Hansen .
- 4,163,501 8/1979 Lass .
- 4,447,030 5/1984 Nattel .
- 4,671,537 6/1987 Yoshitsugu .
- 4,747,506 5/1988 Stuchlik, III .
- 4,864,697 9/1989 Sparks et al. .
- 4,903,929 2/1990 Hoffman .
- 4,971,280 11/1990 Rinderer .
- 5,067,677 11/1991 Miceli .
- 5,090,645 2/1992 Zuercher .

FOREIGN PATENT DOCUMENTS

- 2439350 5/1980 France .

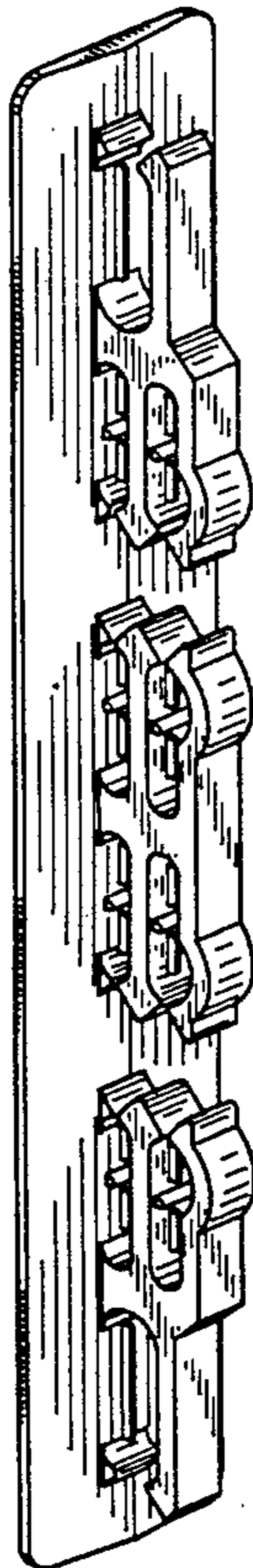
Primary Examiner—Wallace R. Burke
Assistant Examiner—H. Baynham
Attorney, Agent, or Firm—Jerry T. Kearns

[57] **CLAIM**

The ornamental design for a clip for securing electrical wiring, as shown and described.

DESCRIPTION

FIG. 1 is a front elevational view of a clip for securing electrical wiring showing our new design; FIG. 2 is a rear elevational view thereof; FIG. 3 is a left side elevational view thereof; FIG. 4 is a right side elevational view thereof; FIG. 5 is a top plan view thereof; FIG. 6 is a bottom plan view thereof; FIG. 7 is a top front perspective view thereof; and, FIG. 8 is a top rear perspective view thereof.



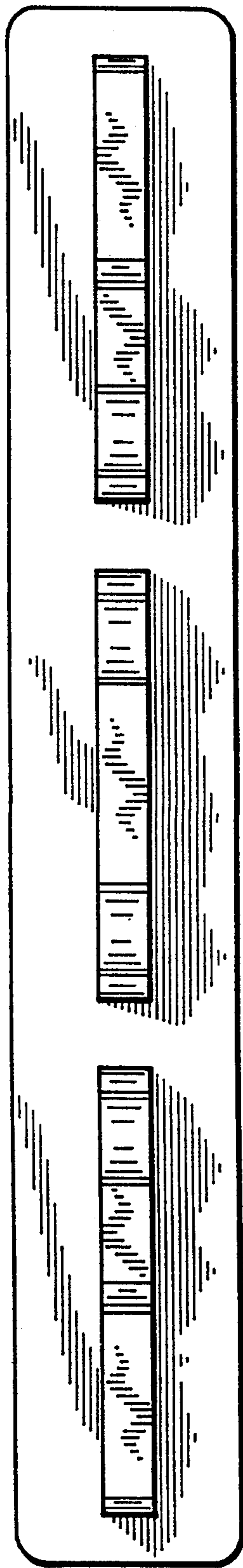


Fig. 1

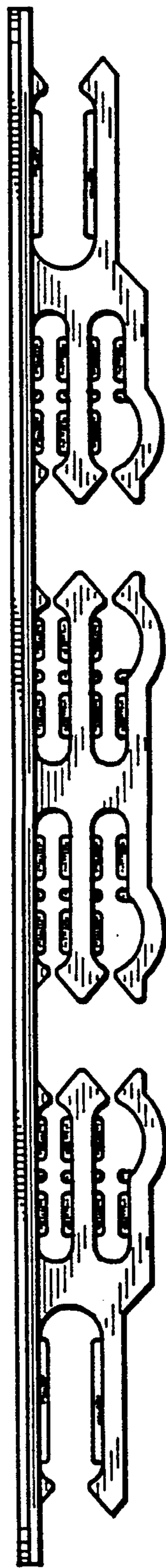


Fig. 3



Fig. 5




Fig. 2

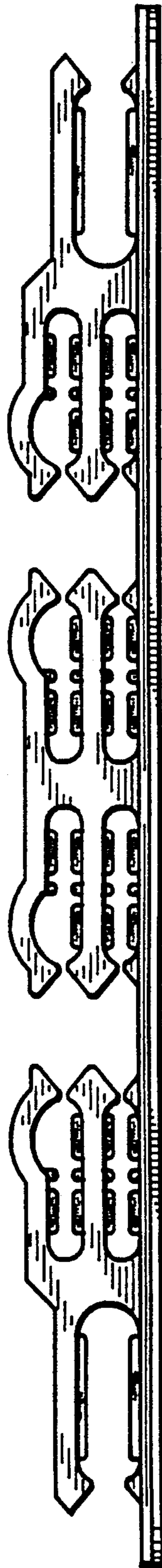


Fig. 4

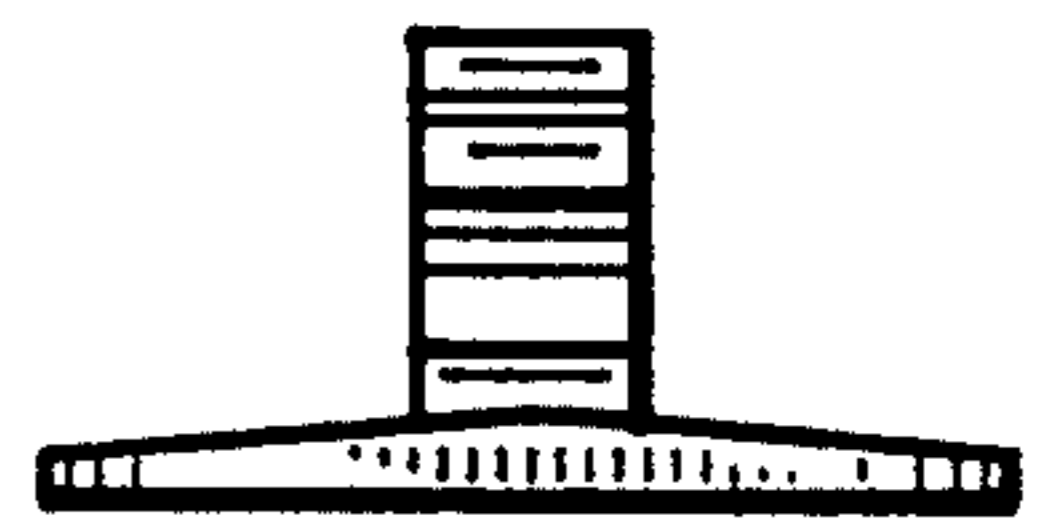


Fig. 6




Fig. 7

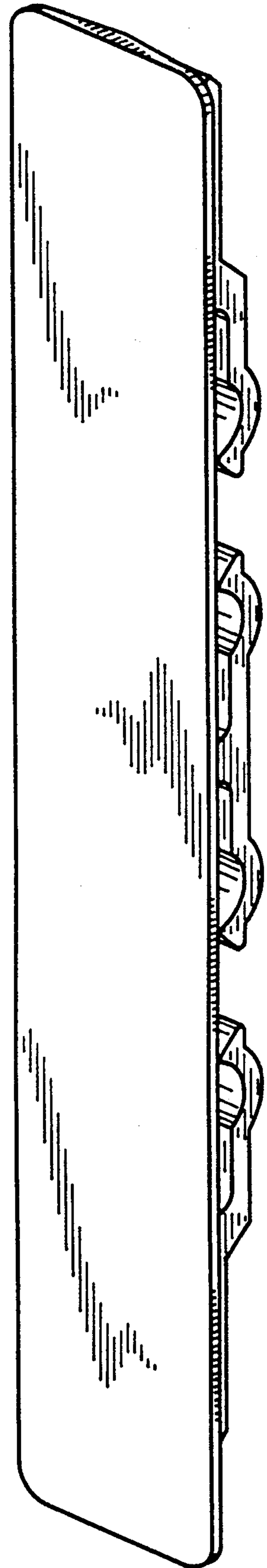


Fig. 8