



US00D332624S

United States Patent [19]
Hollowood

[11] **Patent Number: Des. 332,624**

[45] **Date of Patent: ** Jan. 19, 1993**

[54] **REFILLABLE DISPENSER FOR FLUIDS**

[76] **Inventor: JoAnn Hollowood, 4612 Ringgold
La., Plano, Tex. 75093**

[**] **Term: 14 Years**

[21] **Appl. No.: 555,149**

[22] **Filed: Jul. 20, 1990**

[52] **U.S. Cl. D19/43; D19/51;
D19/57**

[58] **Field of Search D19/35, 36, 41-51,
D19/54-58, 81-85; 401/56, 57, 198, 199, 196**

[56] **References Cited**

U.S. PATENT DOCUMENTS

176,044	4/1876	Parks .	
D. 260,656	9/1981	Funahashi	D19/57 X
D. 287,141	12/1986	Regnault	D19/51 X
D. 301,252	5/1989	Ohashi et al.	D19/51 X
1,072,322	9/1913	Foster et al. .	
1,184,662	5/1916	Semple .	
1,242,080	10/1917	Tilly	401/56
1,520,164	12/1924	Williams .	
1,584,326	5/1926	Sasaki	401/57
1,907,376	5/1933	Weck .	
2,624,312	1/1953	Harris	401/56

3,300,808	1/1967	Karl	15/604
3,708,235	1/1973	Kolomeir	401/57
4,610,806	9/1986	Rosen	401/198 X
4,833,751	5/1989	Iwase et al.	15/190
4,854,760	8/1989	Pike et al.	401/134

Primary Examiner—Nelson C. Holtje
Assistant Examiner—Martha Thompson
Attorney, Agent, or Firm—Timmons & Kelly

[57] **CLAIM**

The ornamental design for a refillable dispenser for fluids, as shown and described.

DESCRIPTION

FIG. 1 is a front elevational view of a refillable dispenser for fluids in a partially exploded condition showing my new design, the rear view being a mirror image thereof;
FIG. 2 is a side elevational view in an exploded condition, the opposite side being a mirror image thereof;
FIG. 3 is a top plan view;
FIG. 4 is a bottom plan view; and,
FIG. 5 is a top, front perspective view in an assembled condition.
FIG. 2 has been drawn to a reduced scale with respect to FIGS. 1 and 5 and FIGS. 3 and 4 have been drawn to an enlarged scale with respect to FIGS. 1 and 5.

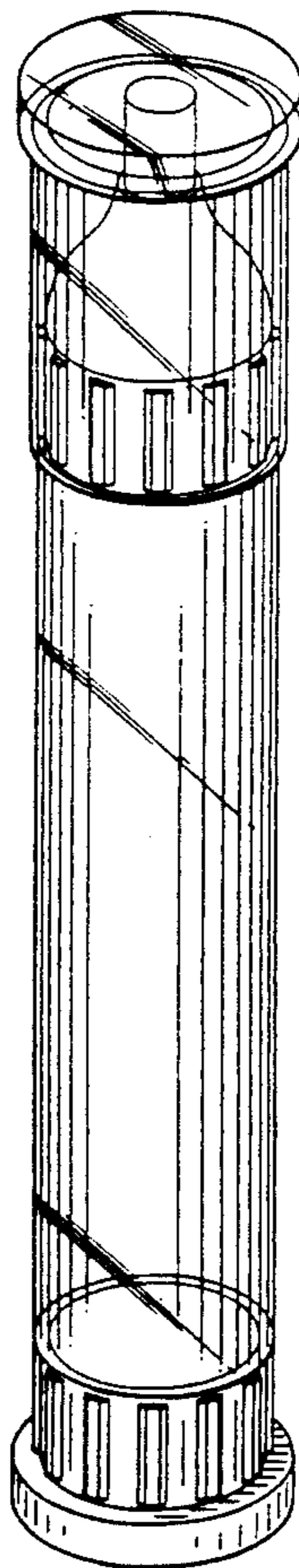


Fig. 1

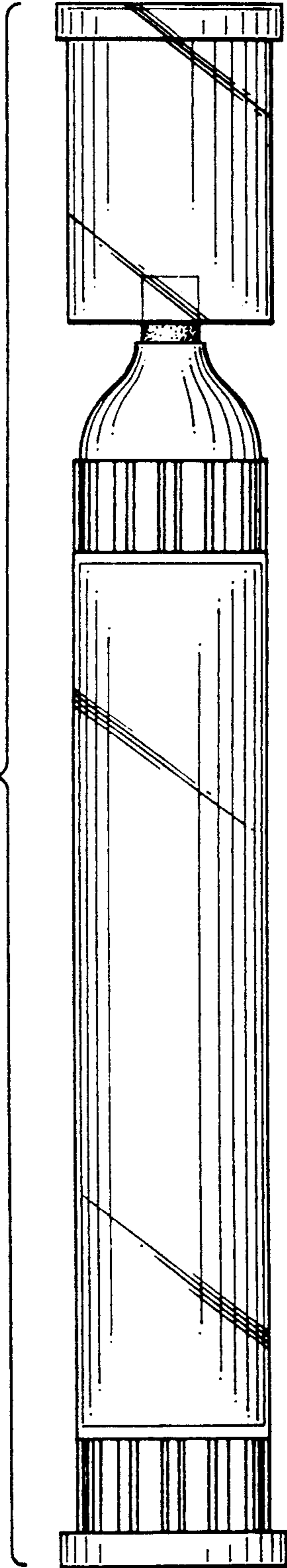
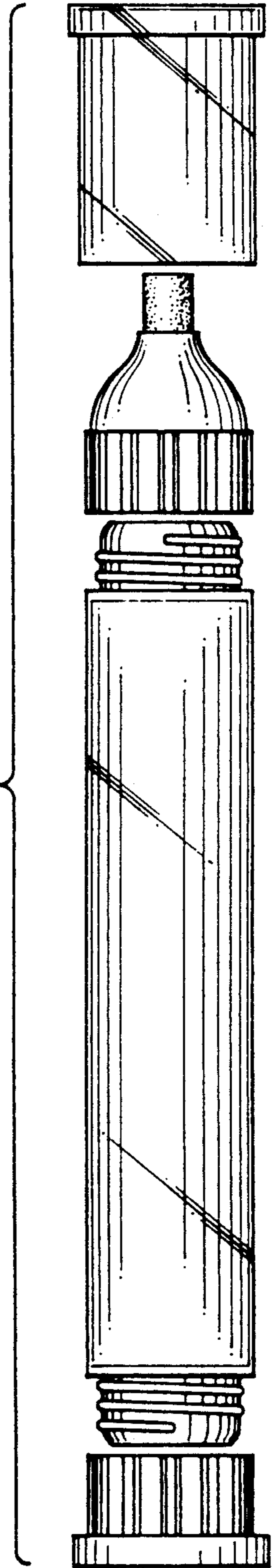


Fig. 2



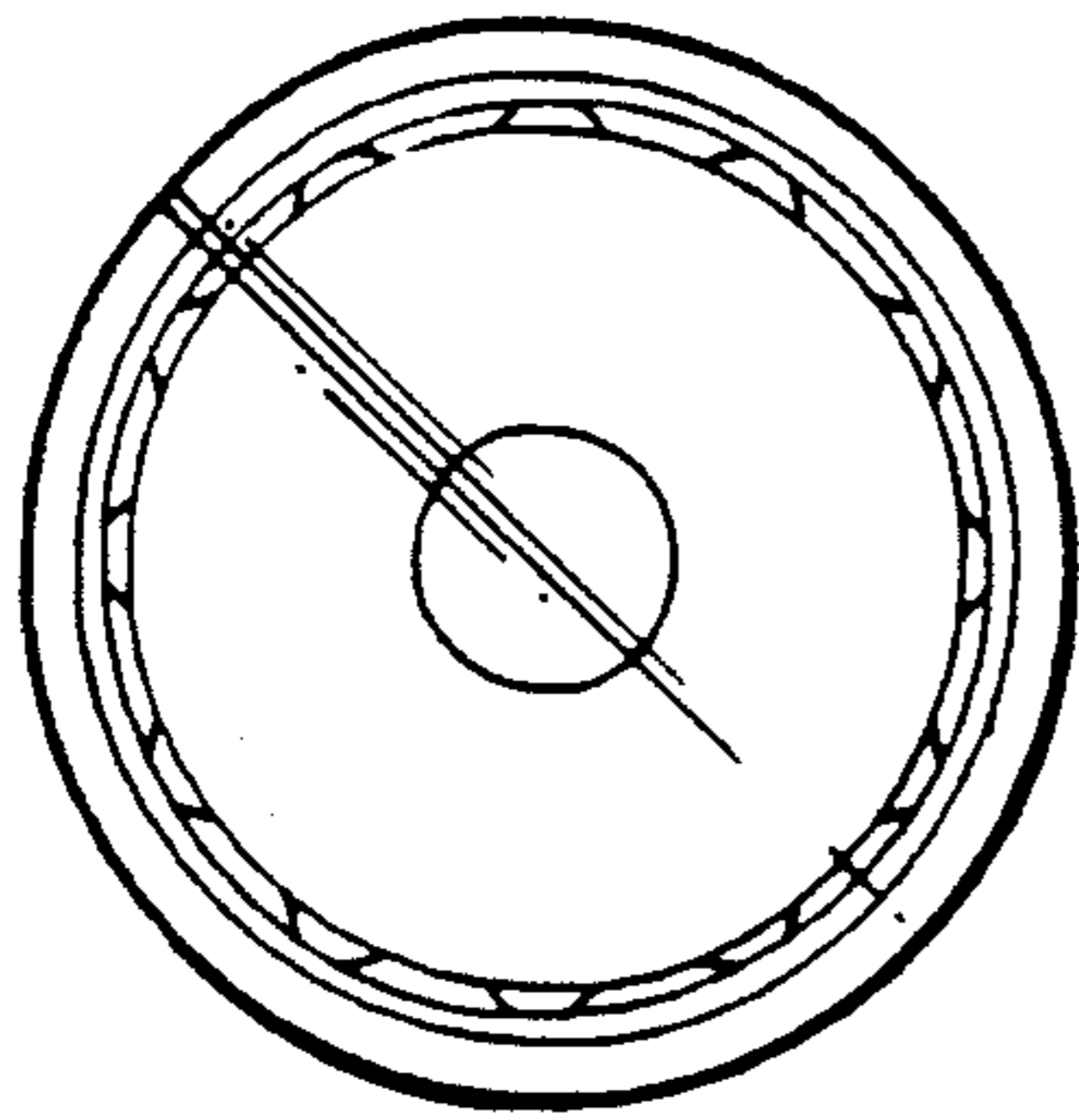


Fig. 3

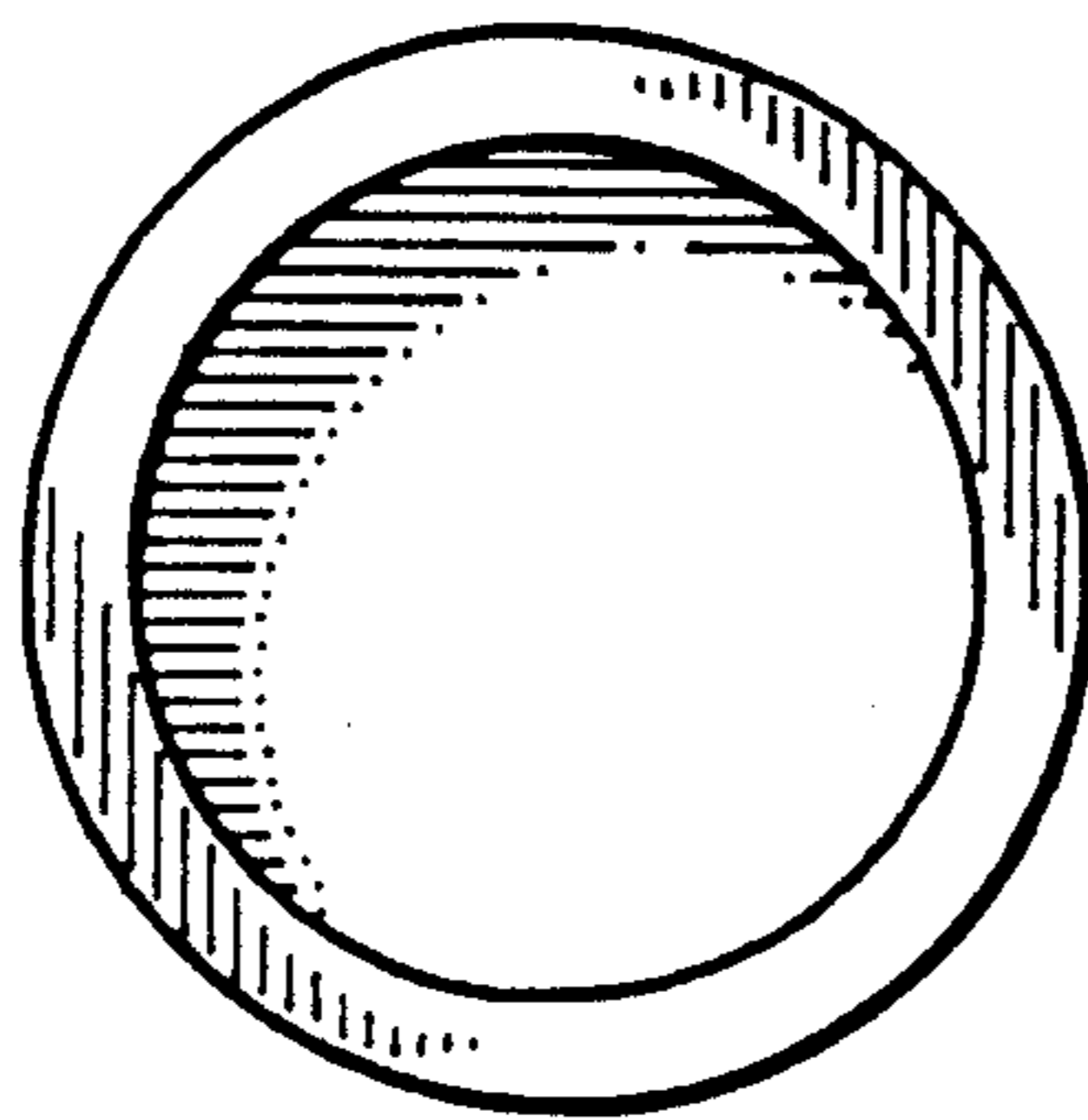


Fig. 4

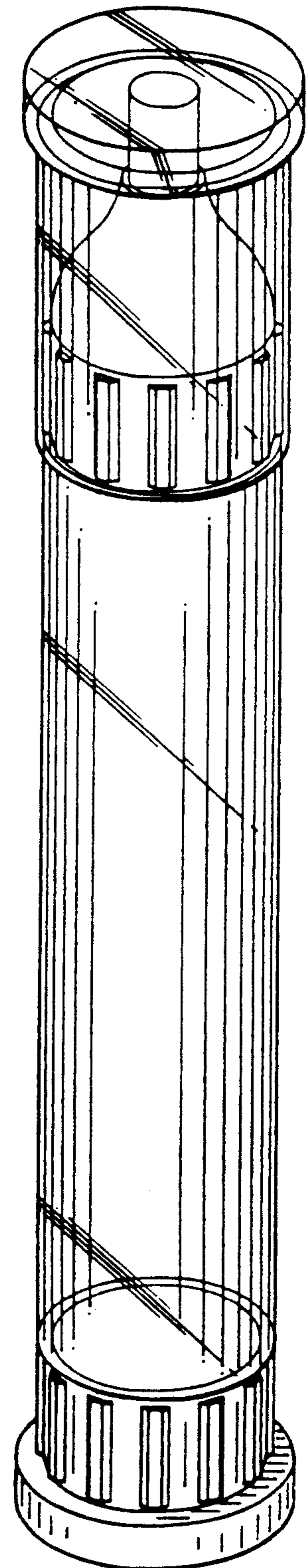


Fig. 5