



US00D330902S

United States Patent [19]

[11] Patent Number: **Des. 330,902**

Sidén

[45] Date of Patent: **** Nov. 10, 1992**

[54] SPRING CLAMP TOOL HOLDER

[75] Inventor: **Jan Sidén, Skellefteå, Sweden**

[73] Assignee: **Inovac AB, Skelleftea, Sweden**

[**] Term: **14 Years**

[21] Appl. No.: **438,228**

[22] Filed: **Nov. 20, 1989**

[30] Foreign Application Priority Data

May 24, 1989 [SE] Sweden 89-1249

[52] U.S. Cl. **D15/190; D15/126; D15/138; D15/141**

[58] Field of Search **D15/126, 199, 140, 141, D15/138; D8/71-74, 394, 395; 24/23 R, 456, 546, 563; 29/28; 51/32, 33 R, 80 R, 98 R, 98 BS, 98.5, 241 R, 241 G, DIG. 15; 248/37.6, 316.1; 408/125, 238-240; 409/165, 903**

[56] References Cited

U.S. PATENT DOCUMENTS

D. 306,553 3/1990 Rumpel D8/395
2,803,050 8/1957 Fernberg D8/395 X
4,634,429 1/1987 Schoettley 24/563 X

FOREIGN PATENT DOCUMENTS

585244 2/1925 France 24/563
8631 8/1900 Norway 24/563
722743 11/1955 United Kingdom 24/563

OTHER PUBLICATIONS

Brammes, Tool Clip No. 2611, ©1941, p. 32 Catalog No. 66.

Primary Examiner—Donald P. Walsh
Assistant Examiner—Antoine D. Davis
Attorney, Agent, or Firm—Cushman, Darby & Cushman

[57] CLAIM

The ornamental design for a spring clamp tool holder, as shown and described.

DESCRIPTION

FIG. 1 is a perspective view of a spring clamp tool holder showing my new design;
FIG. 2 is an elevational view, the opposite side being identical;
FIG. 3 is a side elevational view, the opposite side being identical;
FIG. 4 is a top plan view; and,
FIG. 5 is a bottom plan view thereof.

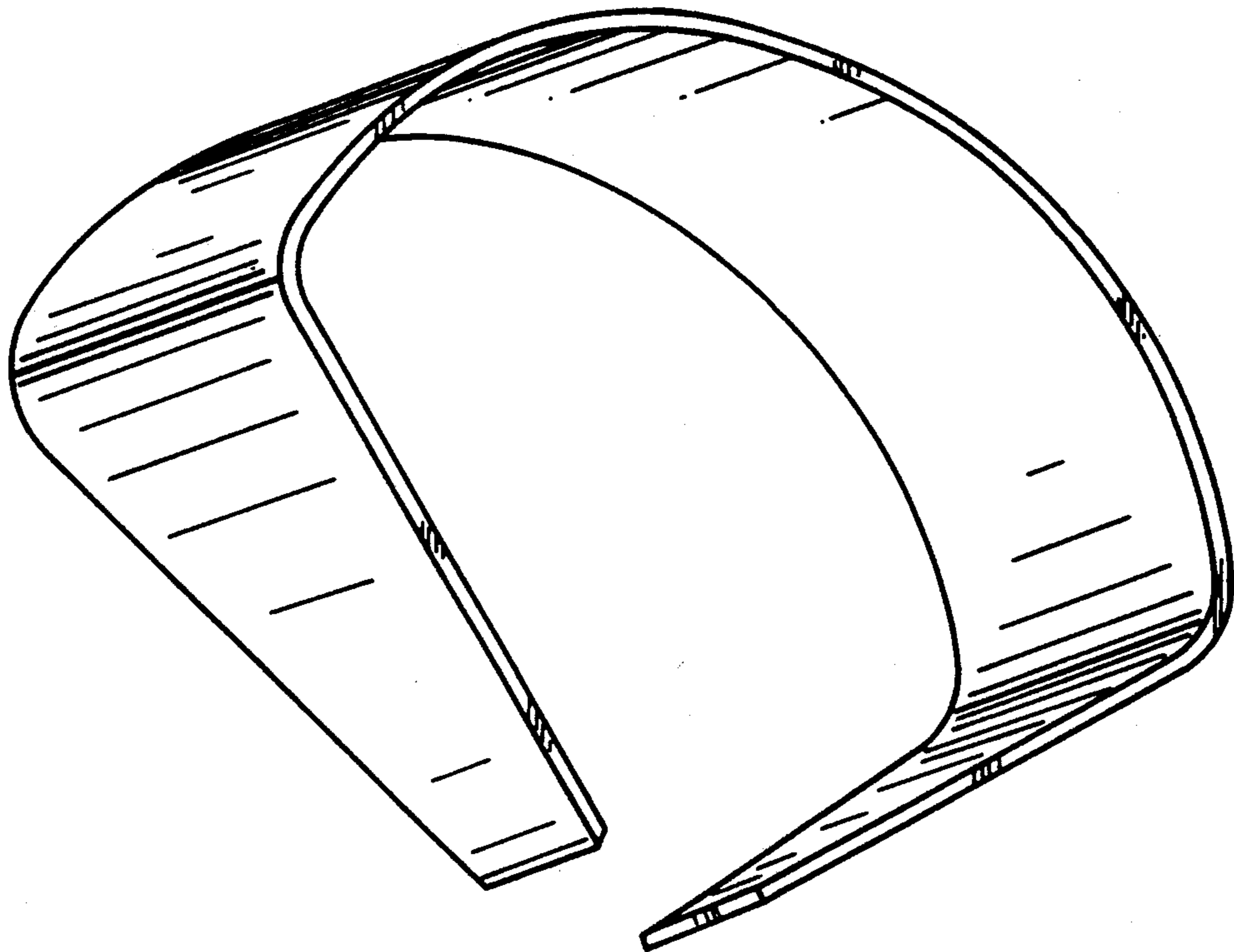


FIG. 1

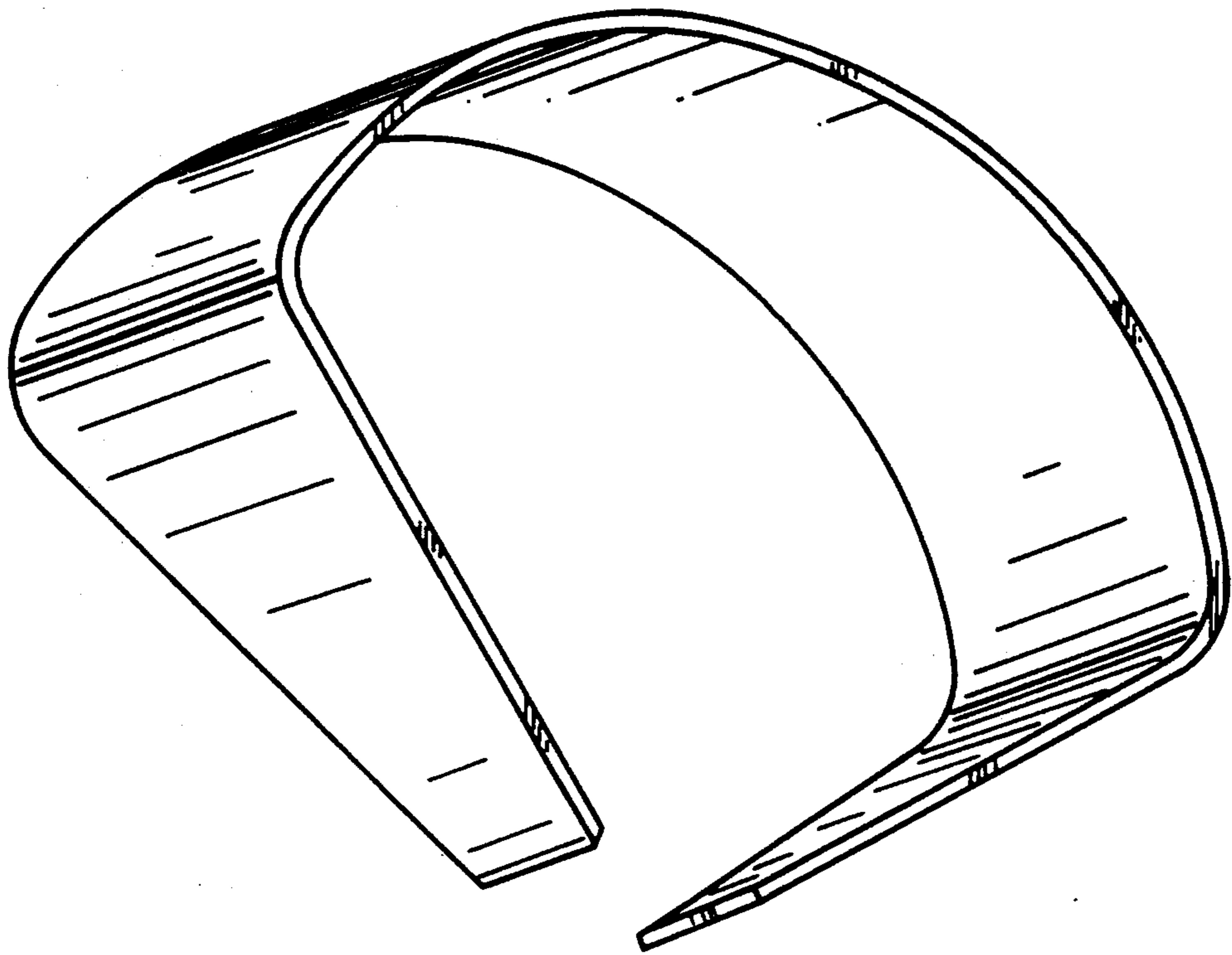
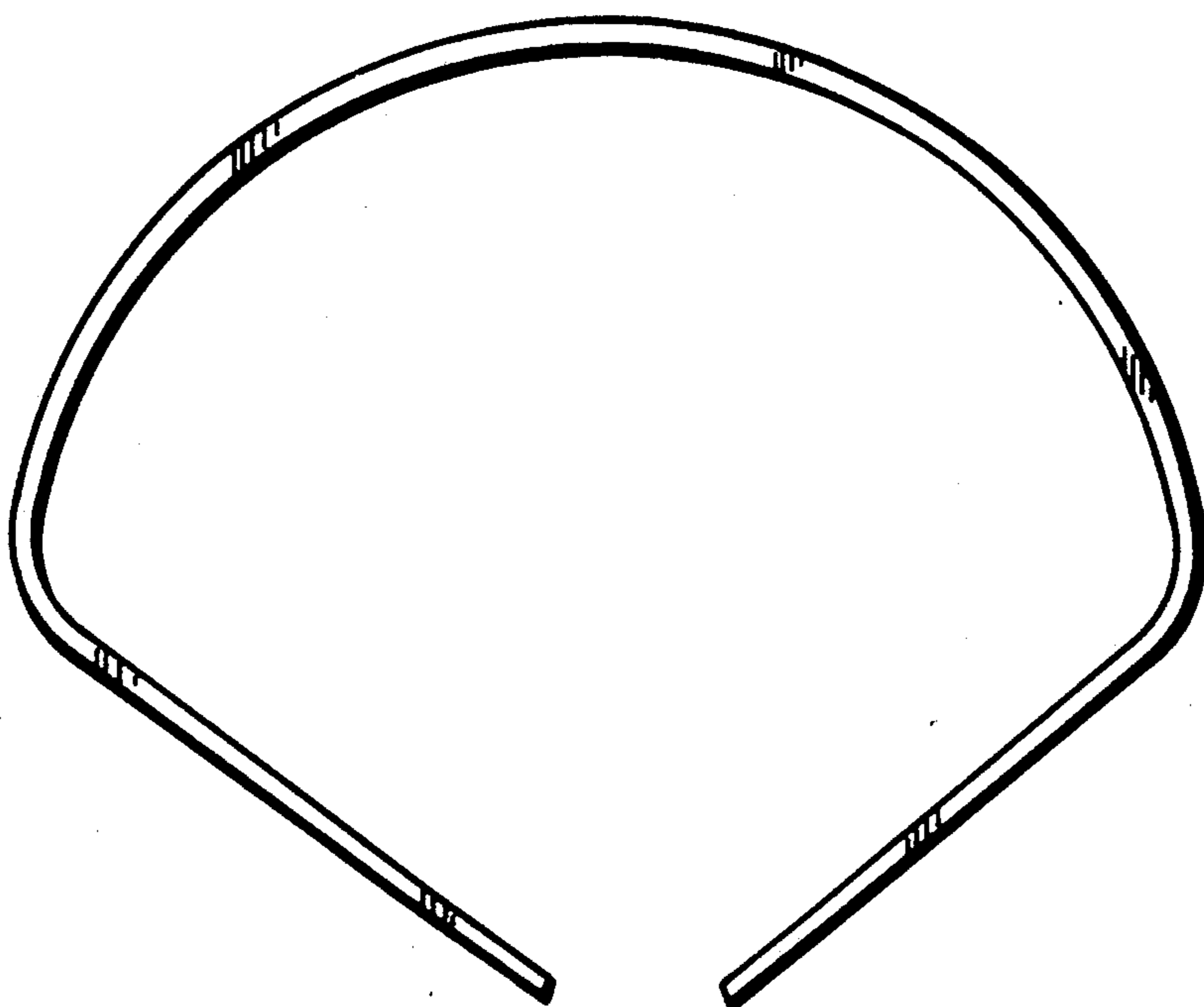


FIG. 2






FIG. 3

FIG. 4




FIG. 5

