



US00D330871S

# United States Patent [19]

Cowan

[11] Patent Number: **Des. 330,871**

[45] Date of Patent: **\*\* Nov. 10, 1992**

[54] **EXPANSION BRACELET**

[75] Inventor: **Murray L. Cowan, Norwood, Mass.**

[73] Assignee: **Textron Inc., Providence, R.I.**

[\*\*] Term: **14 Years**

[21] Appl. No.: **513,179**

[22] Filed: **Apr. 23, 1990**

[52] U.S. Cl. .... **D11/25; D11/3**

[58] Field of Search ..... **D11/1-13, D11/19-25, 93, 94, 15-18; 59/80-88, 90; 63/1.1-6; 224/171, 175, 178; D10/30-32**

[56] **References Cited**

**U.S. PATENT DOCUMENTS**

- D. 194,368 1/1963 Goodman ..... D11/93
- D. 228,013 7/1973 Fontaine ..... D11/93

- D. 305,622 1/1990 Wakamatsu ..... D11/5
- D. 311,152 10/1990 Cowan ..... D11/19

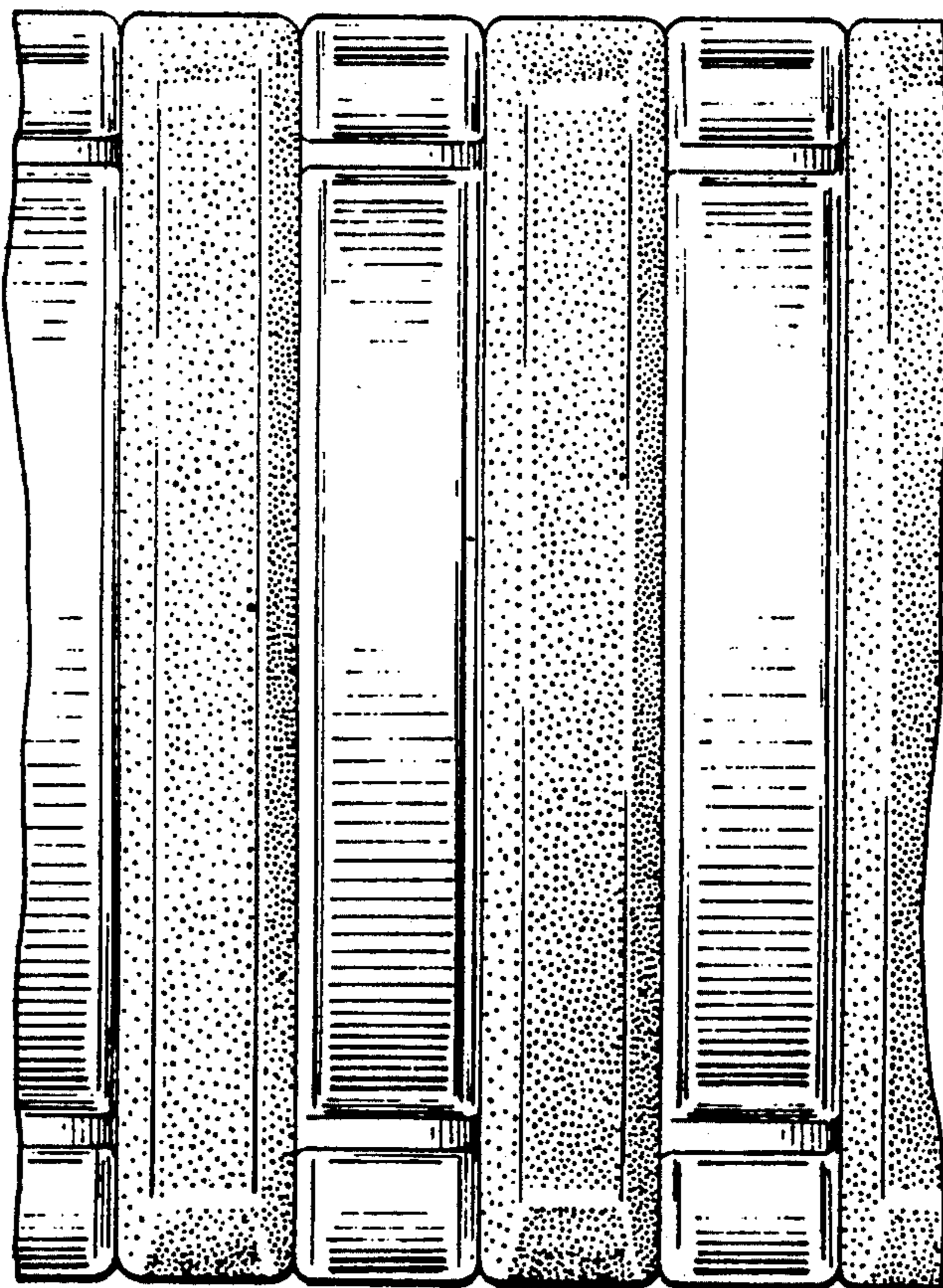
*Primary Examiner*—A. Hugo Word  
*Assistant Examiner*—R. Seifert  
*Attorney, Agent, or Firm*—Samuels, Gauthier & Stevens

[57] **CLAIM**

The ornamental design for an expansion bracelet, as shown and described.

**DESCRIPTION**

FIG. 1 is a top plan view of an expansion bracelet showing my new design;  
FIG. 2 is a bottom plan view thereof with the central portion removed for ease of illustration;  
FIG. 3 is a side elevational view of FIG. 2;  
FIG. 4 is an end elevational view thereof; and,  
FIG. 5 is an enlarged partial top plan view thereof.



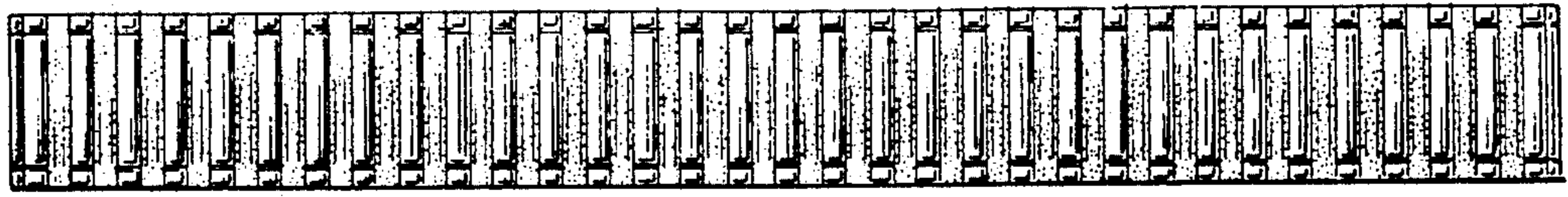


FIG. 1

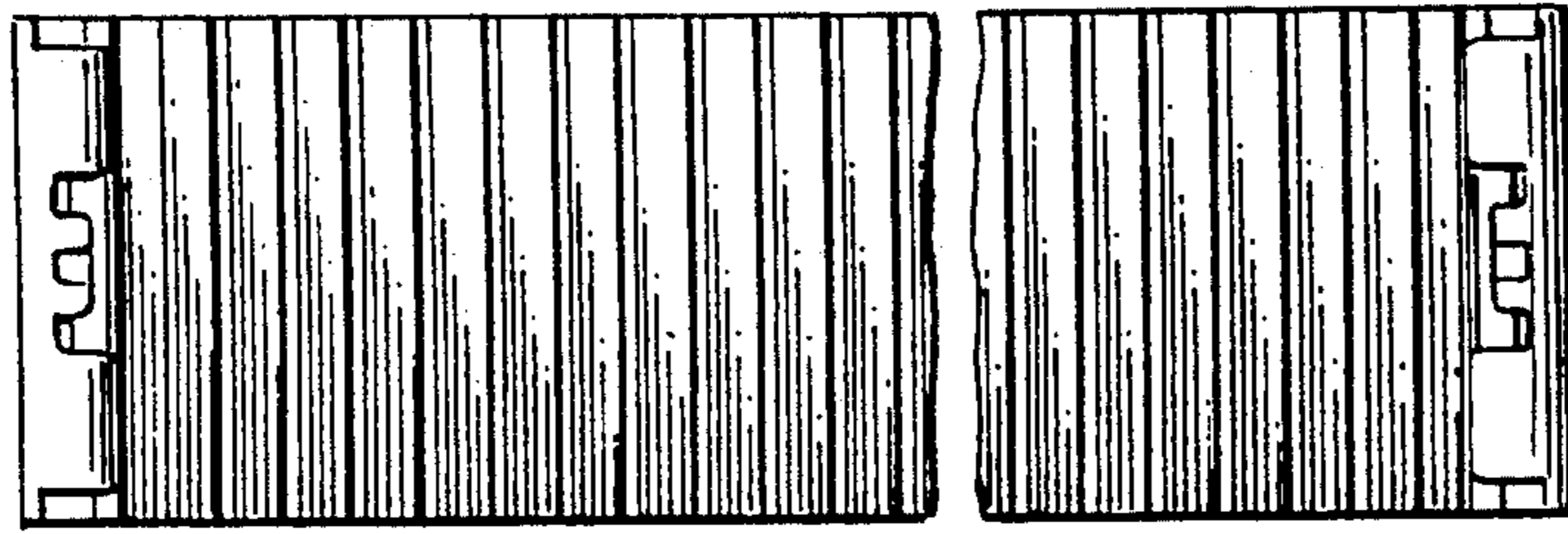


FIG. 2



FIG. 3



FIG. 4

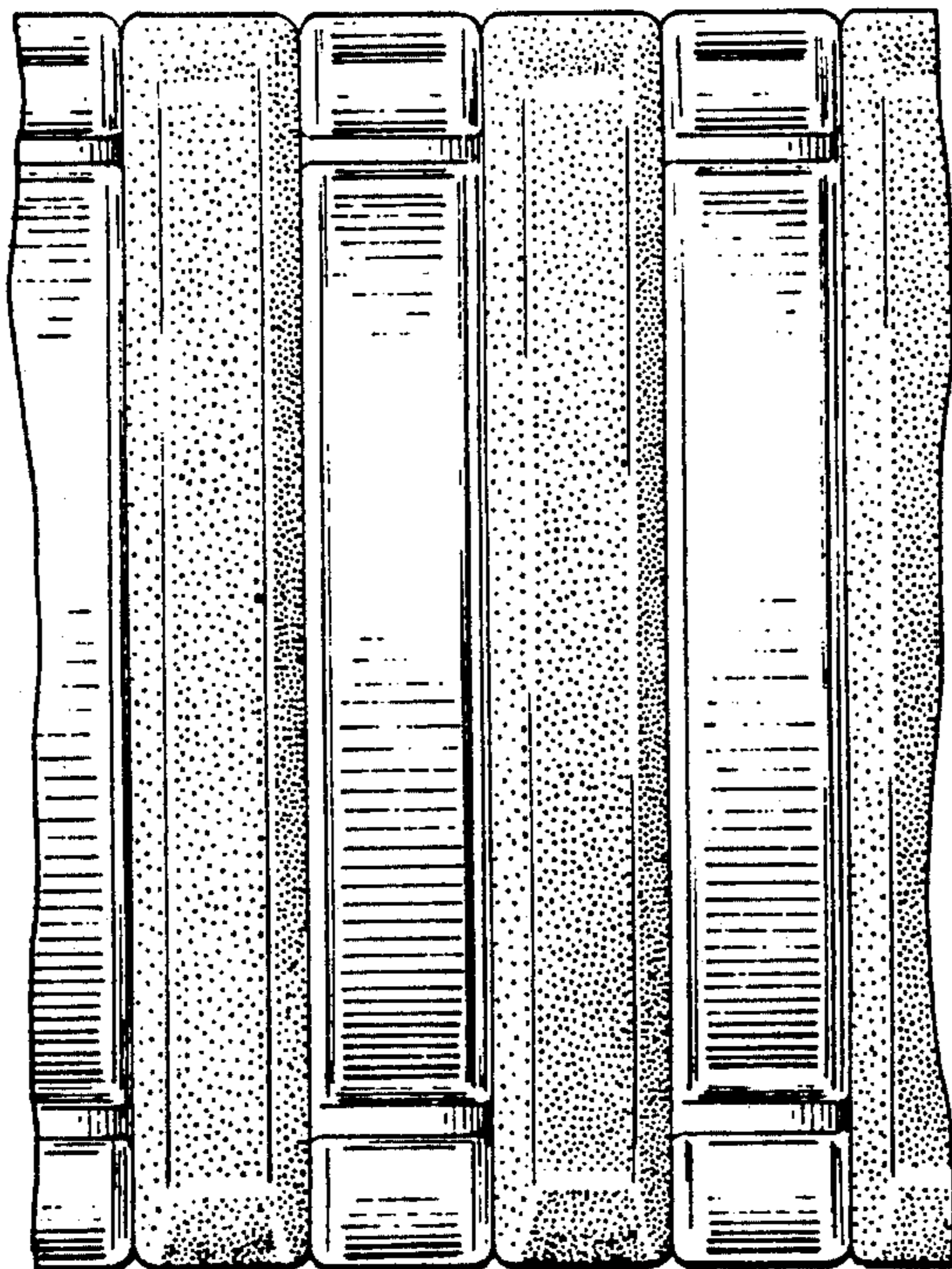


FIG. 5