



US00D325172S

United States Patent [19]

[11] Patent Number: **Des. 325,172**

Nomura

[45] Date of Patent: **** Apr. 7, 1992**

[54] **CLOCK**

4,941,137 7/1990 Kikuchi 368/228 X

[75] Inventor: **Keiko Nomura, Tokyo, Japan**

Primary Examiner—Nelson C. Holtje
Attorney, Agent, or Firm—Bruce L. Adams; Van C. Wilks

[73] Assignee: **Seikosha Co., Ltd., Japan**

[**] Term: **14 Years**

[57] CLAIM

[21] Appl. No.: **446,169**

The ornamental design for a clock, as shown and described.

[22] Filed: **Dec. 5, 1989**

[52] U.S. Cl. **D10/24; D10/8**

[58] Field of Search **D10/1-40, D10/122-132; 368/223, 228, 232, 276-277, 288**


DESCRIPTION

[56] References Cited

U.S. PATENT DOCUMENTS

D. 176,184	11/1955	Hancock	D10/26
D. 215,684	3/1971	Aikawa	D10/26
D. 283,802	5/1986	Semenec	D10/21
D. 312,413	11/1990	Aikawa	D10/26
D. 315,683	3/1991	Odaka	D10/24

FIG. 1 is a front elevational view of a clock showing my new design;
FIG. 2 is a rear elevational view thereof;
FIG. 3 is a top plan view thereof;
FIG. 4 is a bottom plan view thereof;
FIG. 5 is a left side elevational view thereof, the right side being a mirror image;
FIG. 6 is a right front perspective view thereof; and,
FIG. 7 is a right front perspective view thereof with the doors in an open position.






FIG. 1




FIG. 2




FIG. 3



FIG. 4




FIG. 5




FIG. 6




FIG. 7