

[54] **PORTABLE CORDLESS HANDSET TELEPHONE**

[75] **Inventor: Michael Suckley, Southampton, England**

[73] **Assignee: Orbitel Mobile Communications Limited, Berkshire, England**

[**] **Term: 14 Years**

[21] **Appl. No.: 510,566**

[22] **Filed: Apr. 18, 1990**

[30] **Foreign Application Priority Data**

Oct. 19, 1989 [GB] United Kingdom 2001824

[52] **U.S. Cl. D14/138; D14/148; D14/147**

[58] **Field of Search D14/138, 146, 147, 148, D14/142; 379/433, 440**

[56] **References Cited**

U.S. PATENT DOCUMENTS

- D. 277,377 1/1985 Torao et al. D14/138 X
- D. 282,465 2/1986 Hurley et al. D14/138
- D. 292,206 10/1987 Watanabe D14/146
- D. 298,033 10/1988 Hotsumi et al. D14/147 X

- D. 303,259 9/1989 Deighan D14/138
- D. 304,830 11/1989 Sutoh D14/138
- D. 304,939 12/1989 Sutoh D14/138
- D. 305,231 12/1989 Sutoh D14/138
- D. 309,301 7/1990 Soren et al. D14/148 X
- D. 310,366 9/1990 Akaike et al. D14/148 X

FOREIGN PATENT DOCUMENTS

2187062 8/1987 United Kingdom 379/433

Primary Examiner—Horace B. Fay, Jr.

Attorney, Agent, or Firm—Leydig, Voit & Mayer

[57] **CLAIM**

An ornamental design for a portable cordless handset telephone, as shown and described.

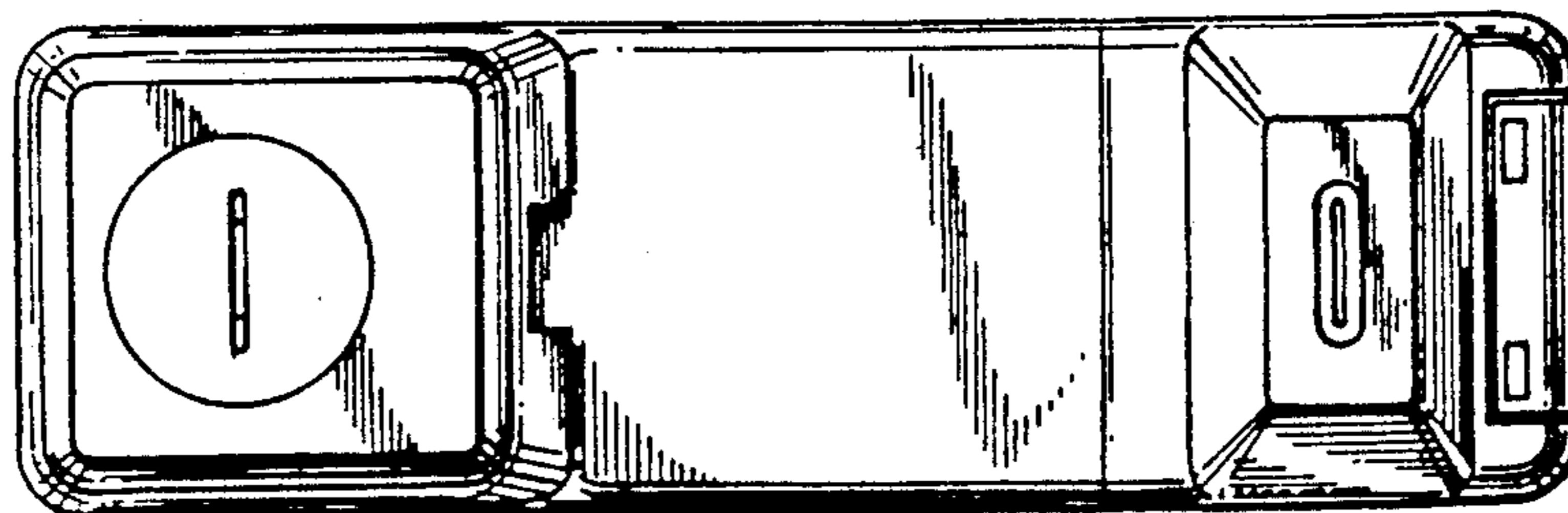

DESCRIPTION

FIG. 1 is a right side and back perspective view of a portable cordless handset telephone showing my new design;

FIGS. 2 and 3 are respectively left and right side elevational views thereof;

FIGS. 4 and 5 are respectively top and bottom plan views thereof; and

FIGS. 6 and 7 are respectively top and bottom plan views thereof.



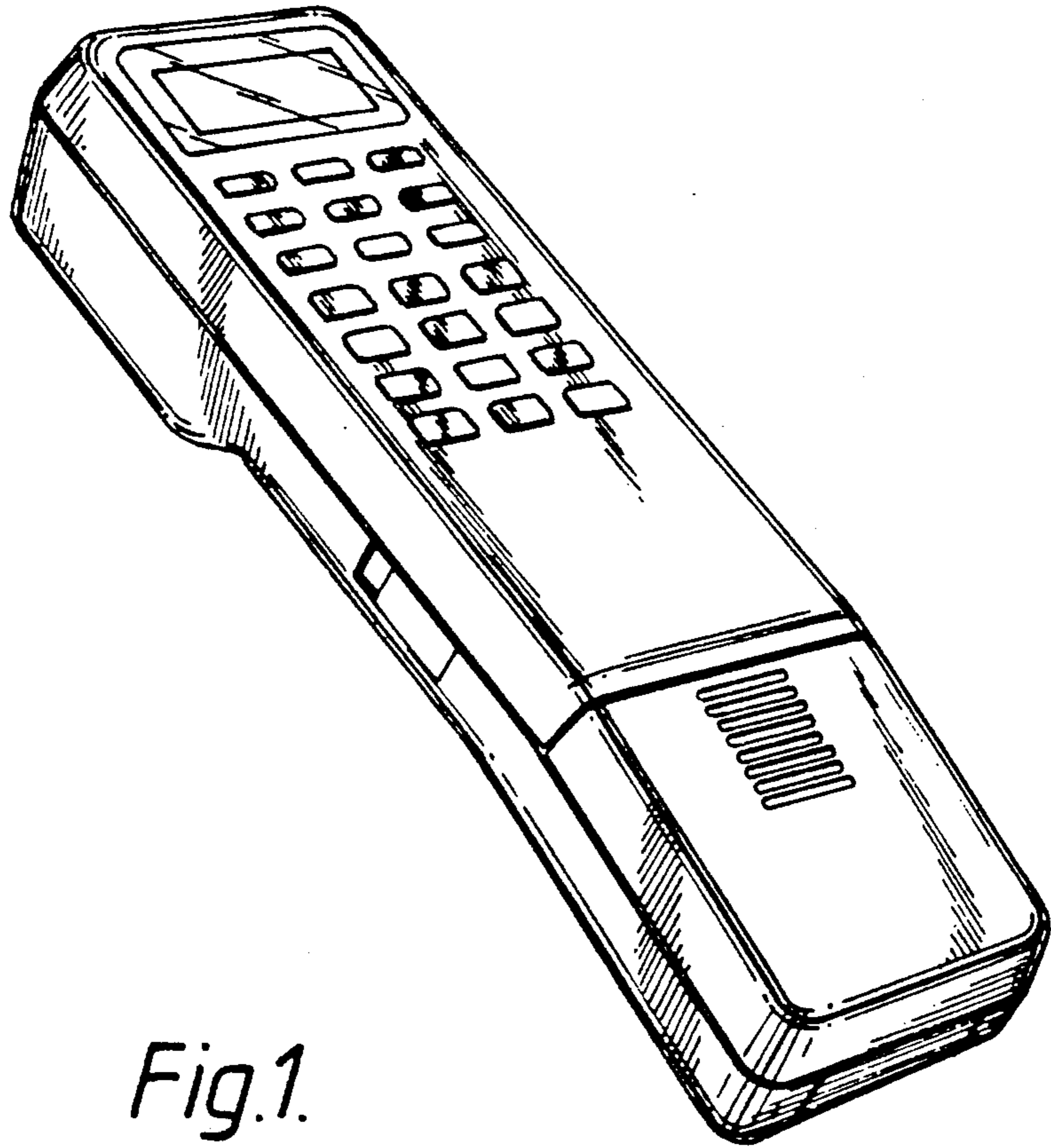


Fig.1.

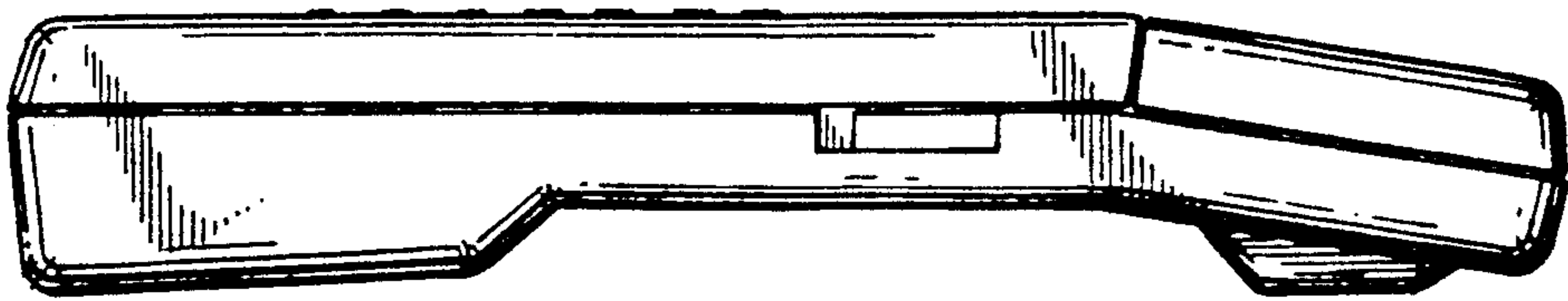


Fig.2.




Fig.3.

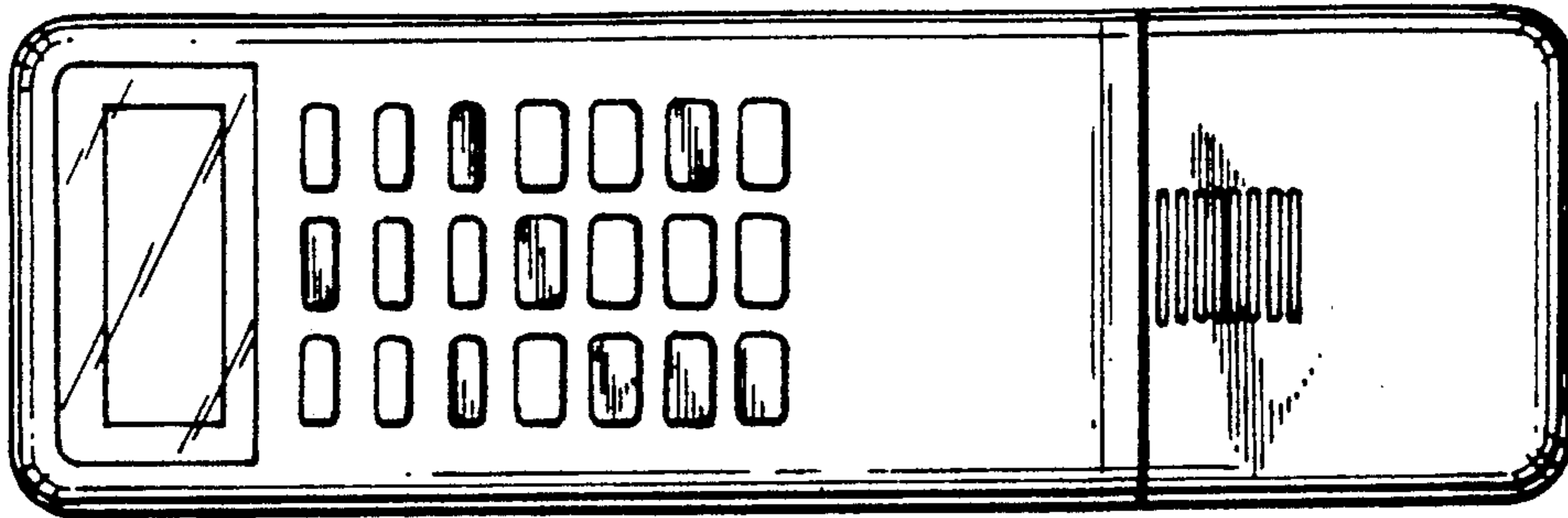


Fig. 4.

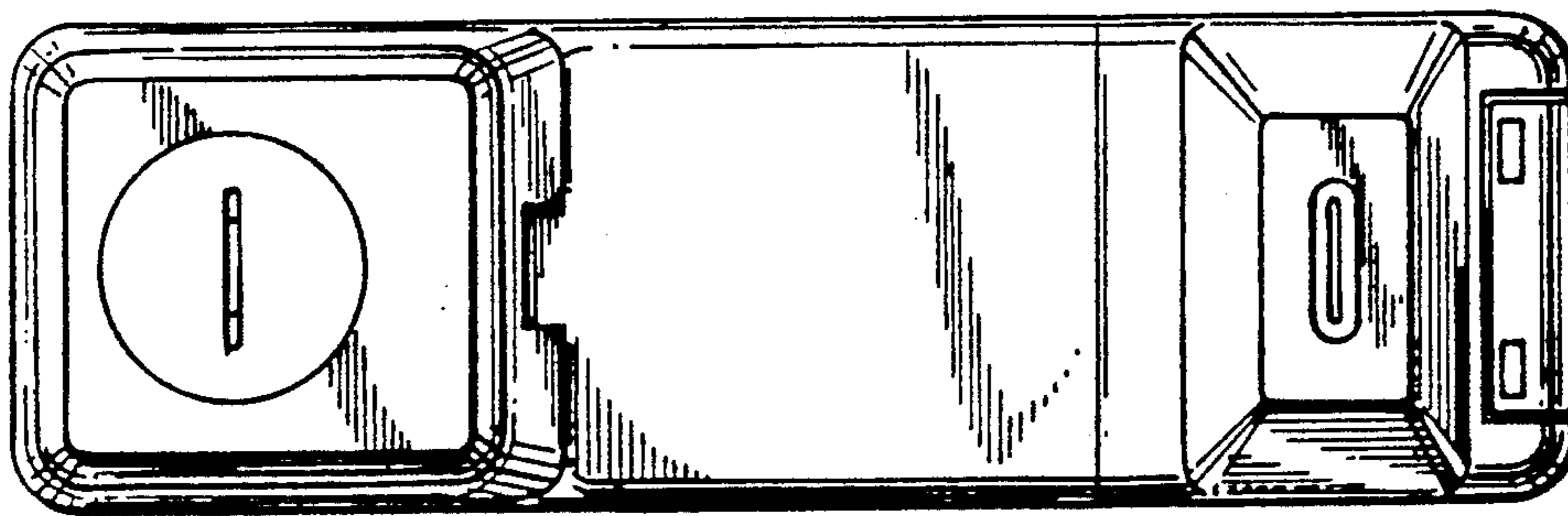


Fig. 5.



Fig. 6.



Fig. 7.