

[54] SHOE SOLE

[75] Inventors: Frank Legacki; James L. Grau, both of San Antonio, Tex.; Rory W. Fuerst, Menlo Park, Calif.; James E. Granville, San Antonio, Tex.

[73] Assignee: Kaepa, Inc., San Antonio, Tex.

[**] Term: 14 Years

[21] Appl. No.: 308,855

[22] Filed: Feb. 9, 1988

[52] U.S. Cl. D2/320

[58] Field of Search D2/264, 265, 274, 308-314, D2/317-321; 36/25 R, 28, 29, 30 R, 32 R, 43, 59 R, 59 B, 59 C, 83, 102-106, 112-116, 132, 136

[56] References Cited

U.S. PATENT DOCUMENTS

- D. 293,271 12/1987 Lussier D2/320
- D. 295,460 5/1988 Hase et al. D2/320

- D. 299,584 1/1989 Franklin D2/320
- D. 299,785 2/1989 Diaz D2/320
- D. 307,072 4/1990 Graham et al. D2/318
- D. 308,906 7/1990 Kiyosawa D2/320
- 4,837,960 6/1989 Skaja 36/136

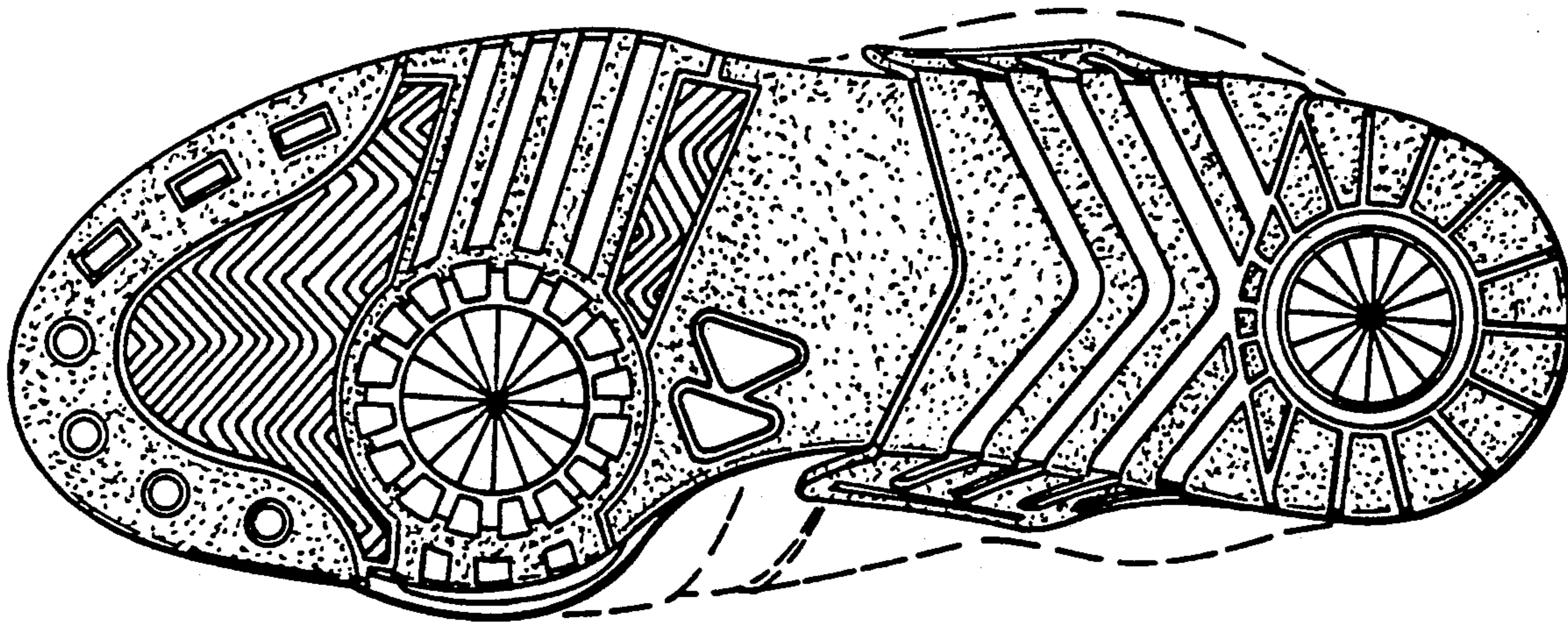
Primary Examiner—Louis S. Zarfaz
Attorney, Agent, or Firm—Cohn, Powell & Hind

[57] CLAIM

The ornamental design for a shoe sole, as shown and described.

DESCRIPTION

FIG. 1 is a bottom plan view of a shoe sole showing our new design;
FIG. 2 is a right side elevational view thereof;
FIG. 3 is a left side view thereof;
FIG. 4 is a front elevational view thereof; and
FIG. 5 is a rear elevational view.
The broken line showing of a shoe upper is for illustrative purposes only and forms no part of the claimed design.



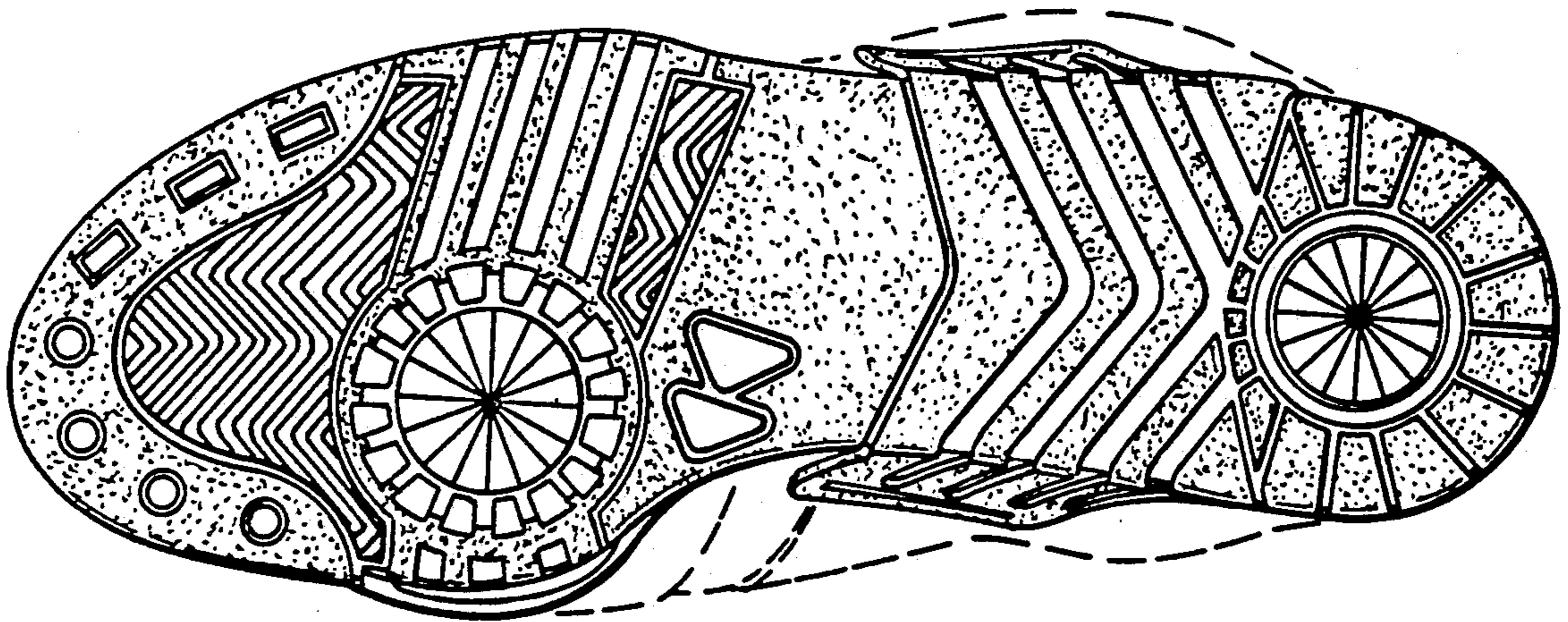


FIG. 1.

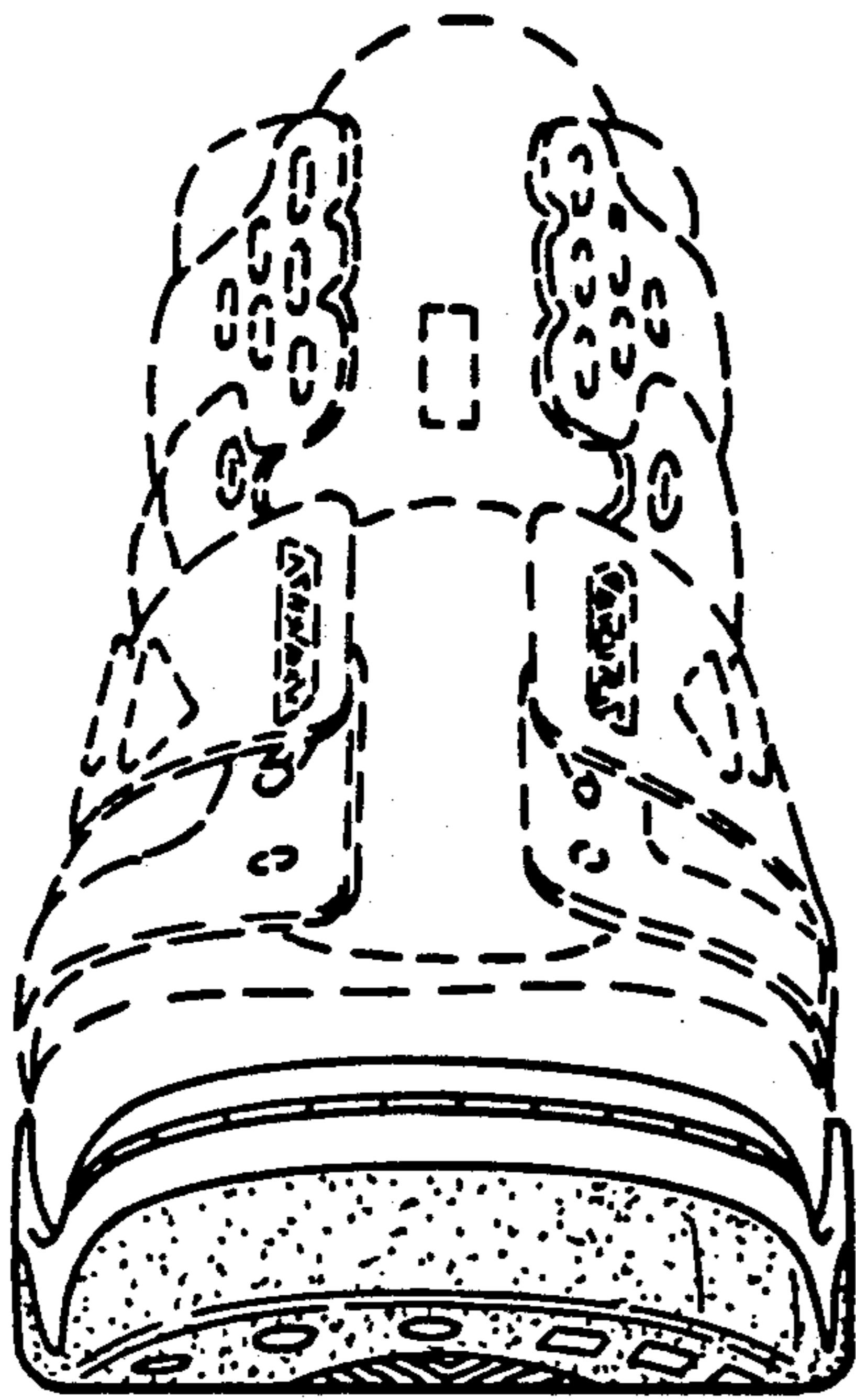


FIG. 2.

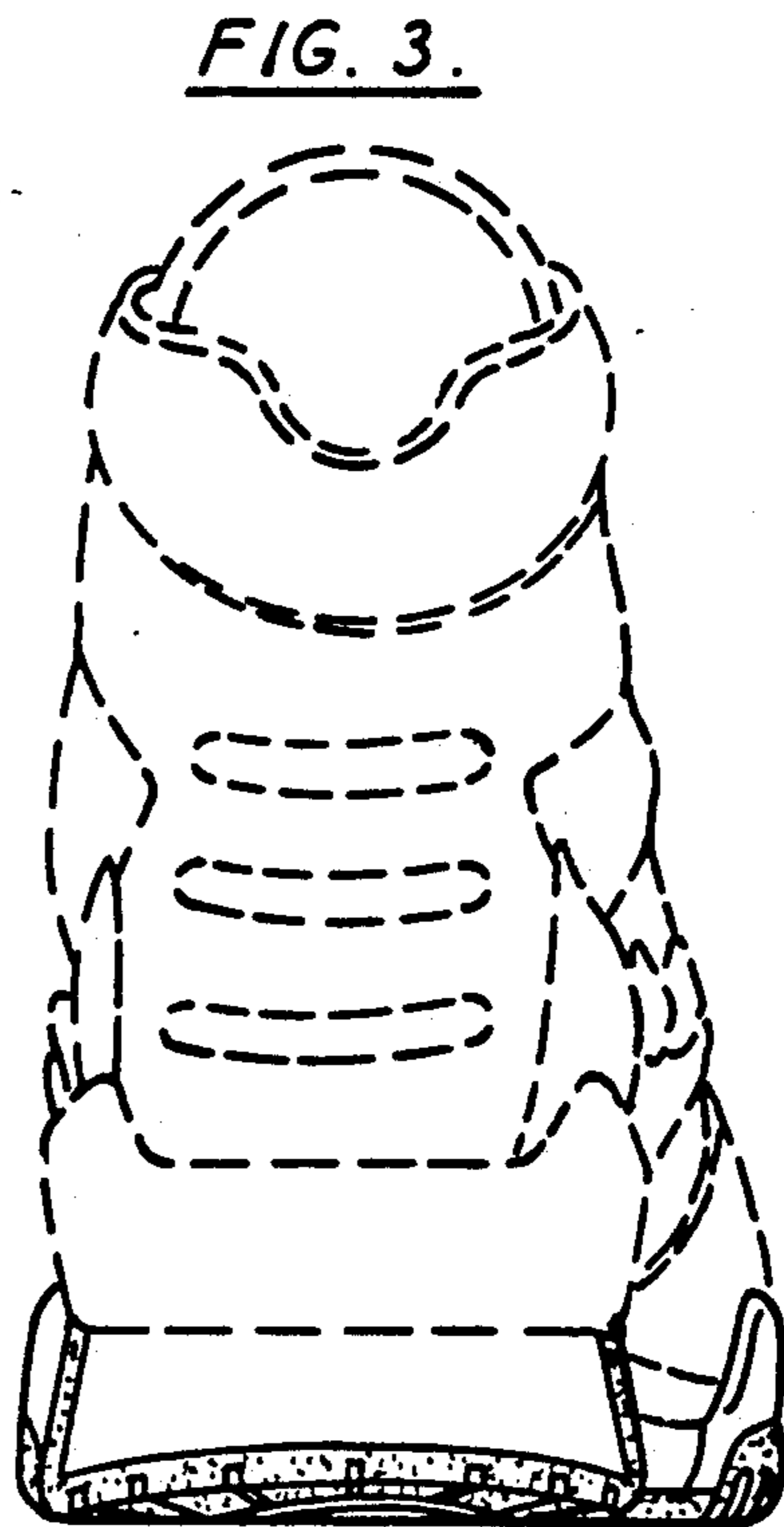


FIG. 3.

