

United States Patent [19]

DeLuca et al.

[11] Patent Number: **Des. 314,045**

[45] Date of Patent: **** Jan. 22, 1991**

[54] **AIR FRESHENER DISPENSER CASING**

[75] Inventors: **Raymond F. DeLuca**, Stamford, Conn.; **Eric S. Seger**, Wantagh, N.Y.

[73] Assignee: **Georgia-Pacific Corporation**, Atlanta, Ga.

[**] Term: **14 Years**

[21] Appl. No.: **385,476**

[22] Filed: **Jul. 27, 1989**

[52] U.S. Cl. **D23/366**

[58] Field of Search **D23/366, 364; 422/104, 422/5; 239/51.5, 55, 56, 57, 60; 261/DIG. 65; 219/276**

[56] **References Cited**

U.S. PATENT DOCUMENTS

D. 189,420	12/1960	Diehl	D23/366
D. 193,930	10/1962	Lewis	D23/366
D. 273,225	3/1984	Palson	D23/366
D. 285,961	9/1986	Pennell	D23/366
2,942,786	6/1960	Wenner et al.	239/57
3,522,935	8/1970	Lewis	D23/366

3,861,894	1/1975	Marsh	D23/364
4,695,434	9/1987	Spector	239/57
4,743,406	5/1988	Steiner et al.	239/57

Primary Examiner—James M. Gandy
Assistant Examiner—Lisa Lichtenstein
Attorney, Agent, or Firm—Banner, Birch, McKie & Beckett

[57] **CLAIM**

The ornamental design for an air freshener dispenser casing, as shown and described.

DESCRIPTION

FIG. 1 is a front, top and right side perspective view of an air freshener dispenser casing showing our new design;

FIG. 2 is a front elevational view thereof;

FIG. 3 is a left-side elevational view thereof;

FIG. 4 is a top plan view thereof; and

FIG. 5 is a bottom plan view thereof.

The rear of the dispenser casing shown in FIG. 1 is substantially plain. The broken line showing of other components of the air freshener dispenser casing in FIGS. 3 and 5, is for illustrative purposes only, and forms no part of the claimed design.




FIG. 2

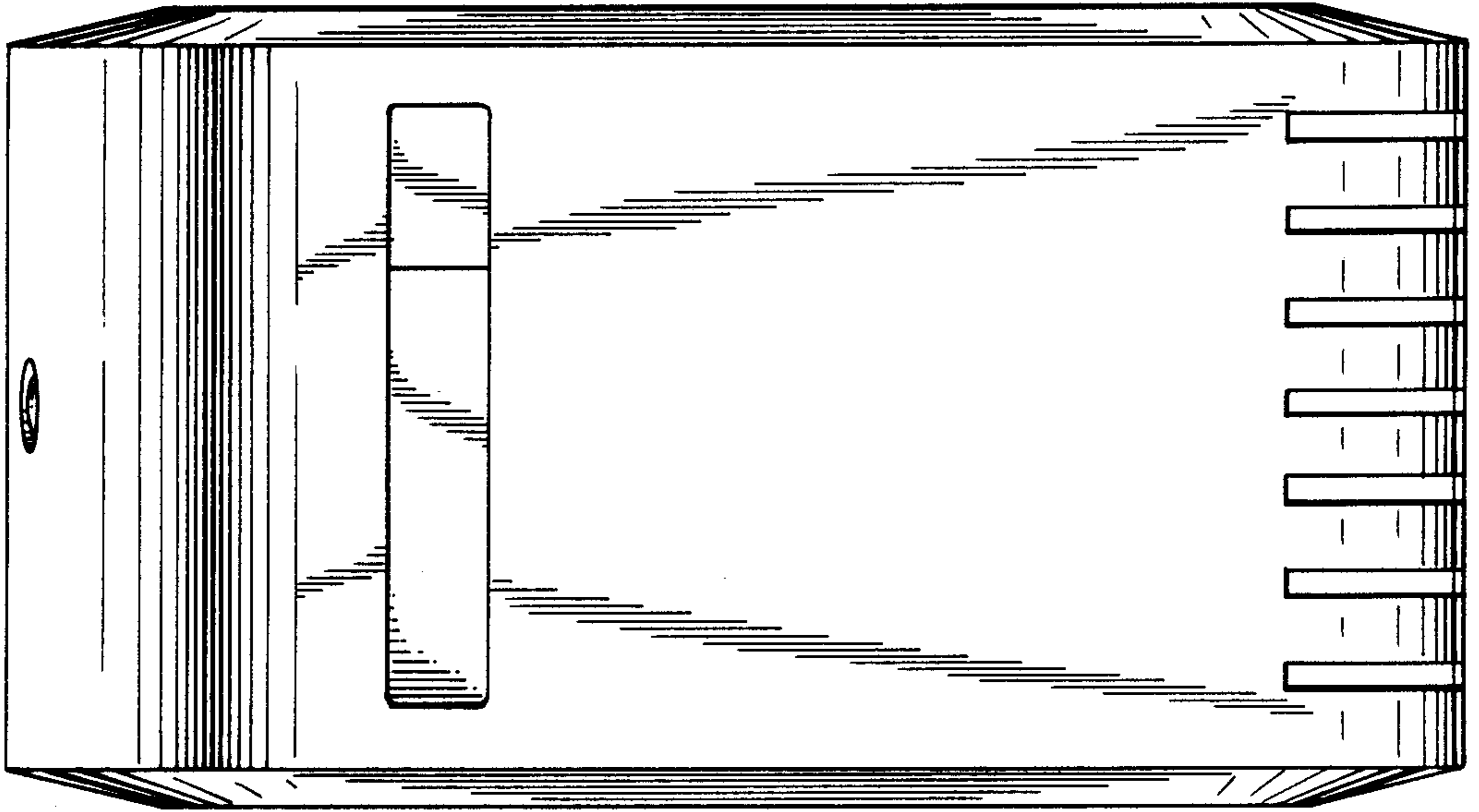
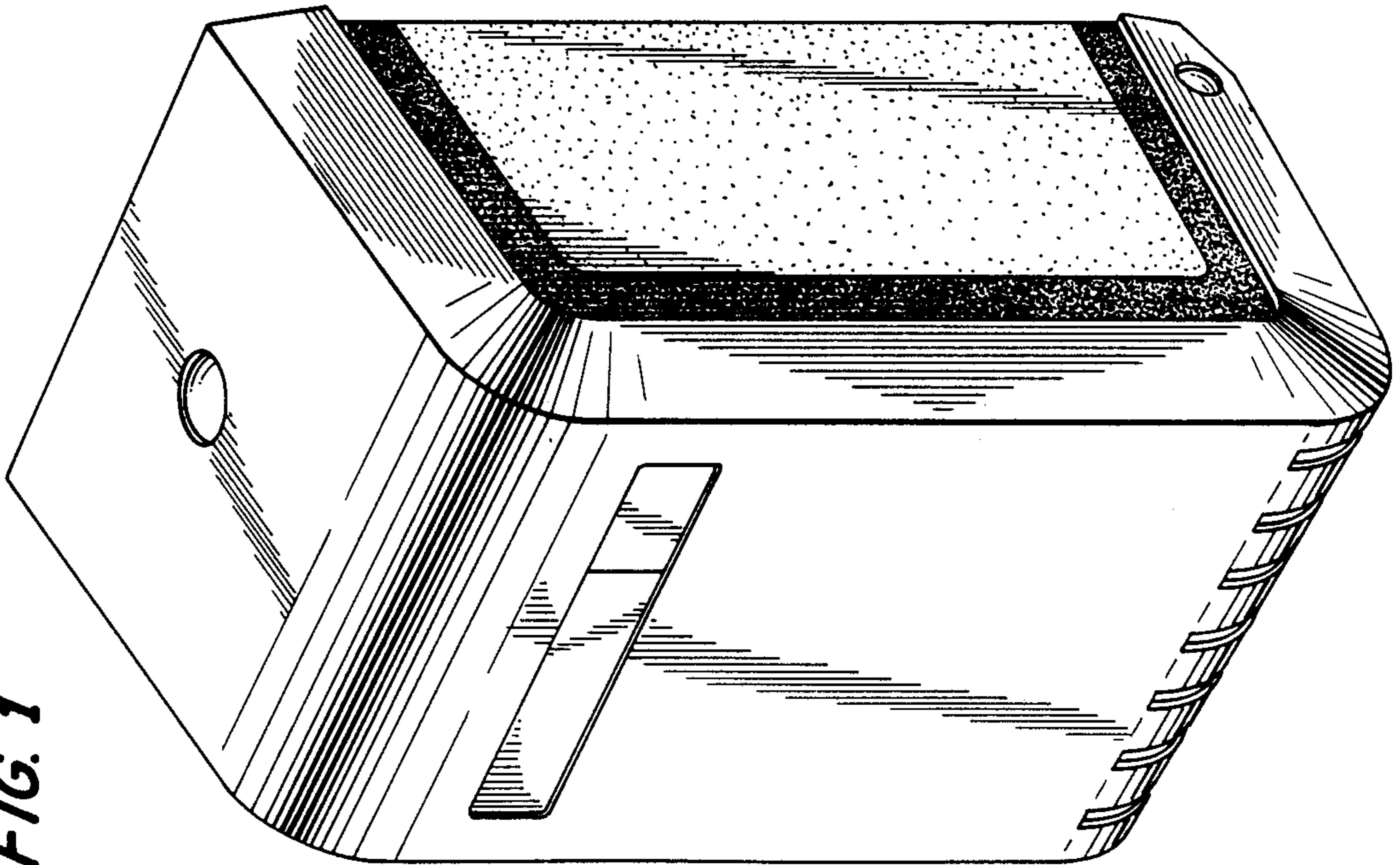


FIG. 1



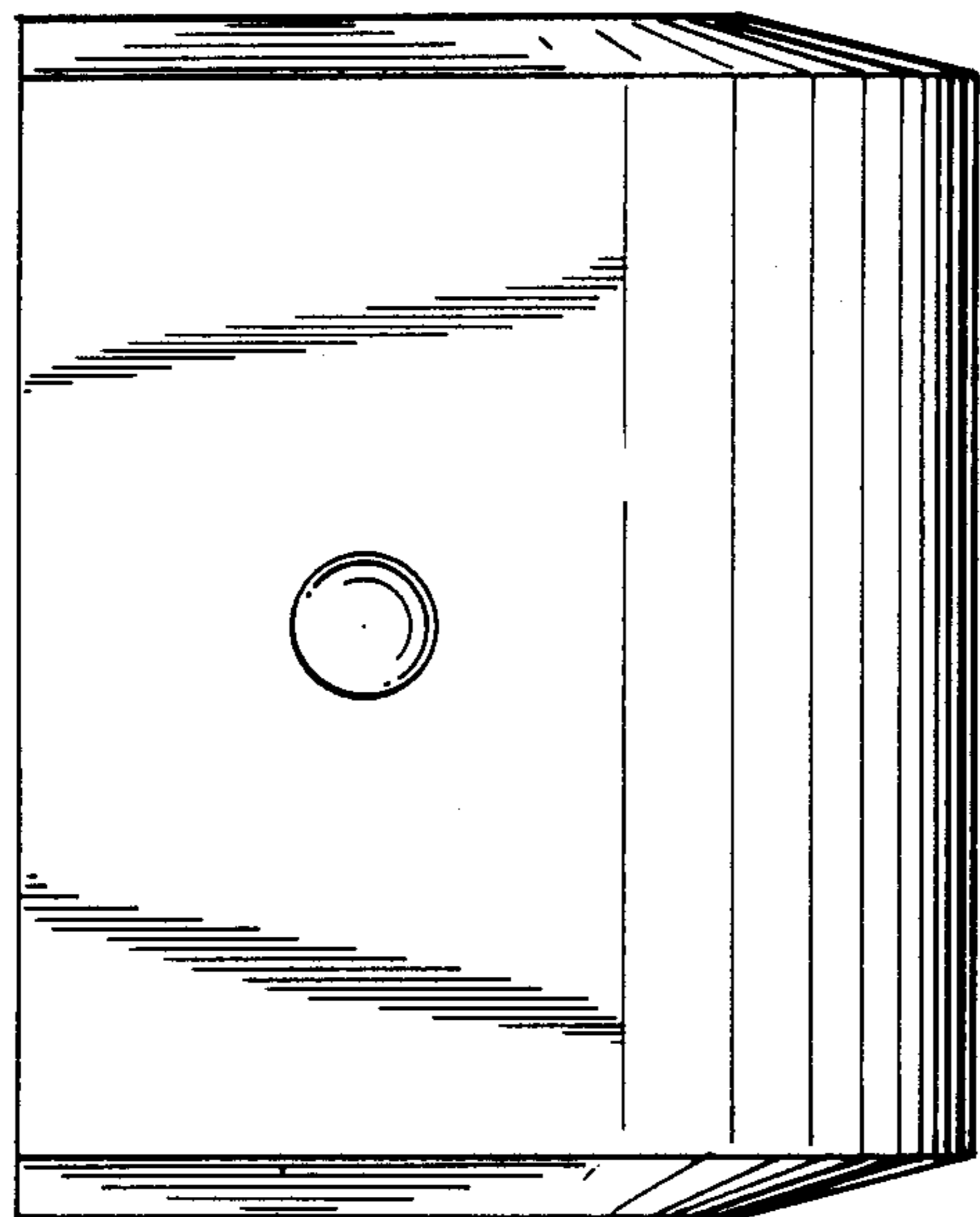


FIG. 4

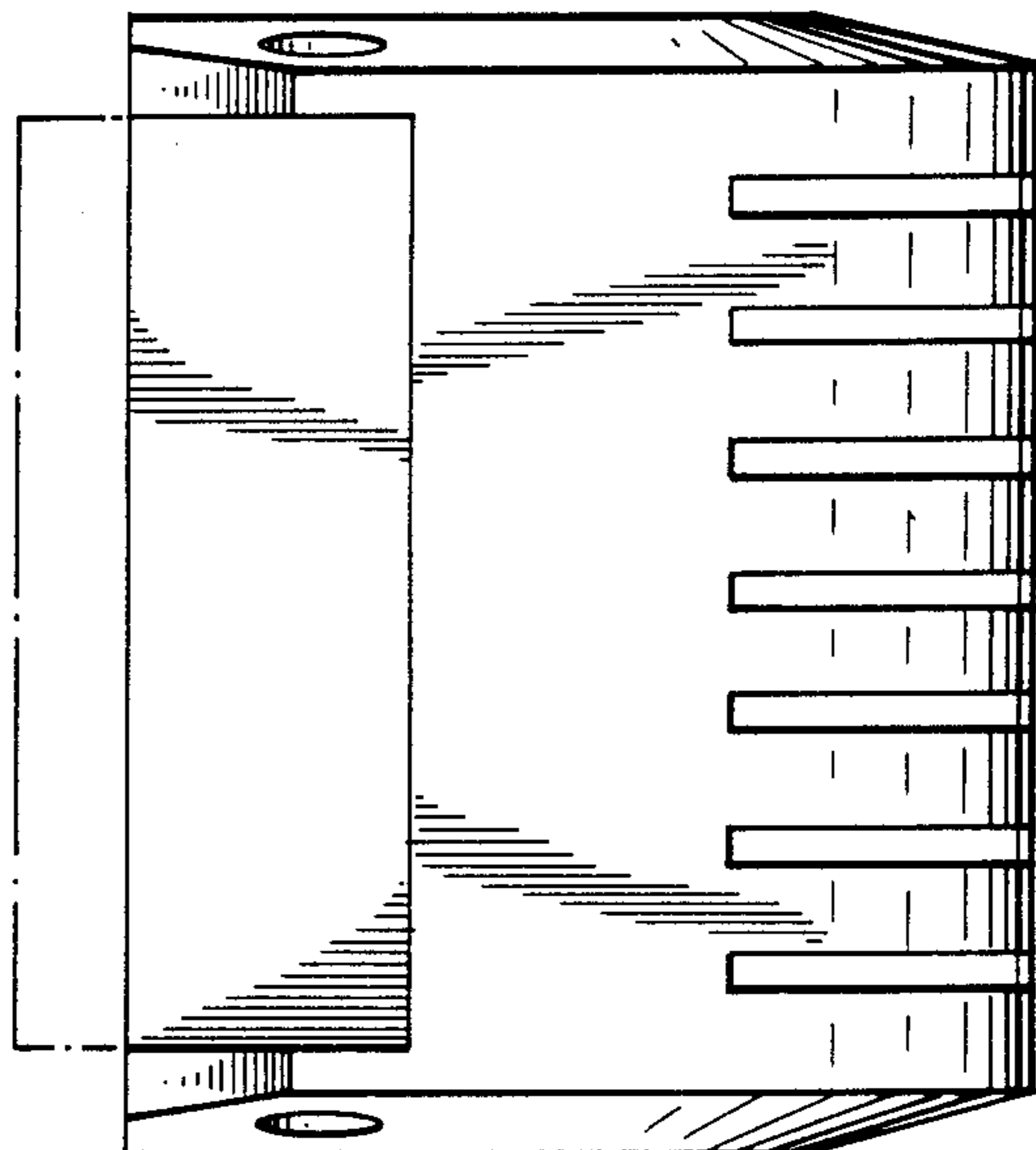


FIG. 5

FIG. 3

