

[54] HAND PUMP FOR BAILING LIQUIDS

[75] Inventors: Darrell L. Manchester; Randall T. Smith, both of San Diego, Calif.

[73] Assignee: Darrell L. Manchester, Satellite Beach, Fla.

[**] Term: 14 Years

[21] Appl. No.: 51,126

[22] Filed: May 18, 1987

[52] U.S. Cl. D23/231

[58] Field of Search D23/231-232; 222/287, 527, 536, 537; 417/307, 311, 552, 555.1, 555.2, 568, 571; D15/7-9

[56] References Cited

U.S. PATENT DOCUMENTS

793,523	6/1905	Helsel	417/555.1
2,883,939	4/1959	Russell	417/555.1
3,006,282	10/1961	Sisson	417/555.1

FOREIGN PATENT DOCUMENTS

1232894 5/1971 United Kingdom 417/555.1

OTHER PUBLICATIONS

Brochure entitled "Chugger", by Chugger Pumps.

Primary Examiner—Susan J. Lucas

Assistant Examiner—M. H. Tung

Attorney, Agent, or Firm—Russell B. Miller

[57] CLAIM

The ornamental design for a hand pump for bailing liquids, as shown and described.

DESCRIPTION

FIG. 1 is a side elevational view of a hand pump for bailing liquids showing our new design, with the opposite side being a mirror image;

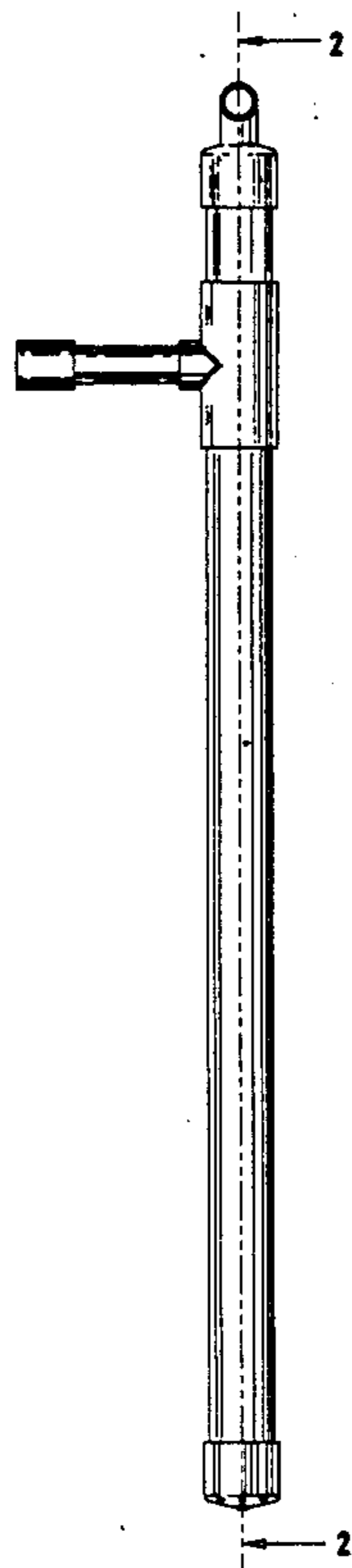
FIG. 2 is a cross-sectional view thereof, taken on line 2—2 of FIG. 1;

FIG. 3 is a top plan view thereof;

FIG. 4 is a bottom plan view thereof;

FIG. 5 is a front elevational view thereof; and

FIG. 6 is a rear elevational view thereof.



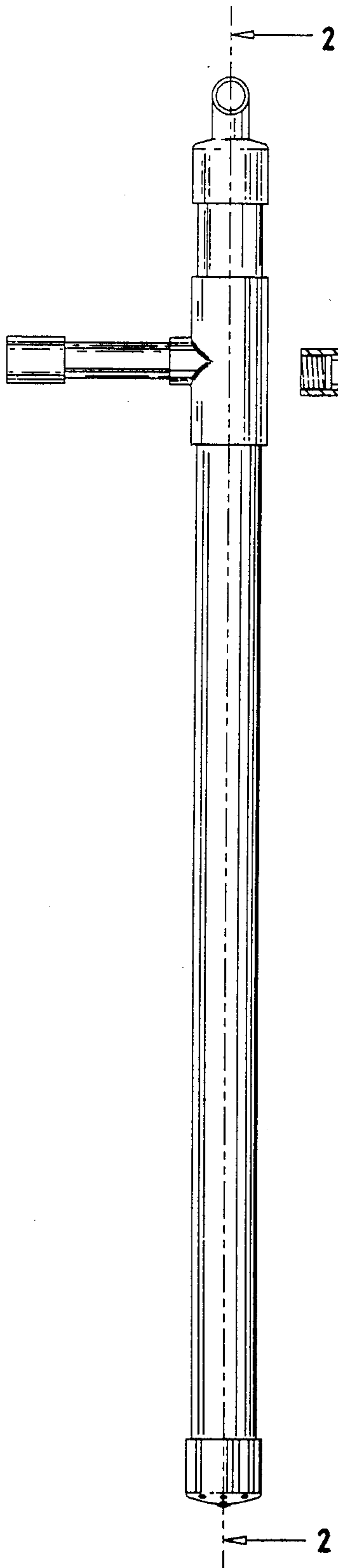


FIG. 1




FIG. 2

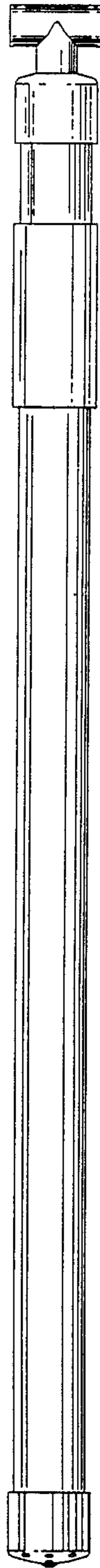


FIG. 6

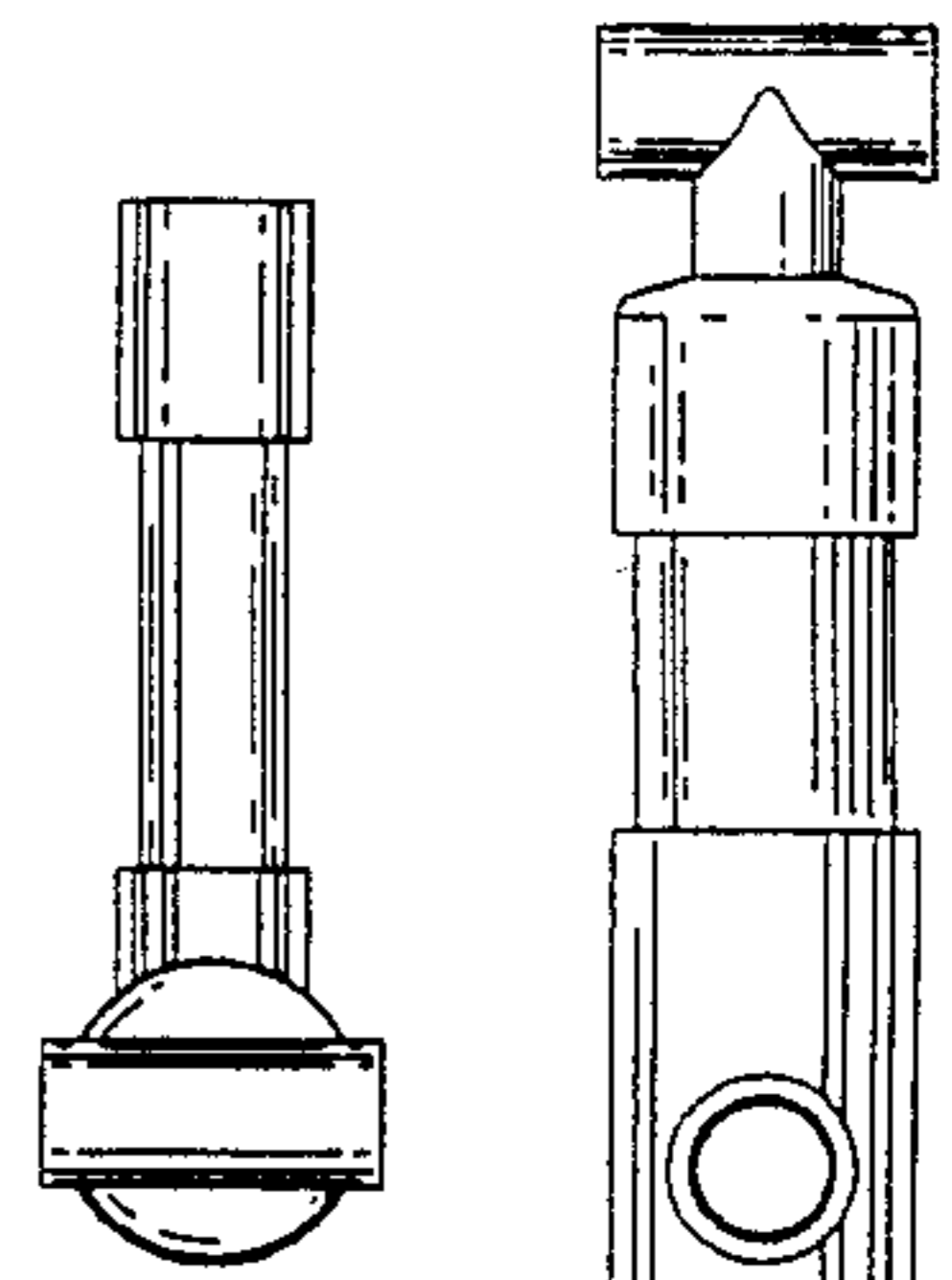


FIG. 3

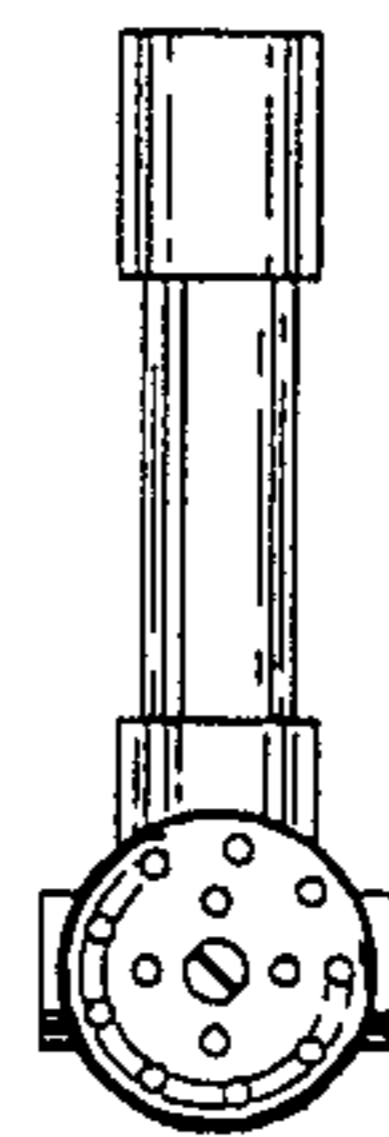


FIG. 4

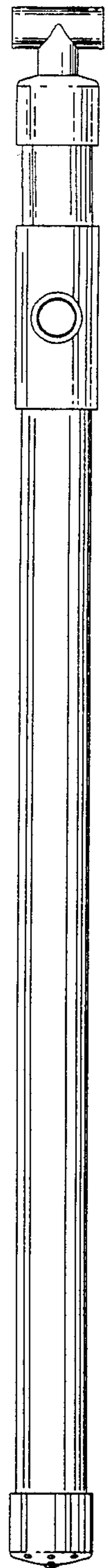


FIG. 5