

[54] **ORTHOPEDIC CERVICAL PILLOW**

[76] **Inventor: George J. Burkhardt, 531 Howard Rd., Cherry Hill, N.J. 08034**

[**] **Term: 14 Years**

[21] **Appl. No.: 178,086**

[22] **Filed: Apr. 6, 1988**

[52] **U.S. Cl. D6/601**

[58] **Field of Search D6/595-596, D6/601, 604; 5/417, 419-420, 431-432, 434, 436, 441, 443, 446, 448-451, 455, 462, 470-474**

[56] **References Cited**

U.S. PATENT DOCUMENTS

- D. 241,700 10/1976 Wattie .
- D. 246,626 12/1977 Shenk D6/601
- D. 254,029 1/1980 Barbagallo .
- D. 276,938 12/1984 Pedersen D6/596 X
- 4,218,792 8/1980 Kogan 5/436

- 4,424,599 1/1984 Hannouche 5/436
- 4,748,702 6/1988 Sandler 5/436 X
- 4,759,089 7/1988 Fox D6/601 X
- 4,803,743 2/1989 Greenawalt 5/434

Primary Examiner—Wallace R. Burke
Assistant Examiner—Brian N. Vinson
Attorney, Agent, or Firm—Charles F. Duffield

[57] **CLAIM**

The ornamental design for an orthopedic cervical pillow, as shown and described.

DESCRIPTION

FIG. 1 is a top, front and right side perspective view of an orthopedic cervical pillow showing my new design; FIG. 2 is a bottom, rear, and left side perspective view thereof; FIG. 3 is a front elevational view thereof; FIG. 4 is a rear elevational view thereof; and FIG. 5 is a left side elevational view thereof, the right side being a mirror image of that shown.

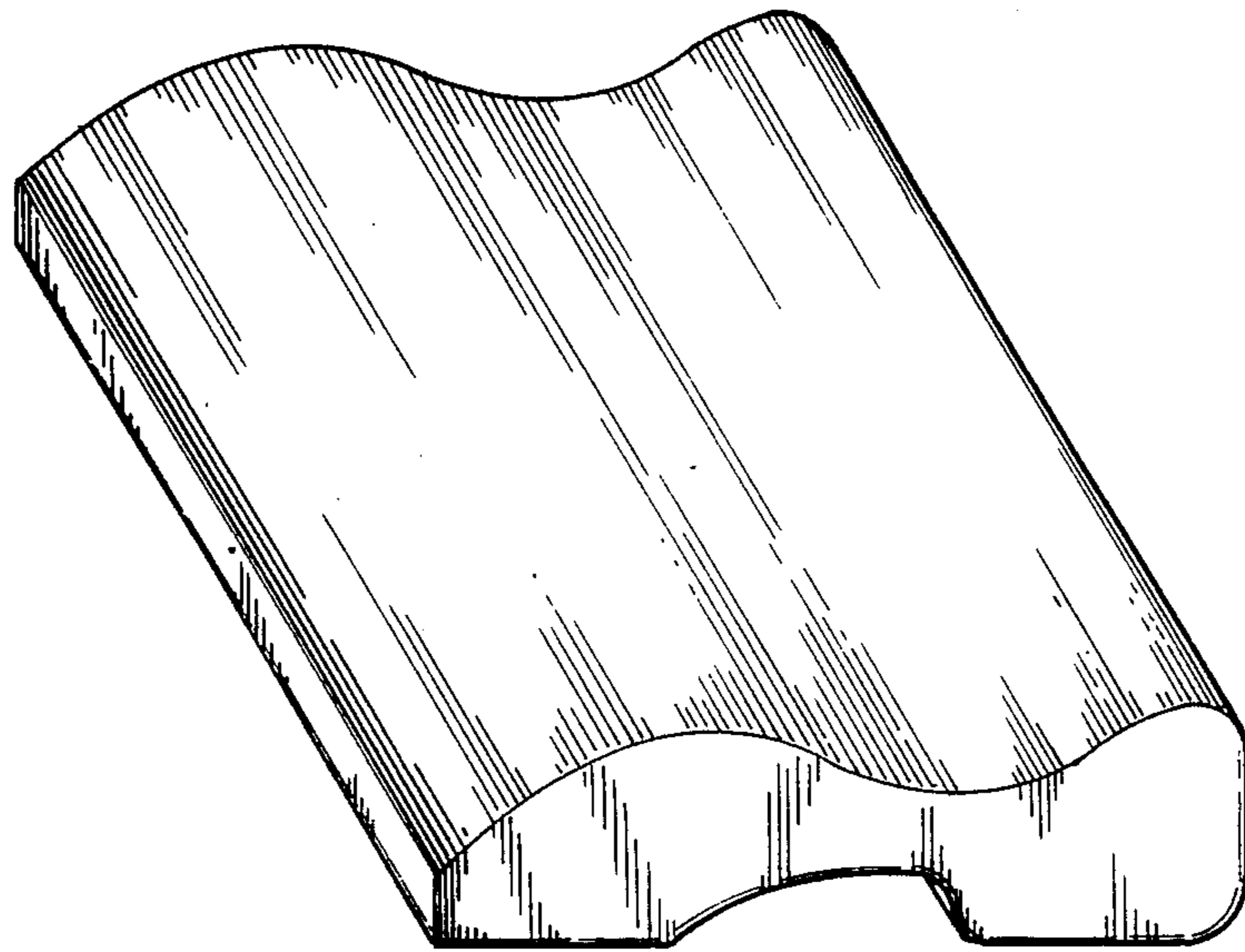


Fig. 1

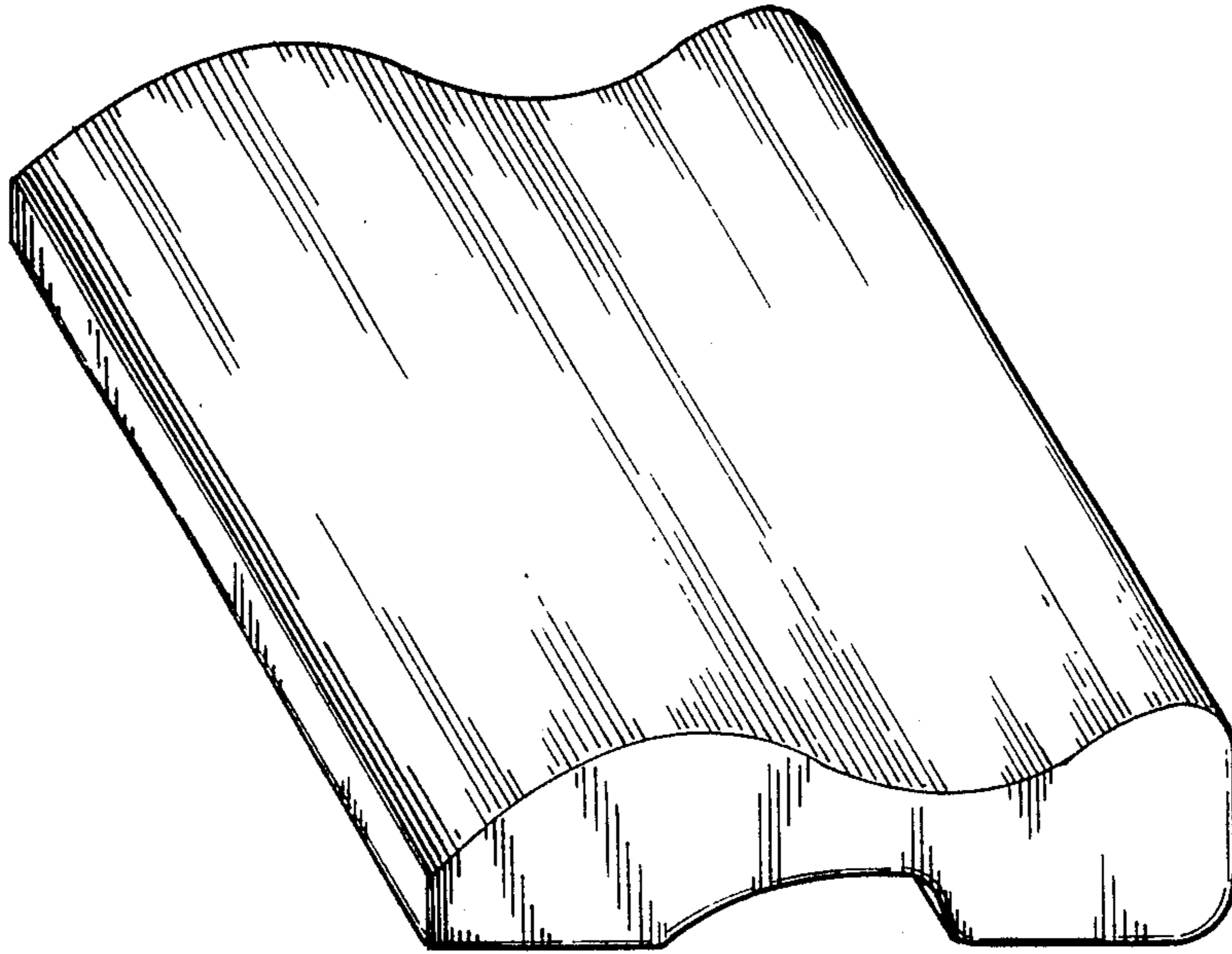


Fig. 2

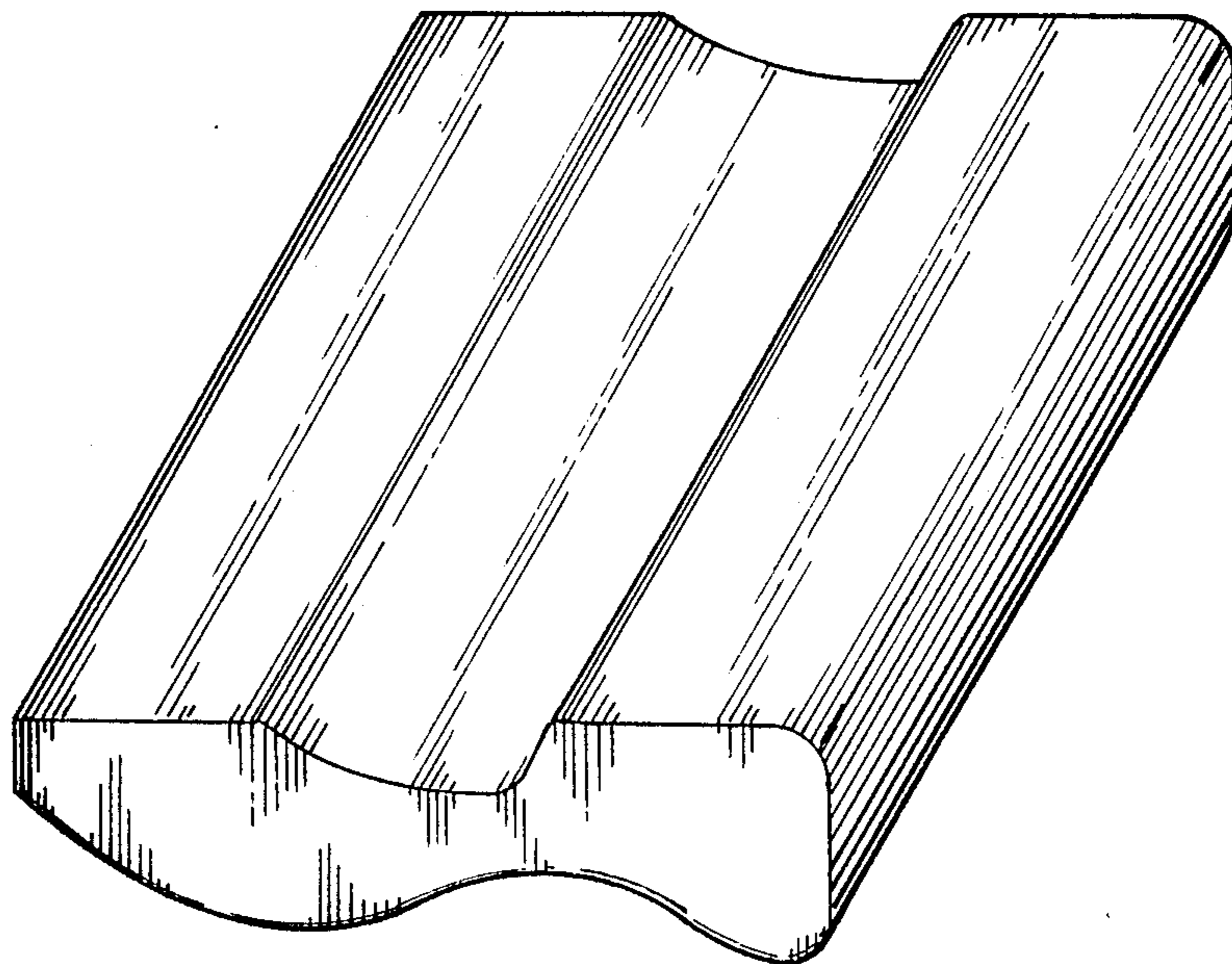


Fig. 3




Fig. 4




Fig. 5

