

[54] WATCH WITH SLIDING DOOR

[75] Inventor: Thomas C. Givings, 2705 13 St., NE., Apt. #50, Washington, D.C. 20018

[73] Assignee: Thomas Carlton Givings, Washington, D.C.

[**] Term: 14 Years

[21] Appl. No.: 805,698

[22] Filed: Dec. 6, 1985

[52] U.S. Cl. D10/32; D10/18

[58] Field of Search D10/15, 30-39, D10/122-128, 18; 368/276-277, 280-282, 285

[56] References Cited

U.S. PATENT DOCUMENTS

D. 100,297	7/1936	Schlenker	D10/18
D. 189,424	12/1960	Miley	D10/18
D. 215,326	9/1969	Appel	D10/18
D. 256,782	9/1980	Danz	D10/18
D. 274,409	6/1984	Malmoud	D10/18

FOREIGN PATENT DOCUMENTS

2626546 12/1977 Fed. Rep. of Germany ... D10/32 X

OTHER PUBLICATIONS

Jewelers Circular-Keystone-8/79-p. 255-Watch.
Jewelers Circular-Keystone-3/78-p. 56-Watch at right.

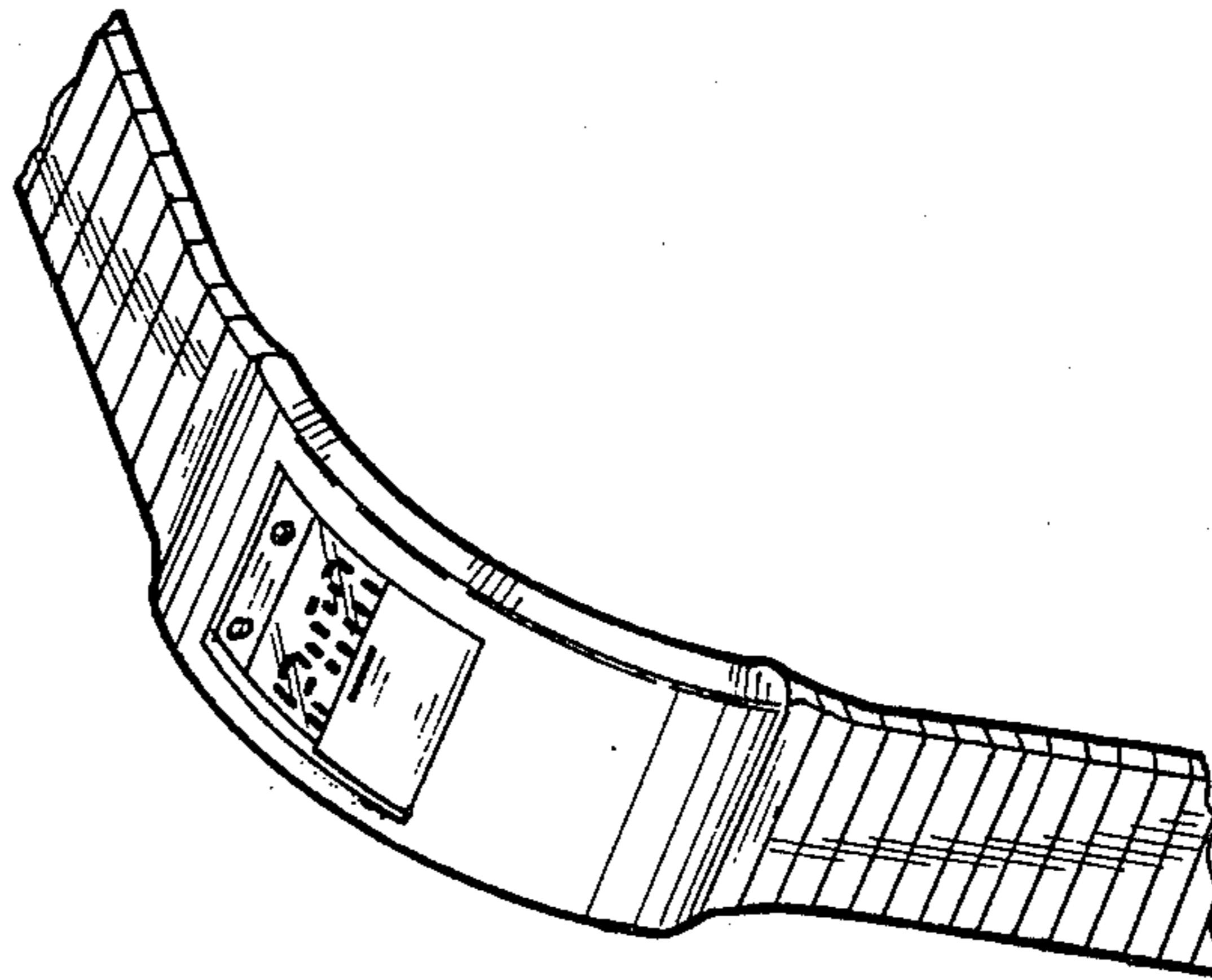
Primary Examiner—Nelson C. Holtje

[57] CLAIM

The ornamental design for a watch with sliding door, as shown and described.

DESCRIPTION

FIG. 1 is a front elevational view of a watch with sliding door showing my new design;
FIG. 2 is a front elevational view thereof with the sliding door in the closed position;
FIG. 3 is a rear elevational view thereof;
FIG. 4 is a right side elevational view thereof, the left side being a mirror image thereof;
FIG. 5 is a right front perspective view thereof with the ends shown broken-away for ease of illustration and the sliding door in a partially open position.



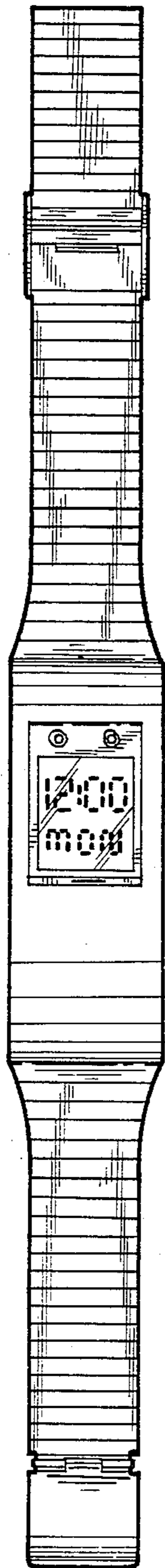


FIG. 1




FIG. 2




FIG. 3

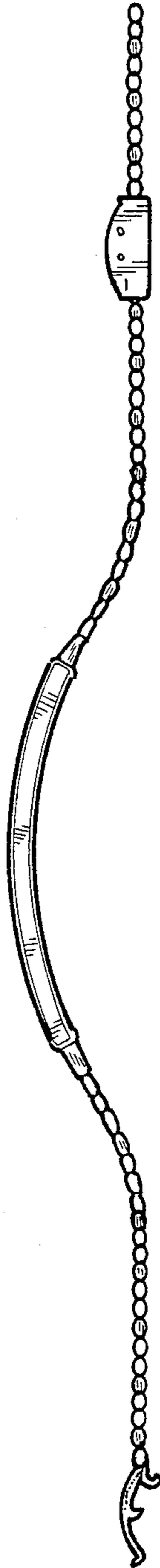


FIG. 4

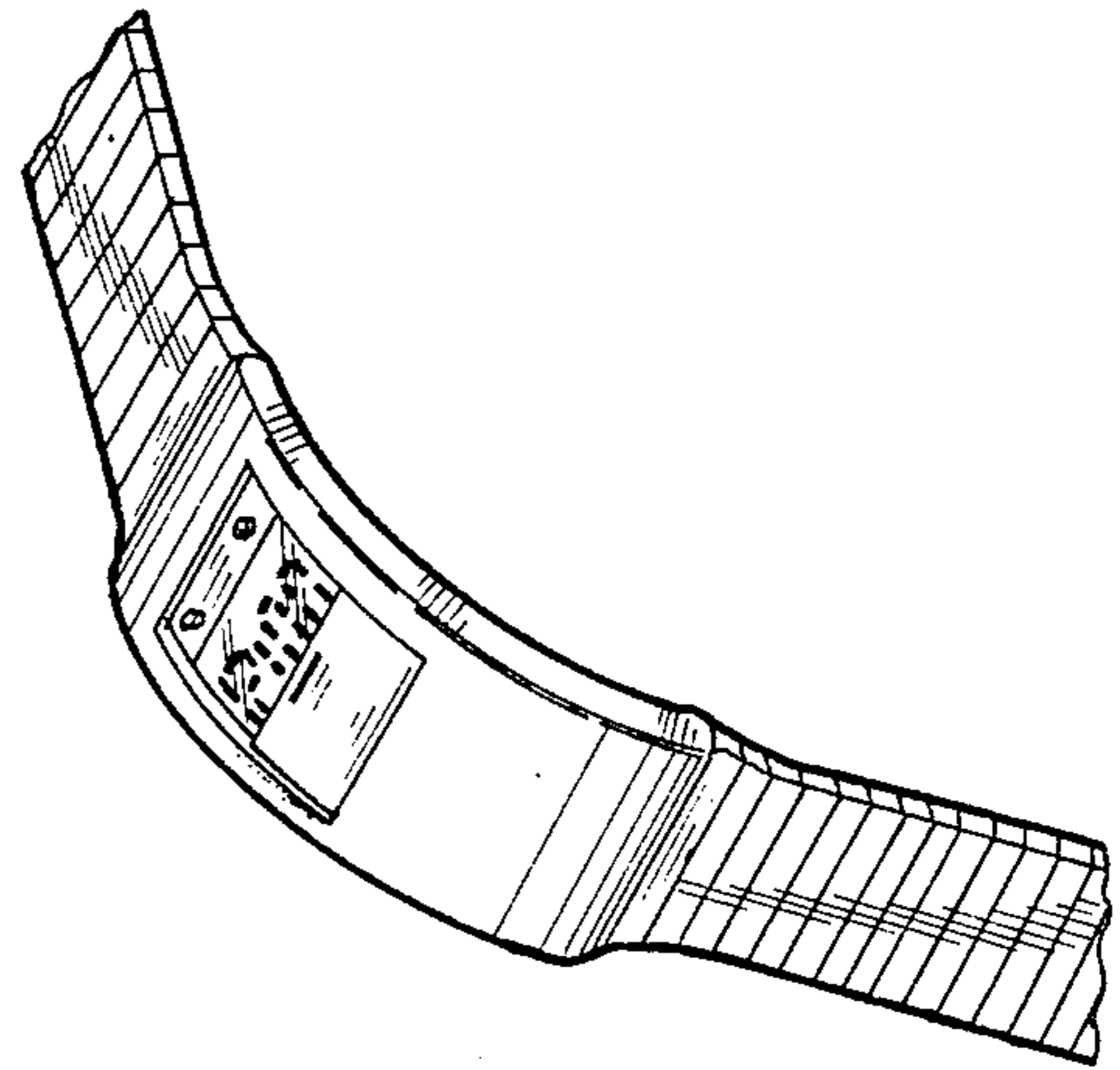


FIG. 5