

[54] **RACKET**

[76] **Inventor: Gordon J. Tilley, Manor Farm, Dunton Bassett, Lutterworth, Leicestershire LE17 5JJ, England**

[**] **Term: 14 Years**

[21] **Appl. No.: 590,706**

[22] **Filed: Mar. 19, 1984**

[30] **Foreign Application Priority Data**

Sep. 20, 1983 [GB] United Kingdom 1015224

[52] **U.S. Cl. D21/212**

[58] **Field of Search D21/212; 273/73 G, 73 H, 273/73 R, 73 D**

[56] **References Cited**

U.S. PATENT DOCUMENTS

D. 253,713 12/1979 Robinson et al. D21/212

OTHER PUBLICATIONS

The Sporting Goods Dealer, Dec., 1982, p. 64, upper right, racket on left, Win Extra.

Primary Examiner—Melvin B. Feifer
Attorney, Agent, or Firm—Frijouf, Rust & Pyle

[57] **CLAIM**

The ornamental design for a racket, as shown and described.

DESCRIPTION

FIG. 1 is a front elevational view of a racket showing my new design;


FIG. 2 is a rear elevational view of the racket shown in FIG. 1;

FIG. 3 is a side elevational view of the racket shown in FIG. 1;

FIG. 4 is a side elevation view of the racket shown in FIG. 1 viewed from the opposite side to that of FIG. 3;

FIG. 5 is a plan view of the racket shown in FIG. 1, and

FIG. 6 is a bottom plan view of the racket shown in FIG. 1.






FIG. 1




FIG. 2



FIG. 3



FIG. 4



FIG. 5

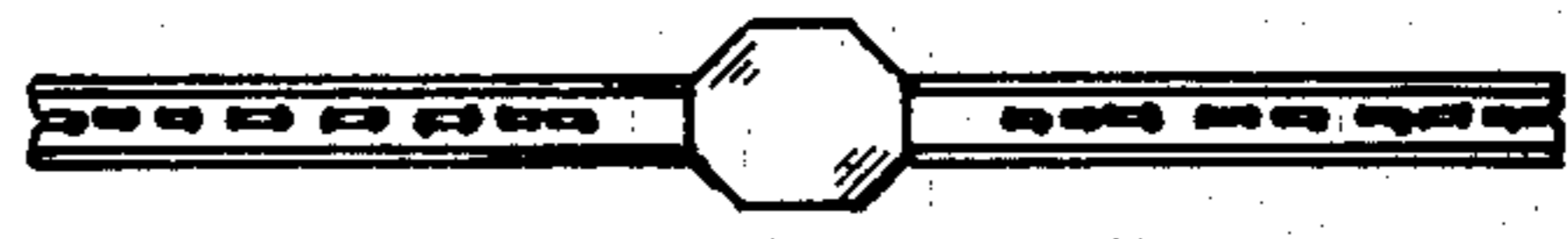


FIG. 6