

[54] ELECTRONIC CURRENCY TESTER

[75] Inventor: John S. Yuen, Kowloon, Hong Kong

[73] Assignee: John Manufacturing Limited, Kowloon, Hong Kong

[**] Term: 14 Years

[21] Appl. No.: 562,226

[22] Filed: Dec. 16, 1983

[30] Foreign Application Priority Data

Jun. 21, 1983 [GB] United Kingdom 1013678

[52] U.S. Cl. D10/46; D10/78

[58] Field of Search D10/46, 47, 75, 78; 324/228; 209/534

[56] References Cited

U.S. PATENT DOCUMENTS

D. 211,088 5/1968 Schwartz D10/78

D. 224,596	8/1972	Winfrey	D10/78
D. 238,560	1/1976	Aupperle	D10/46
D. 251,548	4/1979	Perry	D10/78
D. 257,765	1/1981	Schachter	D10/46
3,976,199	8/1976	Schachter	209/534

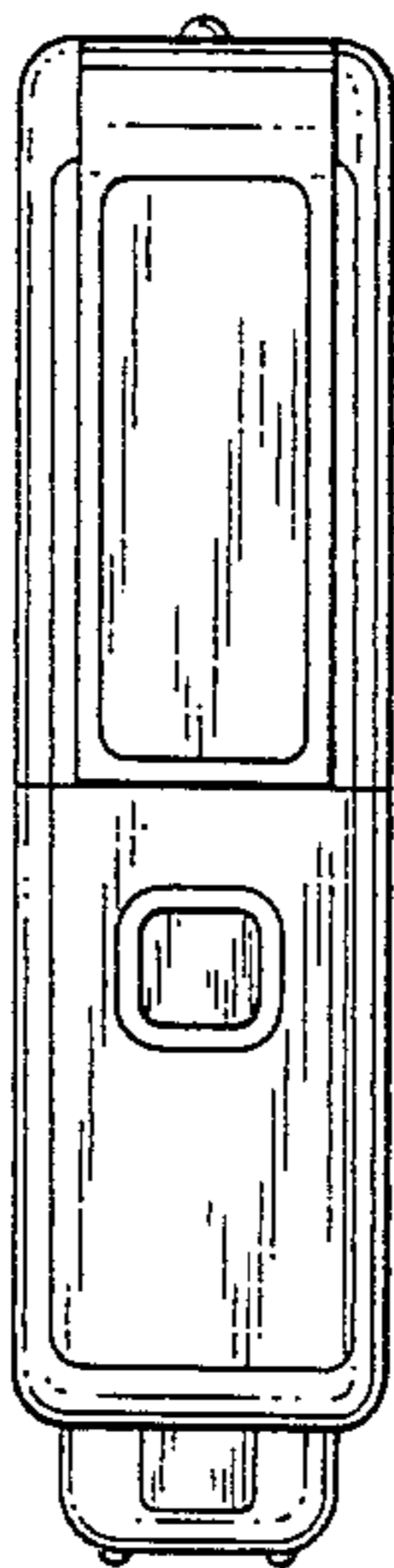
Primary Examiner—Nelson C. Holtje
Attorney, Agent, or Firm—Beall Law Offices

[57] CLAIM

The ornamental design for an electronic currency tester, substantially as shown and described.

DESCRIPTION

FIG. 1 is a front elevational view of an electronic currency tester showing my new design; FIG. 2 is a right side elevational view thereof, the left side being a mirror image thereto; FIG. 3 is a rear elevational view thereof; FIG. 4 is a top plan view of FIG. 2; FIG. 5 is a bottom plan view of FIG. 2.



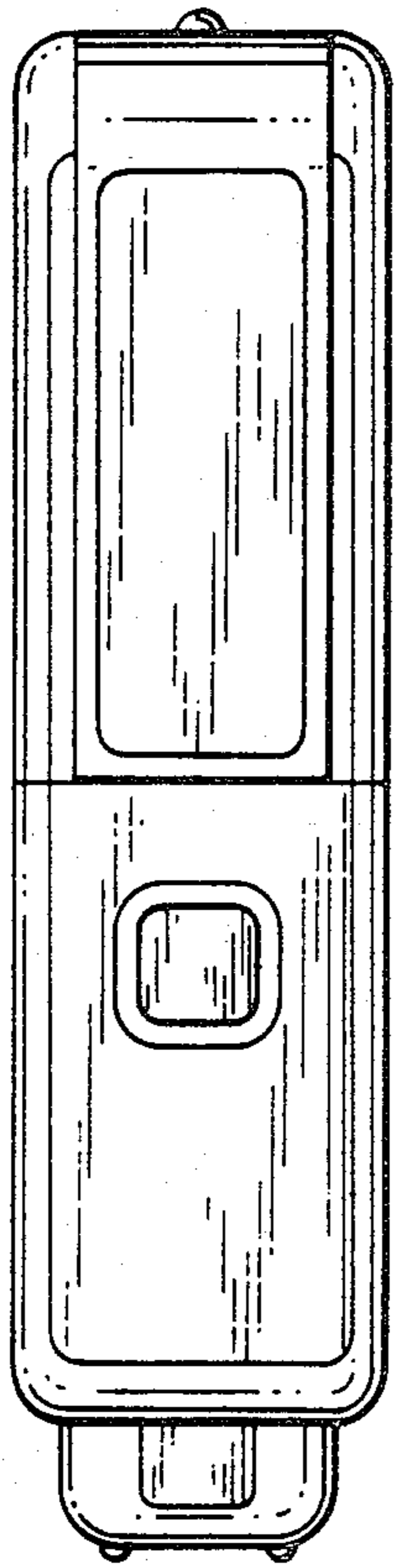


FIG. 1.

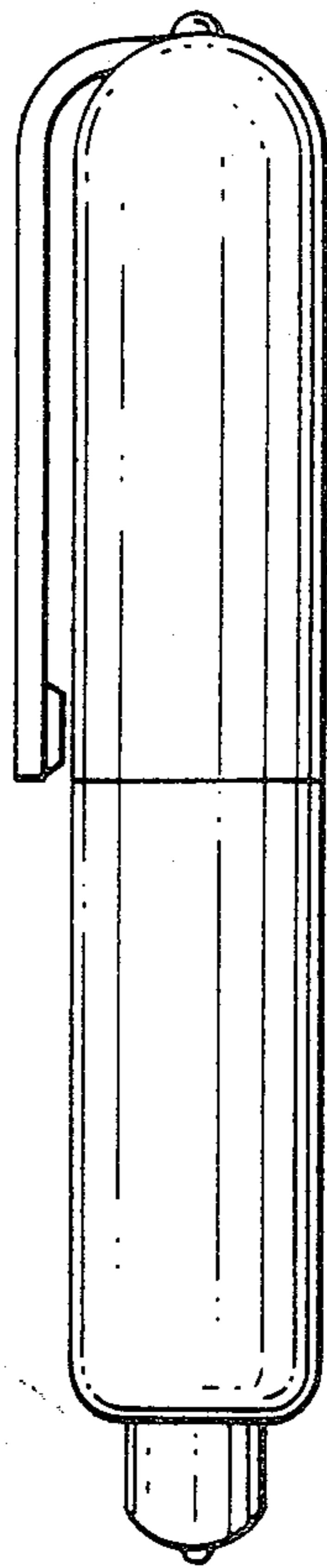


FIG. 2.

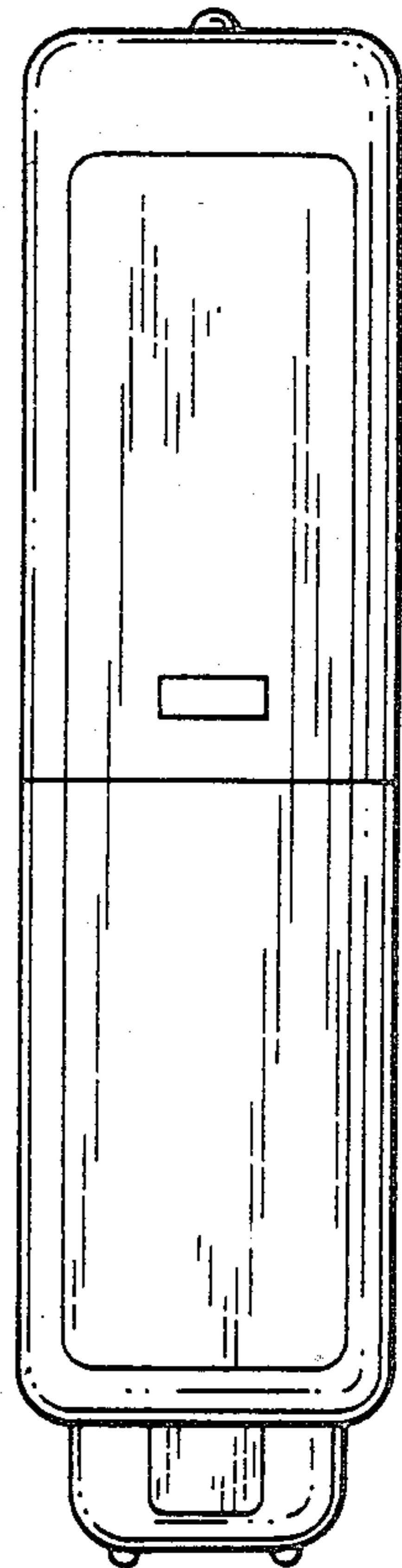


FIG. 3.

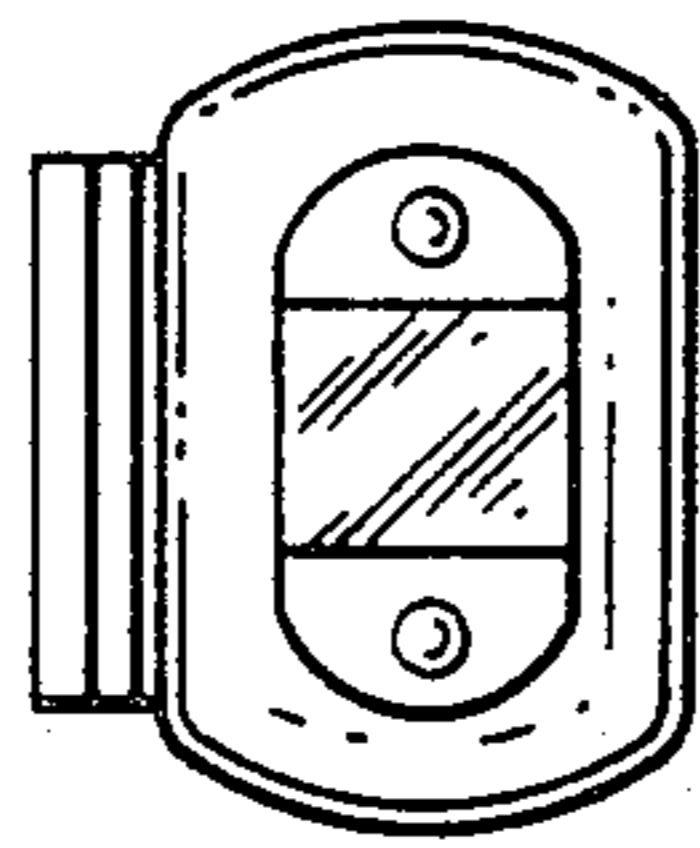


FIG. 5.

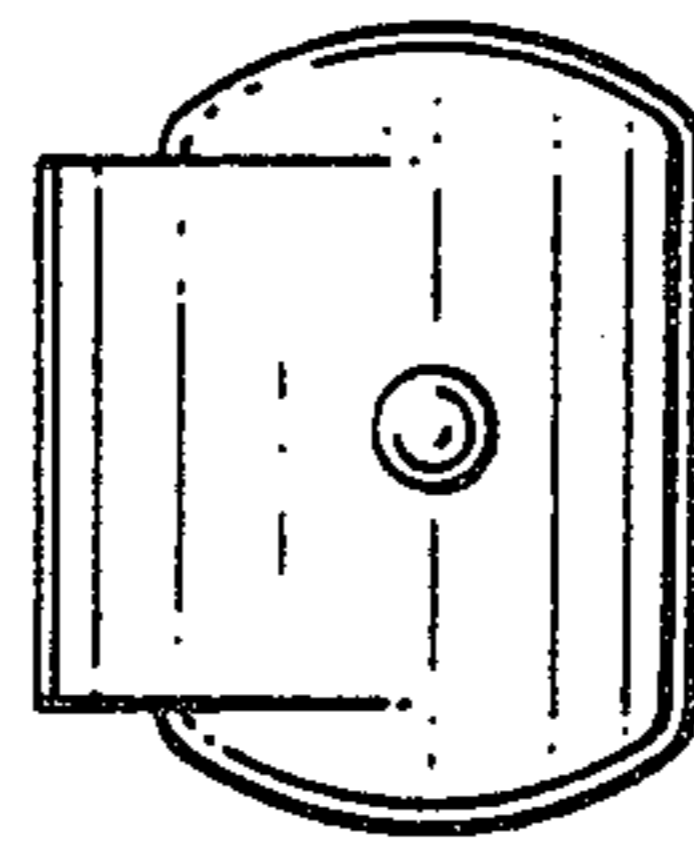


FIG. 4.