

[54] DEVICE TO FOLLOW LINES ON A DRAWING AND TO REGISTER THE ORDINATES OF GIVEN POINTS OF SAID DRAWING

[56] References Cited

U.S. PATENT DOCUMENTS

3,835,464 9/1974 Rider ..... 340/710  
4,292,510 9/1981 Hild ..... 235/145 R

[75] Inventor: Eric Depraz, Vaud, Switzerland

OTHER PUBLICATIONS

New Q Co., "Writehand" Ad. One-Hand Keyboard.

[73] Assignee: Depraz S.A., Vaud, Switzerland

Primary Examiner—Susan J. Lucas

Attorney, Agent, or Firm—Young & Thompson

[\*\*] Term: 14 Years

[57] CLAIM

The ornamental design for a device to follow lines on a drawing and to register the ordinates of given points of said drawing, as shown and described.

[21] Appl. No.: 515,479

DESCRIPTION

[22] Filed: Jul. 20, 1983

FIG. 1 is a top perspective view of a device to follow lines on a drawing and to register the ordinates of given points of said drawing, showing my new design, the side of the device opposite the flat surface shown in FIG. 1 being flat and plain and of the same size as the flat surface shown in FIG. 1;

[30] Foreign Application Priority Data

Jan. 20, 1983 [XH] Hague ..... 72.879

[52] U.S. Cl. .... D14/114

[58] Field of Search ..... D14/100-117;  
340/365 R, 706, 709, 710, 711; 235/145 R;  
D13/32, 38; 273/148 B; 33/1 M; 178/18-19

FIG. 2 is a top perspective view thereof from a different angle than the angle of FIG. 1; and  
FIG. 3 is a bottom perspective view thereof.

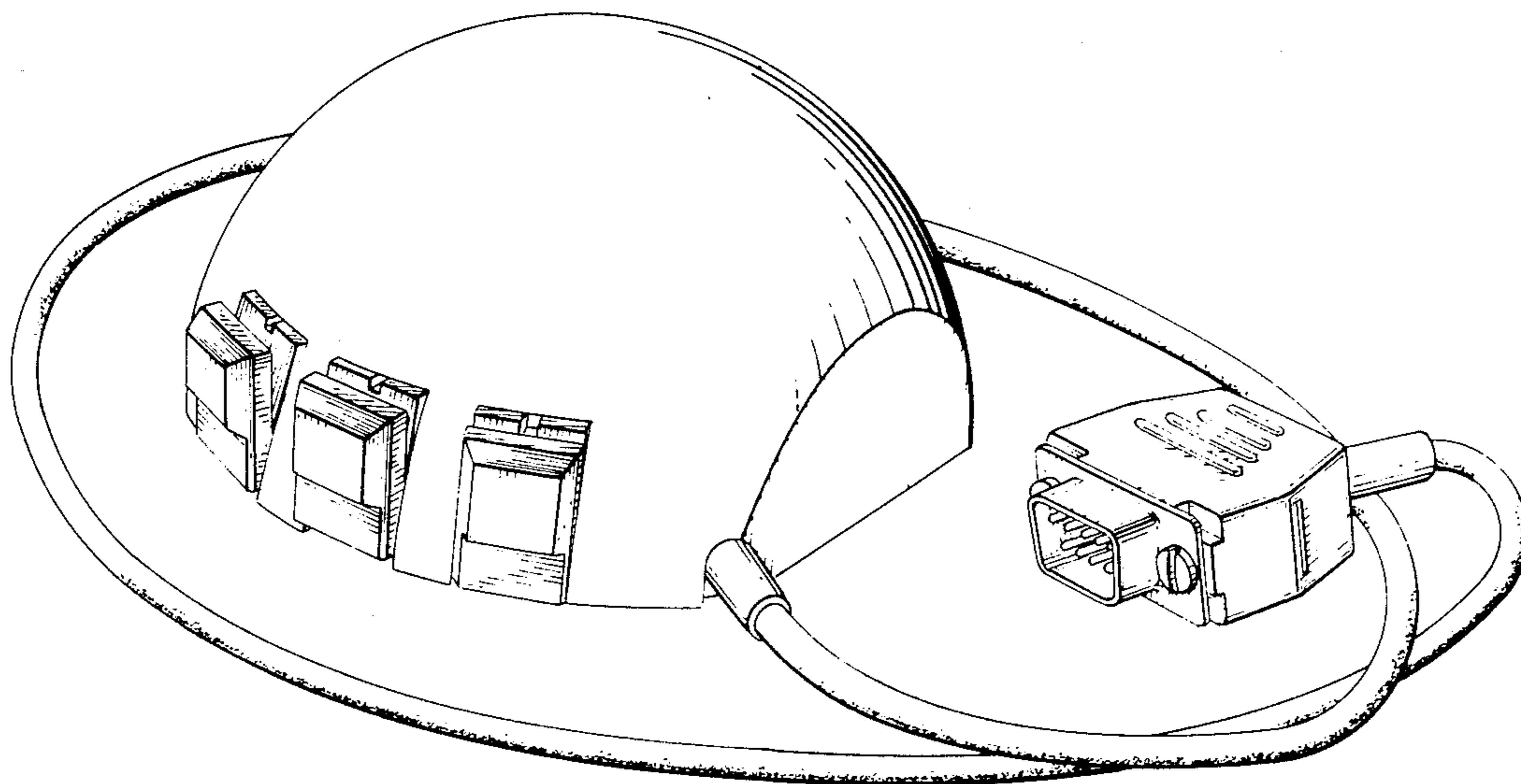


FIG. 1

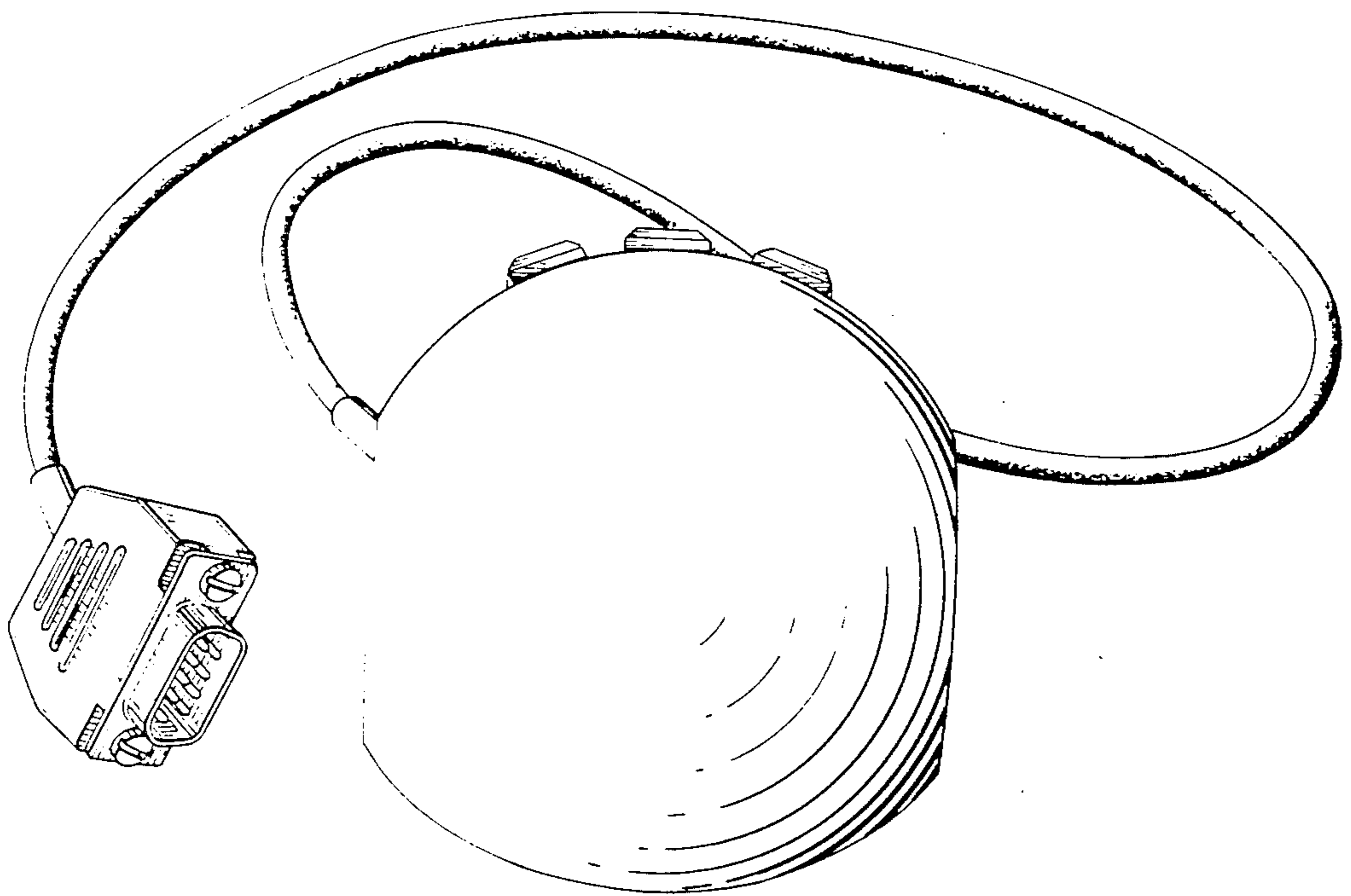
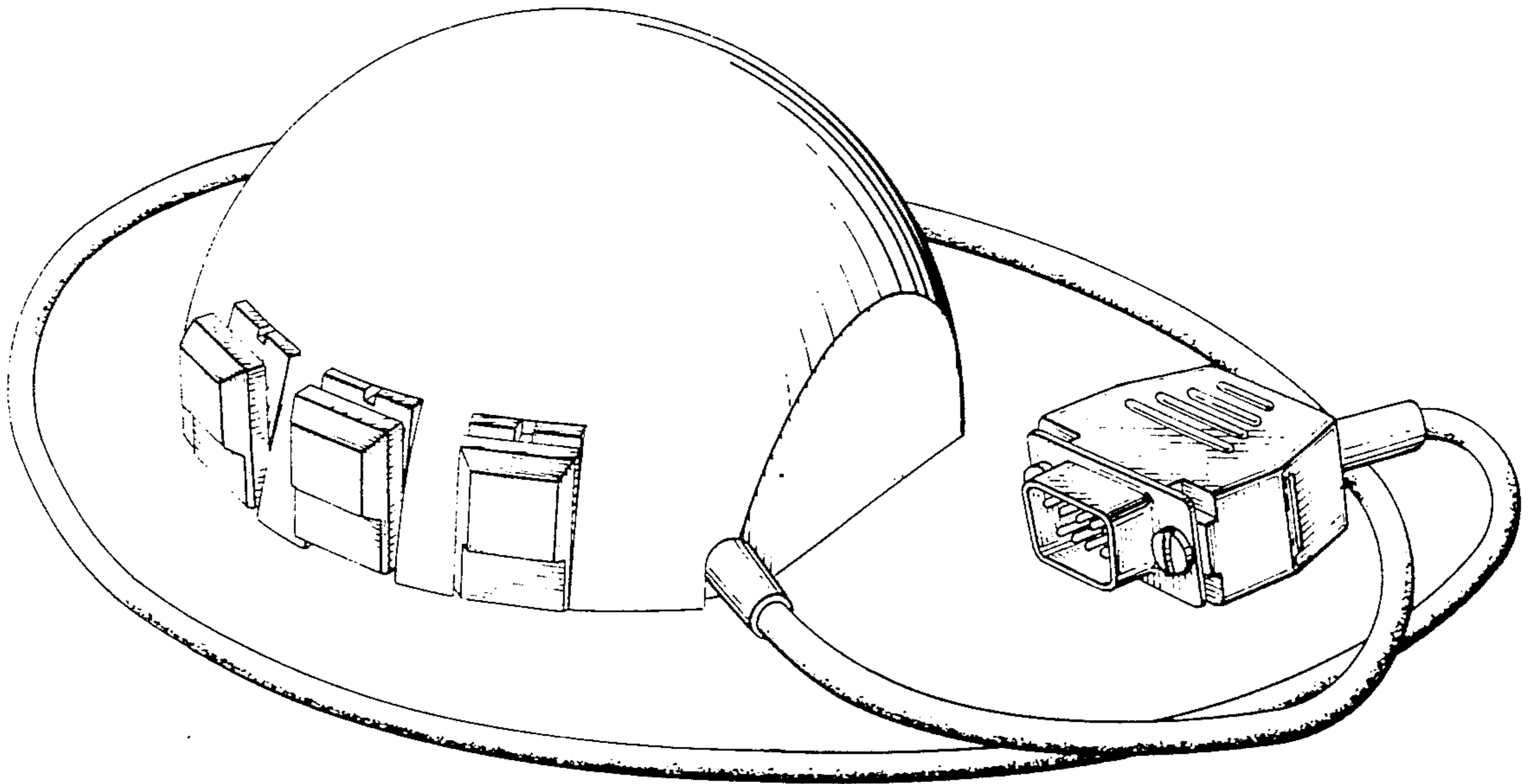


FIG. 2

FIG 3

