

[54] AUTOMATIC TELLER MACHINE

[75] Inventor: Yoshiaki Nishida, Tokyo, Japan

[73] Assignee: Tokyo Shibaura Denki Kabushiki Kaisha, Japan

[**] Term: 14 Years

[21] Appl. No.: 524,554

[22] Filed: Aug. 19, 1983

[30] Foreign Application Priority Data

Mar. 30, 1983 [JP] Japan 58-12760

[52] U.S. Cl. D99/28

[58] Field of Search D99/28, 43, 99; D14/100, 102, 105, 106, 115; 209/534; 186/37; 109/10, 24.1, 66, 19; 232/1 D, 1 R

[56] References Cited

U.S. PATENT DOCUMENTS

- D. 245,024 7/1977 Hermann D99/28
- D. 249,900 10/1978 Lee D99/28
- 3,943,335 3/1976 Kinker et al. 235/379
- 4,423,313 12/1983 Tanigaki 235/379
- 4,434,359 2/1984 Watanabe 235/381 X

FOREIGN PATENT DOCUMENTS

94460 7/1981 Japan 235/379

OTHER PUBLICATIONS

Sweet's Arch. Catalog, 1976, 11.1 Di, p. 4, Automatic Teller, top, left corner.

Primary Examiner—Bernard Ansher
Assistant Examiner—Terry Pfeffer
Attorney, Agent, or Firm—Finnegan, Henderson, Farabow, Garrett & Dunner

[57] CLAIM

The ornamental design for an automatic teller machine, substantially as shown.

DESCRIPTION

FIG. 1 is a front and right side perspective view of an automatic teller machine showing my new design; FIG. 2 is a front elevational view thereof; FIG. 3 is a right side elevational view thereof; FIG. 4 is a left side elevational view thereof; FIG. 5 is a rear elevational view thereof; FIG. 6 is a top plan view thereof; and FIG. 7 is a bottom plan view thereof.




FIG. 2

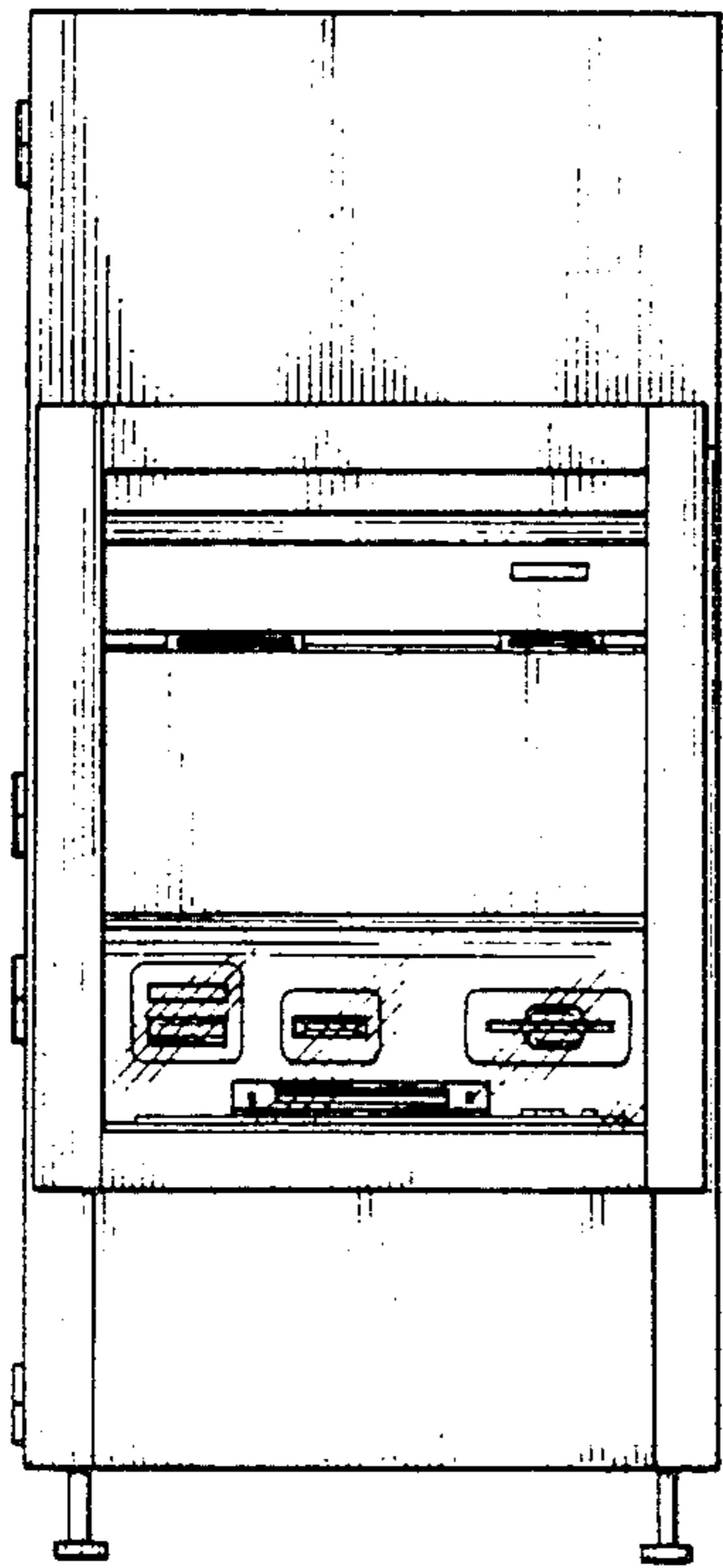


FIG. 1




FIG. 3

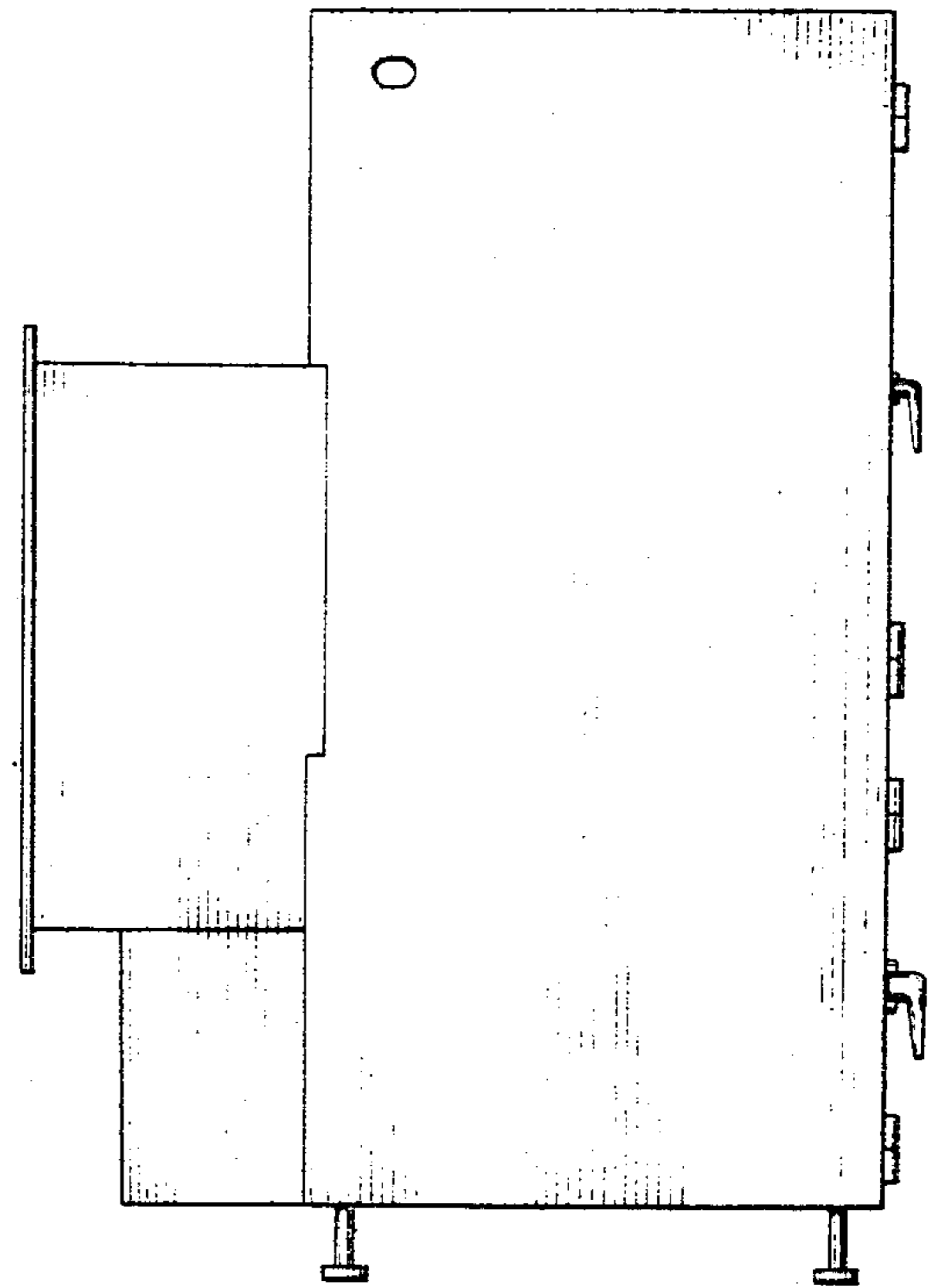


FIG. 4

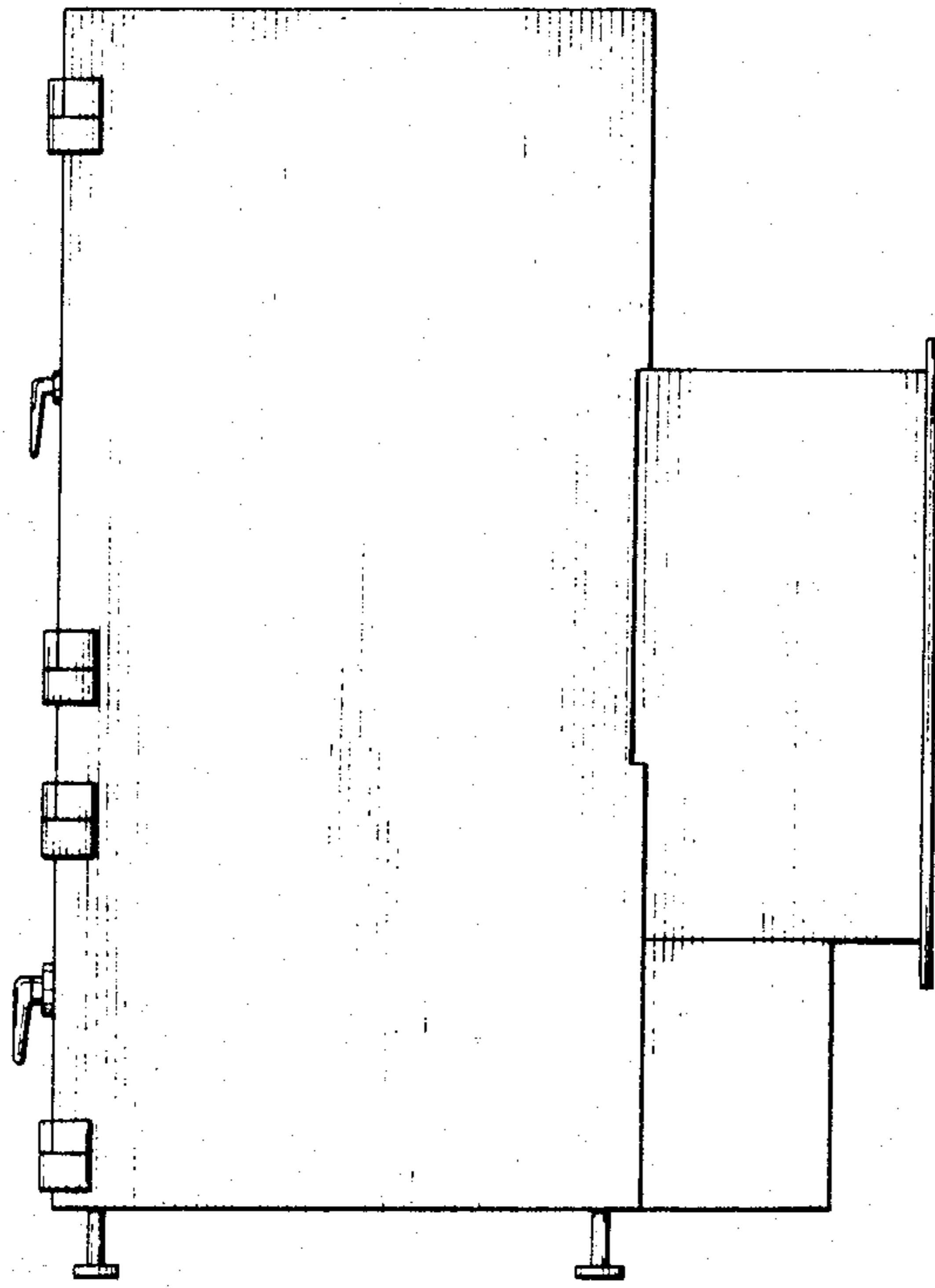


FIG. 5

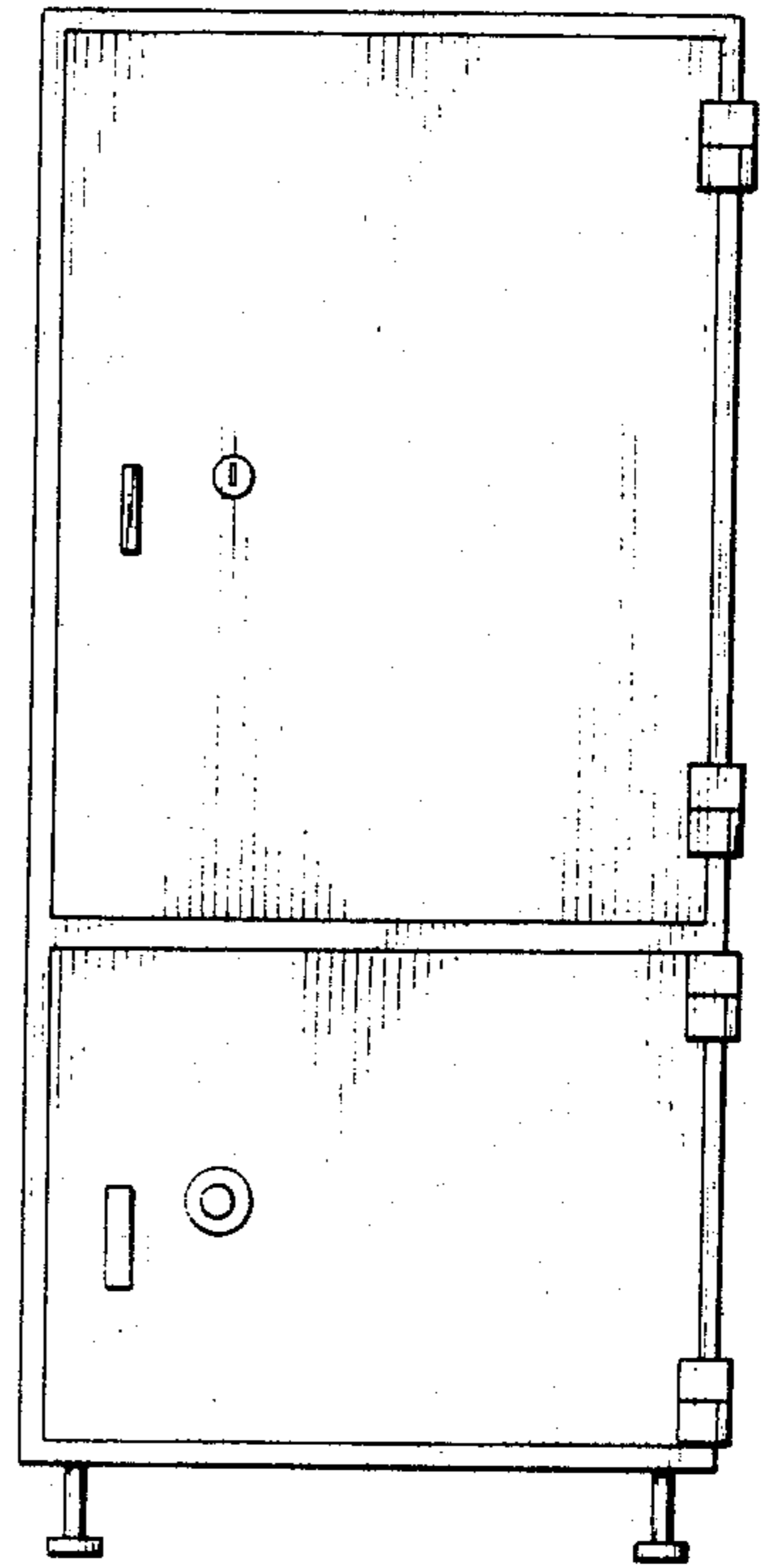


FIG. 6




FIG. 7

