

[54] **ELECTRONIC CALCULATOR WITH
PRINTER**

[75] **Inventor: Noriko Takahashi, Osaka, Japan**

[73] **Assignee: Sharp Corporation, Osaka, Japan**

[**] **Term: 14 Years**

[21] **Appl. No.: 496,119**

[22] **Filed: May 19, 1983**

[30] **Foreign Application Priority Data**

Nov. 25, 1982 [JP] Japan 57-53257
[52] **U.S. Cl.** **D18/7; D18/2**
[58] **Field of Search** **D18/2, 7, 8, 11, 12,**
D18/13; D14/100, 107, 111, 114, 115;
364/706-710; 200/5 A

[56] **References Cited**

U.S. PATENT DOCUMENTS

D. 228,190 8/1973 Link D18/7
D. 249,390 9/1978 Ohie D18/7
D. 257,990 1/1981 Hirata et al. D18/7
D. 259,349 5/1981 Hirata et al. D18/7


Primary Examiner—Louis S. Zarfes
Attorney, Agent, or Firm—Flehr, Hohbach, Test,
Albritton & Herbert


[57] **CLAIM**

The ornamental design for an electronic calculator with printer, as shown and described.


DESCRIPTION

FIG. 1 is a perspective view of an electronic calculator with printer showing my new design;
FIG. 2 is a top plan view thereof;
FIG. 3 is a bottom plan view thereof;
FIG. 4 is a front elevational view thereof;
FIG. 5 is a rear elevational view thereof;
FIG. 6 is a right side elevational view thereof; and
FIG. 7 is a left side elevational view thereof.







FIG_1



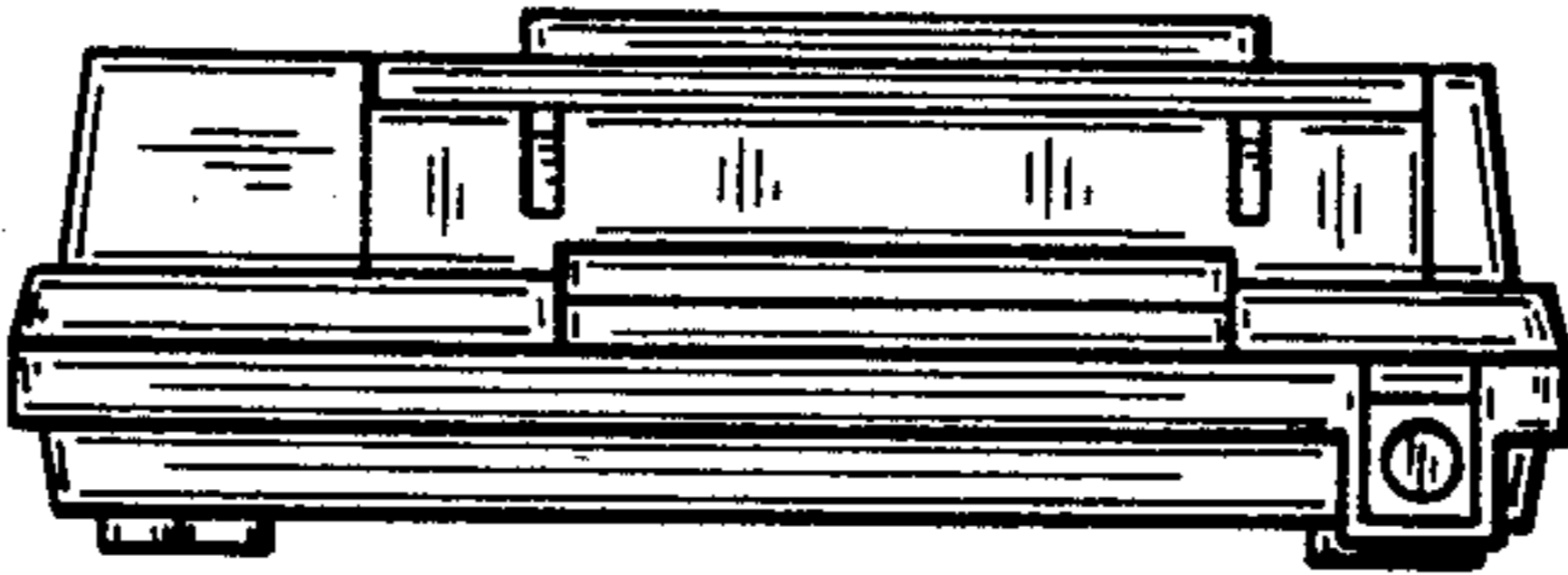
FIG_3



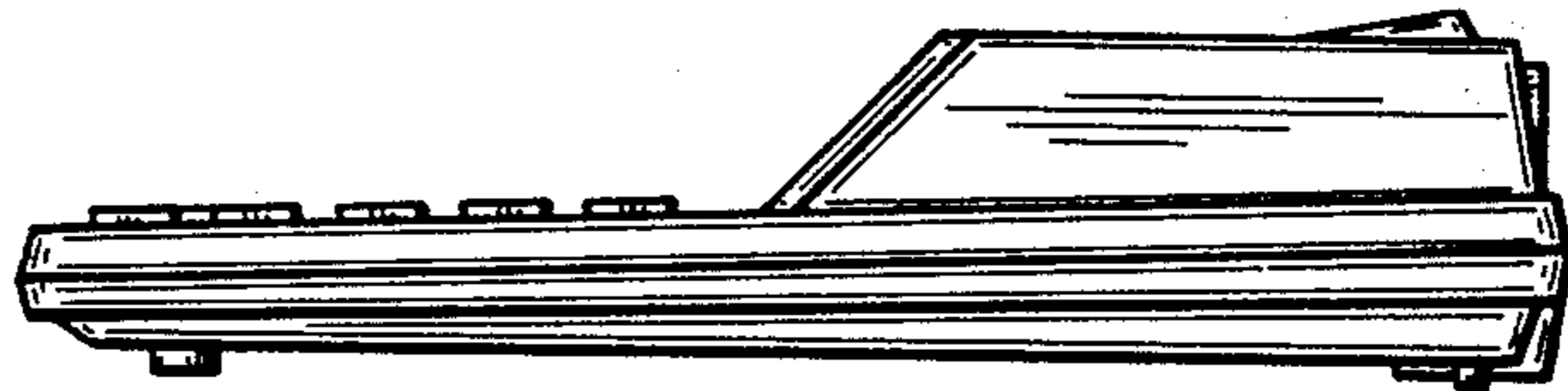
FIG_2



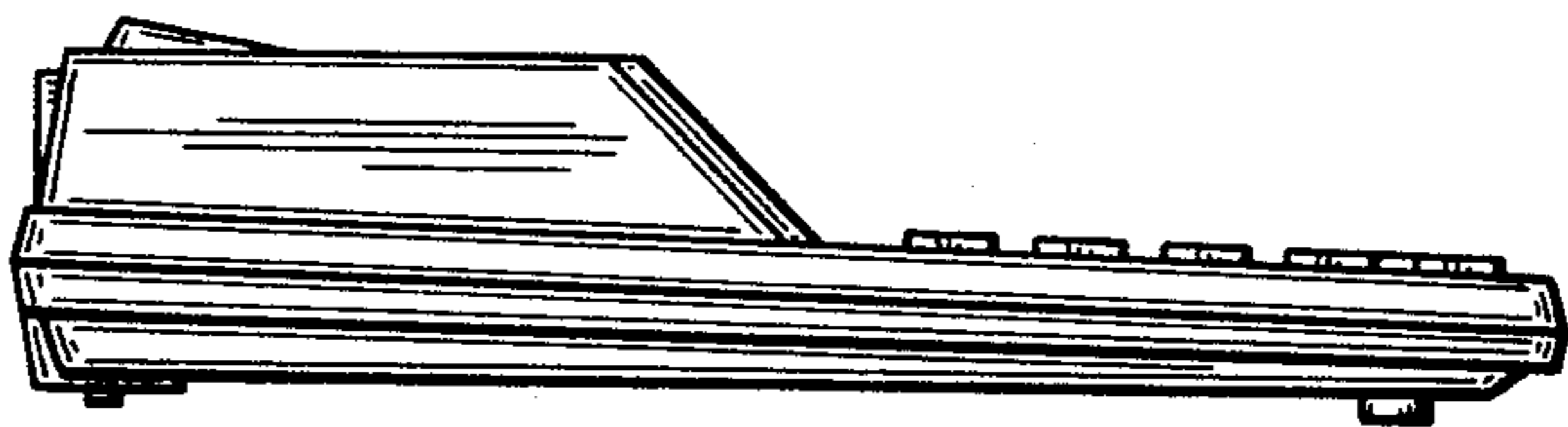
FIG_4



FIG_5



FIG_6



FIG_7