

[54] CONTROL SYSTEM MODULE FOR MOUNTING IN A CONTROL PANEL

[75] Inventors: Thomas R. Bean, Concord Township; Edward F. Stockmaster, Mentor; George S. Whaley, Eastlake, all of Ohio

[73] Assignee: The Babcock & Wilcox Company, New Orleans, La.

[**] Term: 14 Years

[21] Appl. No.: 258,982

[22] Filed: Apr. 30, 1981

[51] Int. Cl. D13-03

[52] U.S. Cl. D13/12; D13/41

[58] Field of Search D13/12, 32, 40, 41; D14/100, 102, 103, 106, 107, 114, 115; 361/331, 332, 334, 346, 380, 381, 384, 390-394, 399; 174/50, 52

[56] References Cited

U.S. PATENT DOCUMENTS

- D. 159,007 6/1950 Schraig D13/35
- 3,573,558 4/1971 Babcock 361/399

3,758,716 9/1973 James et al. 361/391 X

FOREIGN PATENT DOCUMENTS

1188372 4/1970 United Kingdom 361/394

Primary Examiner—Susan J. Lucas
Attorney, Agent, or Firm—Vytas R. Matas; Robert J. Edwards

[57] CLAIM

The ornamental design for a control system module for mounting in a control panel, as shown and described.

DESCRIPTION

FIG. 1 is a front perspective view of a control system module for mounting in a control panel showing our new design;

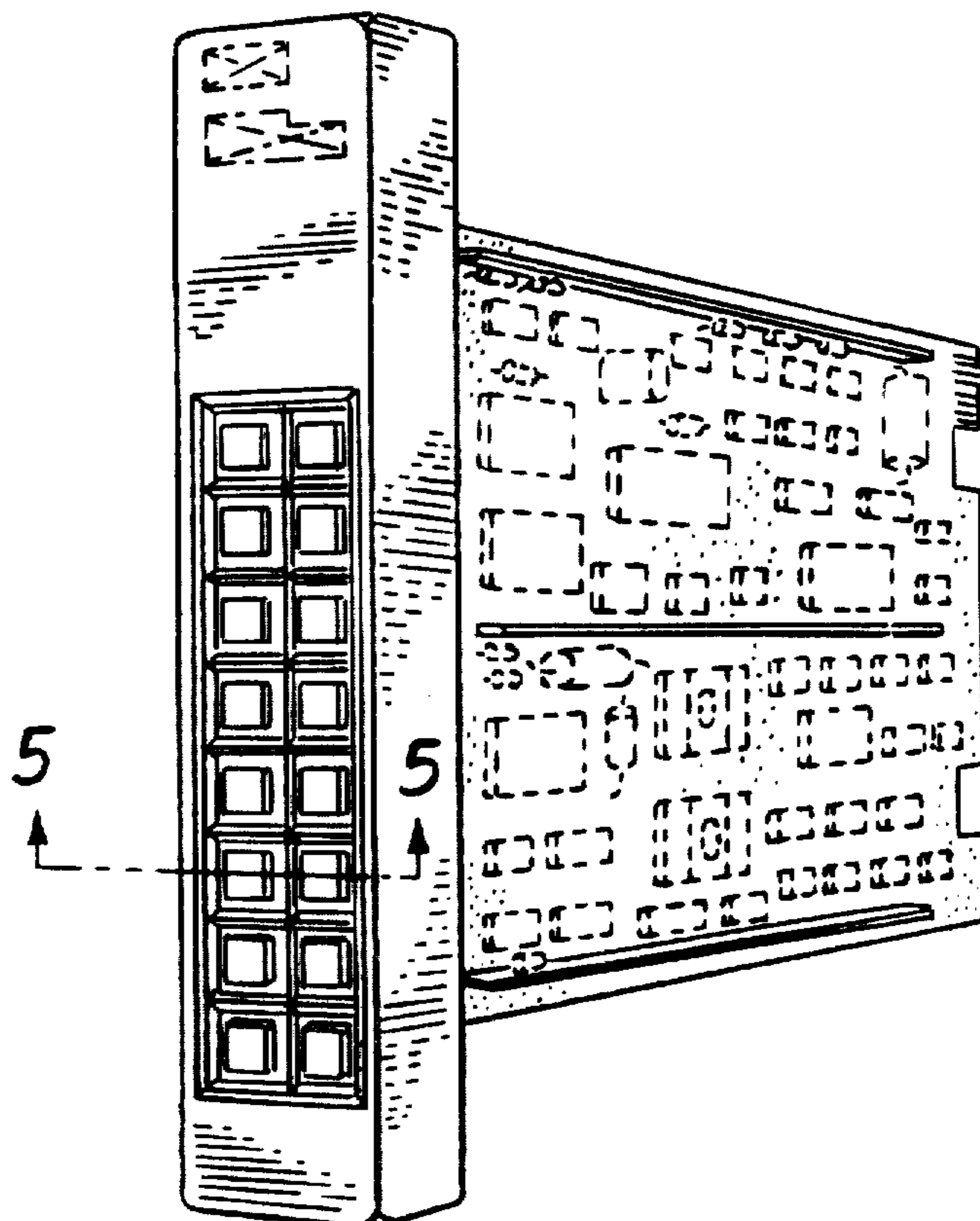
FIG. 2 is a right side elevational view thereof on a reduced scale;

FIG. 3 is a left side elevational view thereof on a reduced scale;

FIG. 4 is a bottom perspective view thereof on a reduced scale.

FIG. 5 is an enlarged fragmentary cross-sectional view taken on line 5-5 of FIG. 1.

The broken lines are shown for illustrative purposes only.



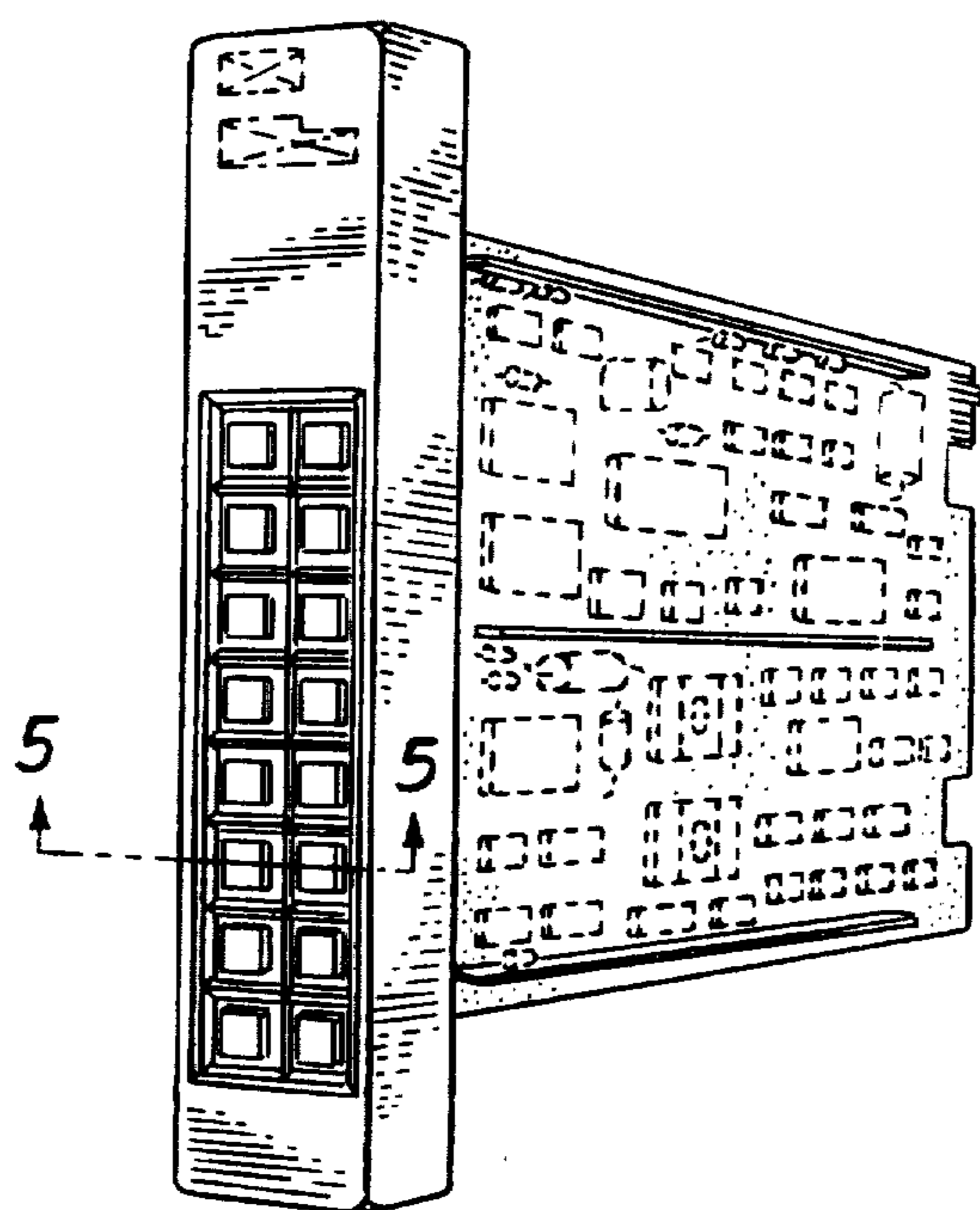


FIG. 1

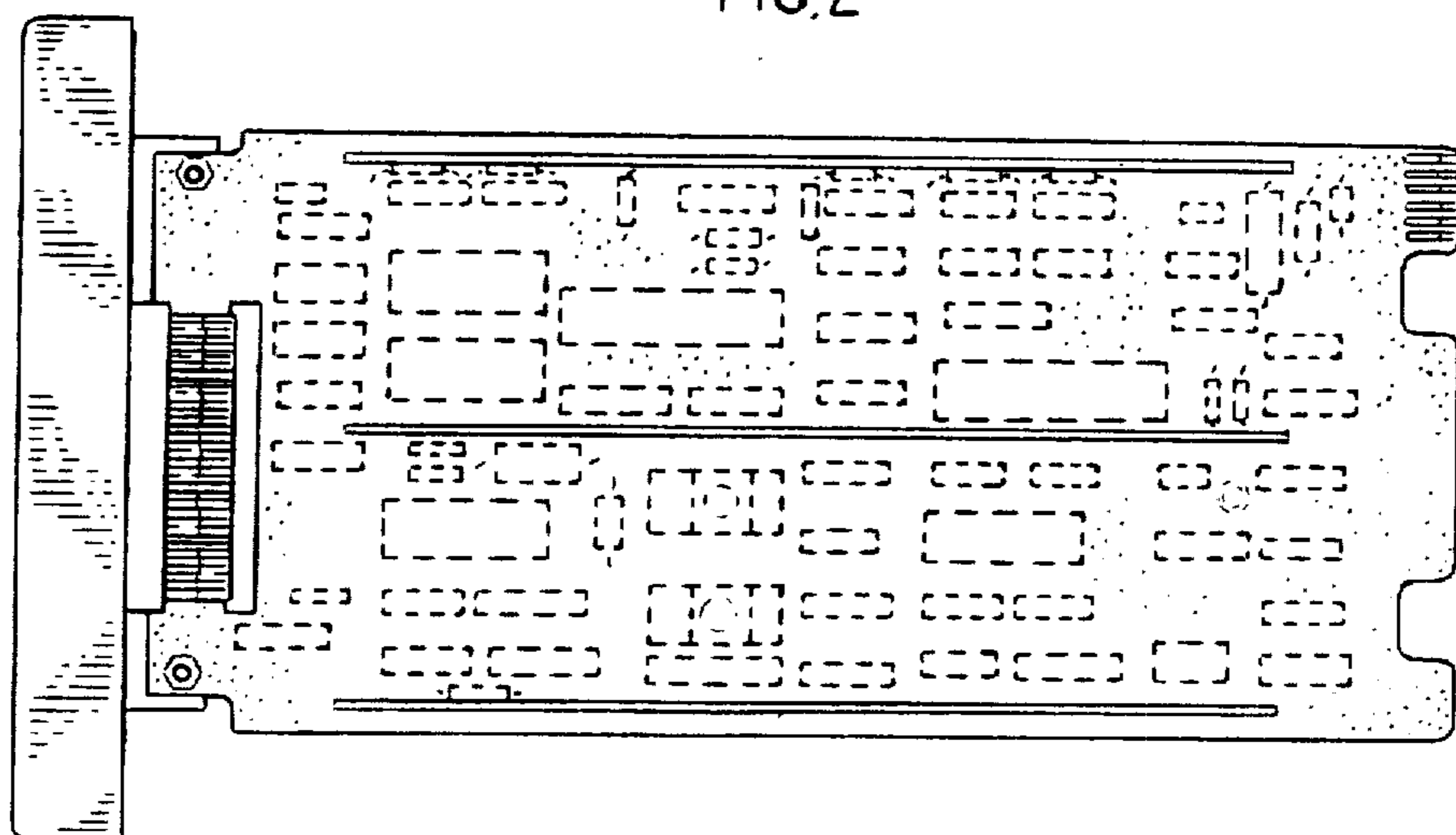


FIG. 2

FIG. 3




FIG. 4

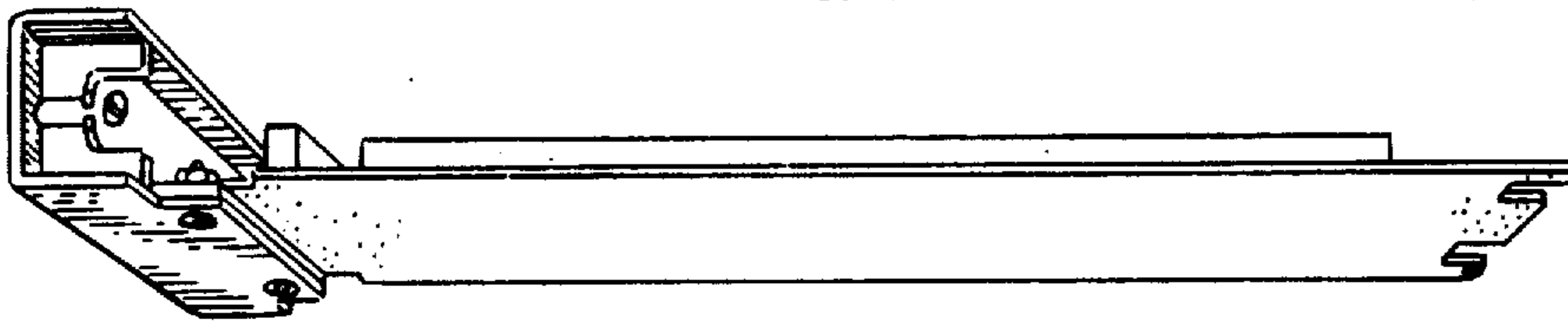


FIG. 5