

[54] SQUASH RACKET

[75] Inventors: Harleston J. Hall, Jr., Princeton; Drew J. Yuhas, Pennington; Frank J. Duggan, Trenton; Thomas Johnson, Hopewell, all of N.J.

[73] Assignee: AMF Incorporated, White Plains, N.Y.

[**] Term: 14 Years

[21] Appl. No.: 304,714

[22] Filed: Sep. 23, 1981

[51] Int. Cl. D21-02

[52] U.S. Cl. D21/212

[58] Field of Search D21/212; 273/73 R, 73 H

[56] References Cited

U.S. PATENT DOCUMENTS

- D. 222,023 9/1971 Latham et al. D21/212
- 3,702,701 11/1972 Vaughn et al. 273/73 H

OTHER PUBLICATIONS

Spalding 1973, Cat., p. 68, Squash Racket, upper right. The Sporting Goods Dealer, Feb. 1976, p. 100, Araya Racket.

Primary Examiner—Melvin B. Feifer
Attorney, Agent, or Firm—R. Gale Rhodes, Jr.

[57] CLAIM

The ornamental design for a squash racket, as shown and described.

DESCRIPTION

FIG. 1 is a plan view of a squash racket with the strings omitted for ease of illustration showing our new design; FIG. 2 is a side view of the embodiment of FIG. 1; FIG. 3 is a top view of the embodiment of FIG. 1; FIG. 4 is a bottom view of the embodiment of FIG. 1; FIG. 5 is a plan view of the squash racket complete with strings showing a new design; FIG. 6 is a side view of the embodiment of FIG. 5; FIG. 7 is a top view of the embodiment of FIG. 5; and FIG. 8 is a bottom view of the embodiment of FIG. 5.

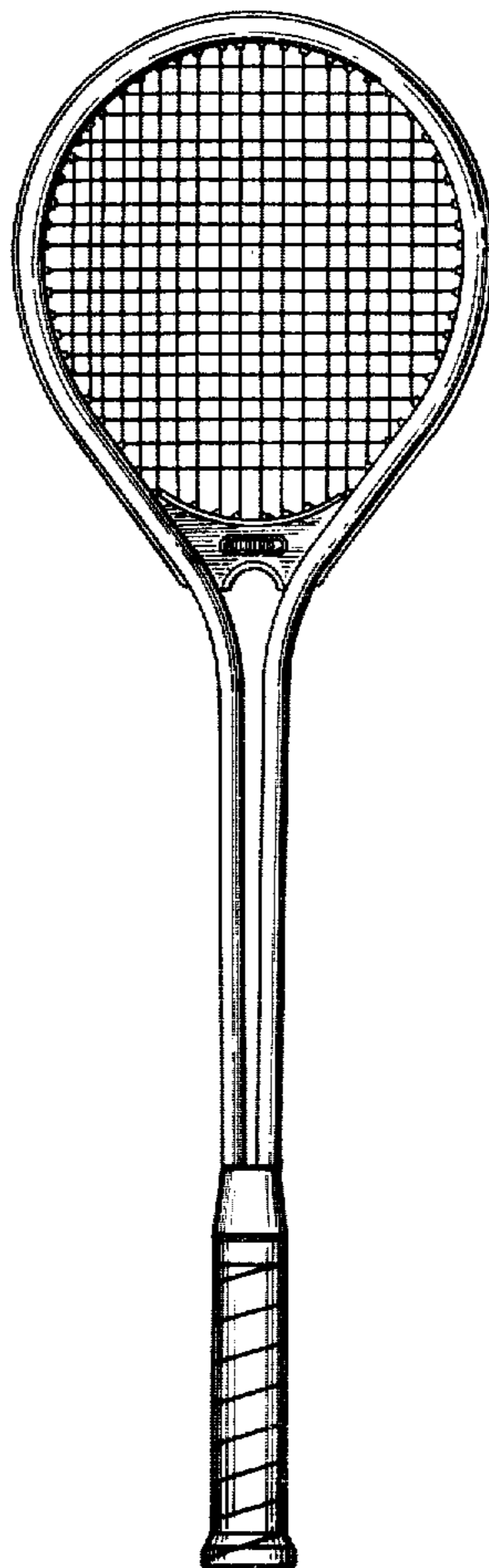


FIG. 1

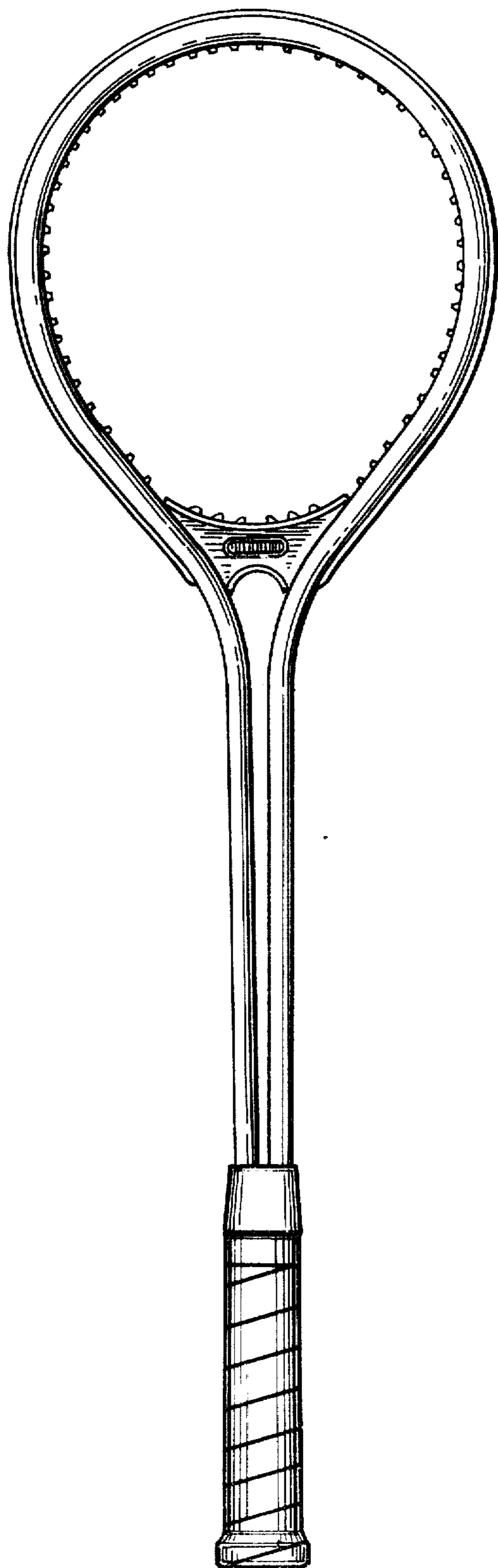


FIG. 2

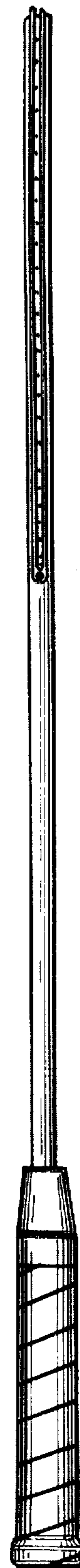


FIG. 3

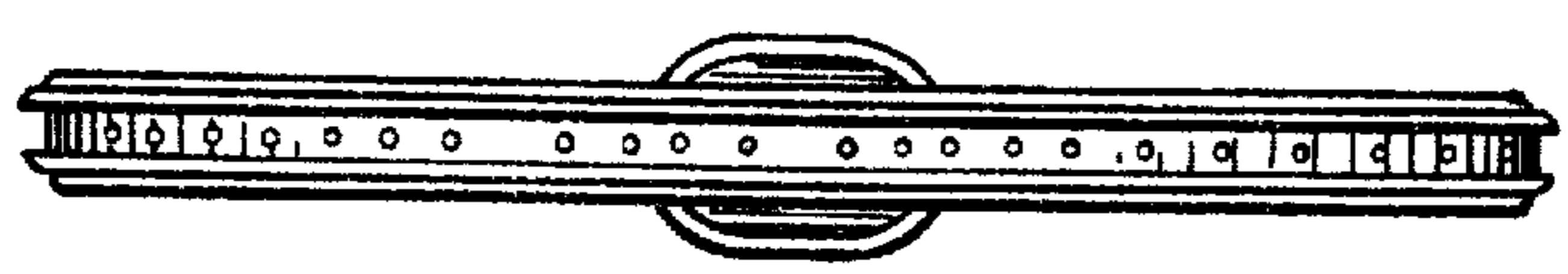


FIG. 4



FIG. 7



FIG. 8



FIG. 5

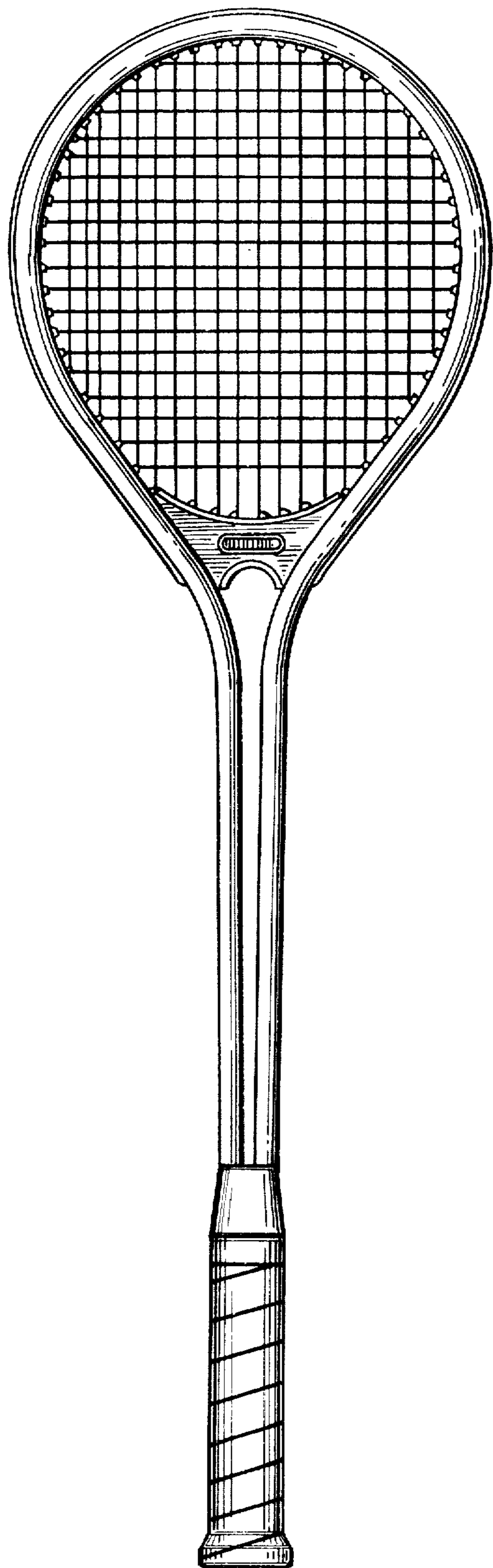


FIG. 6

