

[54] PIPE CUTTER

[75] Inventor: Osamu Muromoto, Neyagawa, Japan

[73] Assignee: Muromoto Tekko Kabushiki Kaisha, Japan

[\*\*] Term: 14 Years

[21] Appl. No.: 194,912

[22] Filed: Oct. 7, 1980

[30] Foreign Application Priority Data

May 29, 1980 [JP] Japan ..... 55-21274

[51] Int. Cl. .... D8-03

[52] U.S. Cl. .... D8/60

[58] Field of Search ..... 30/92, 190, 250, 251, 30/193; D8/14, 60, 52

[56] References Cited

U.S. PATENT DOCUMENTS

D. 169,114 3/1953 Thober ..... D8/60 X

D. 239,498	4/1976	Wiener	.....	D8/52
D. 245,751	9/1977	Wiener	.....	D8/52
4,079,513	3/1978	Harrison	.....	30/193
4,176,450	12/1979	Muromoto	.....	30/92

Primary Examiner—Robert C. Spangler  
Attorney, Agent, or Firm—Hill, Van Santen, Steadman, Chiara & Simpson

[57] CLAIM

The ornamental design for a pipe cutter, substantially as shown.

DESCRIPTION

FIG. 1 is a plan view of a pipe cutter showing my new design;  
FIG. 2 is a front elevational view;  
FIG. 3 is a rear elevational view;  
FIG. 4 is a plan view showing the side opposite that seen in FIG. 2;  
FIG. 5 is a top plan view;  
FIG. 6 is a bottom plan view thereof; and  
FIG. 7 is a plan view showing the pipe cutter in a closed position.

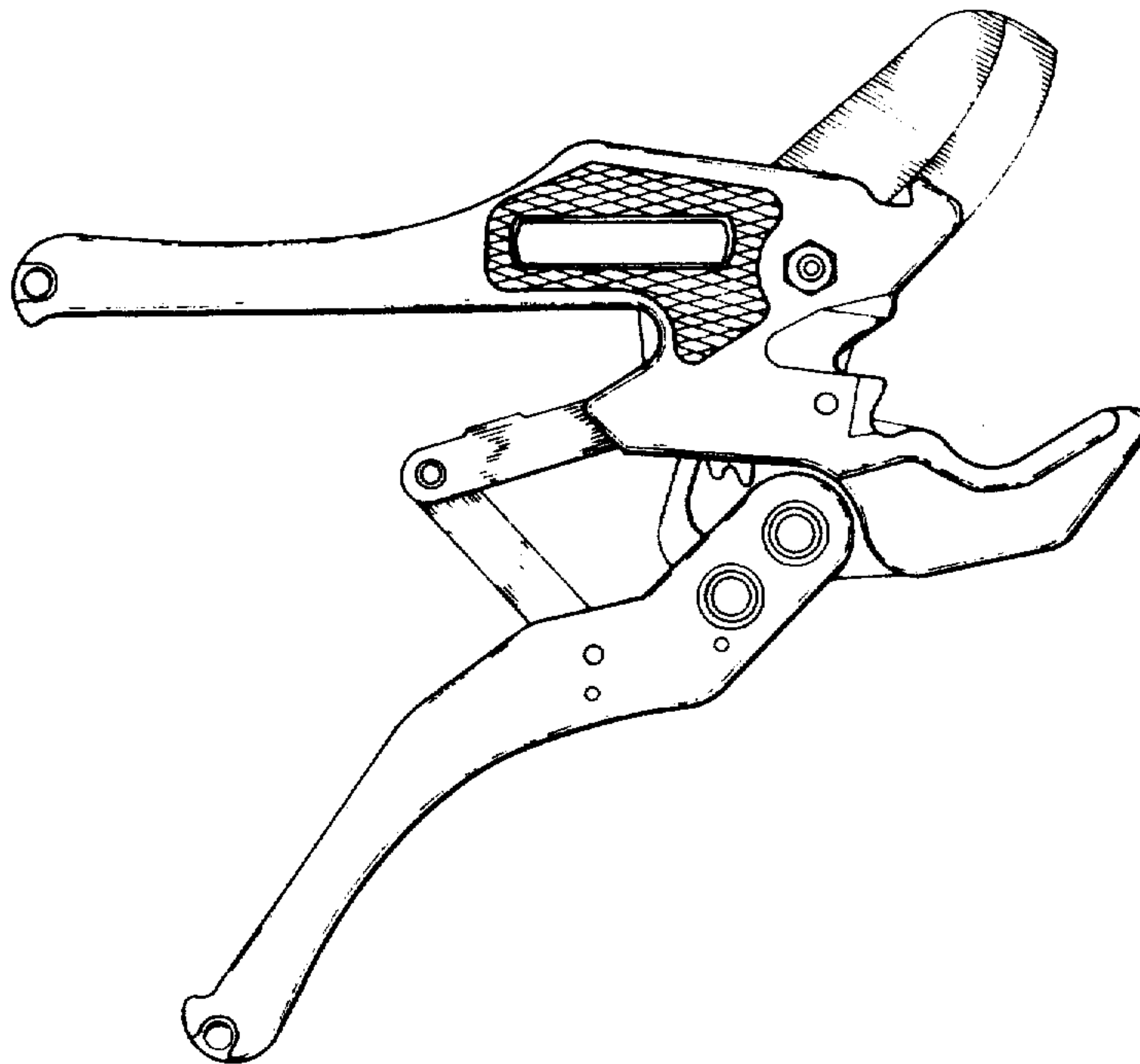


FIG. 1

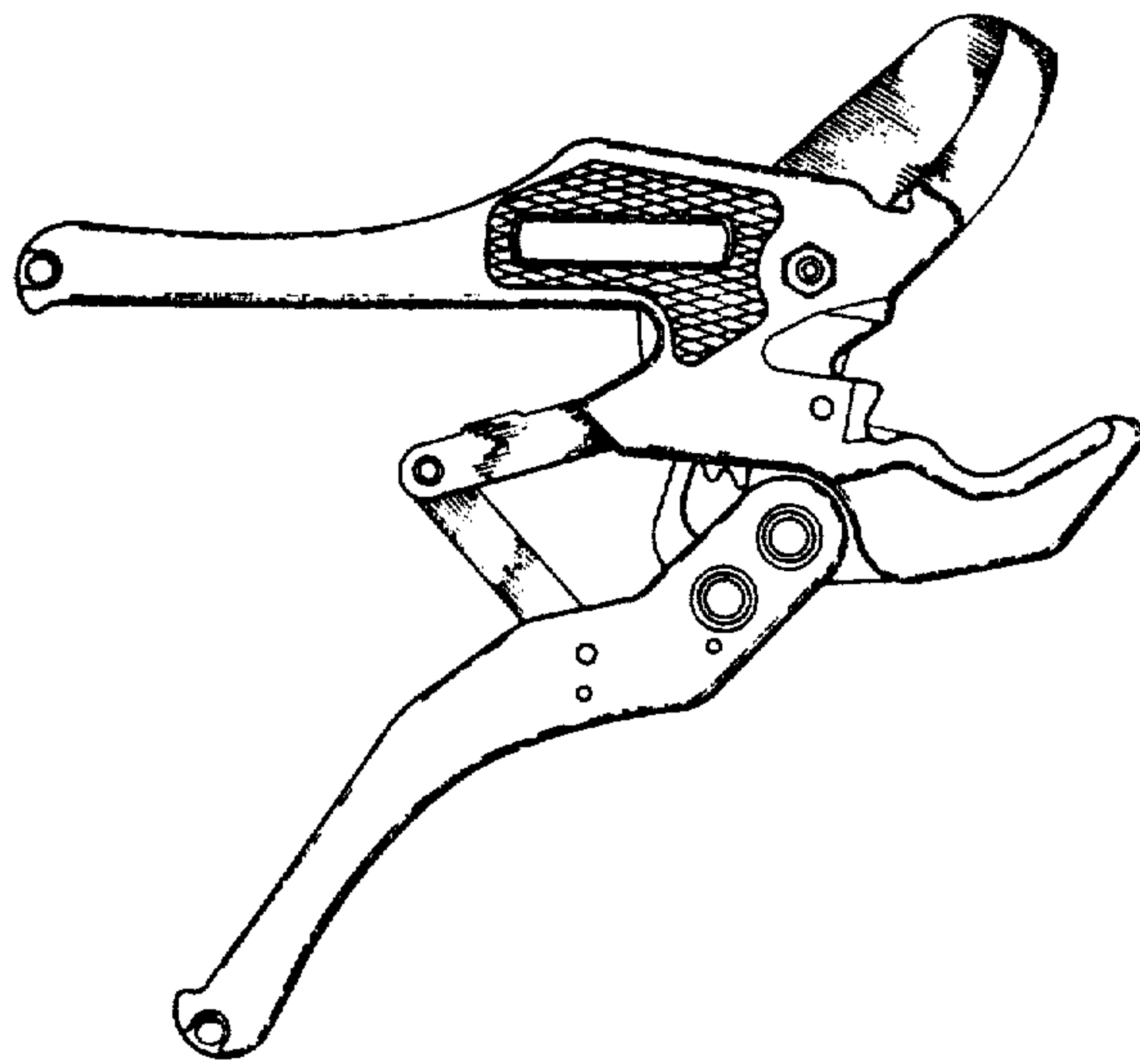


FIG. 2



FIG. 3

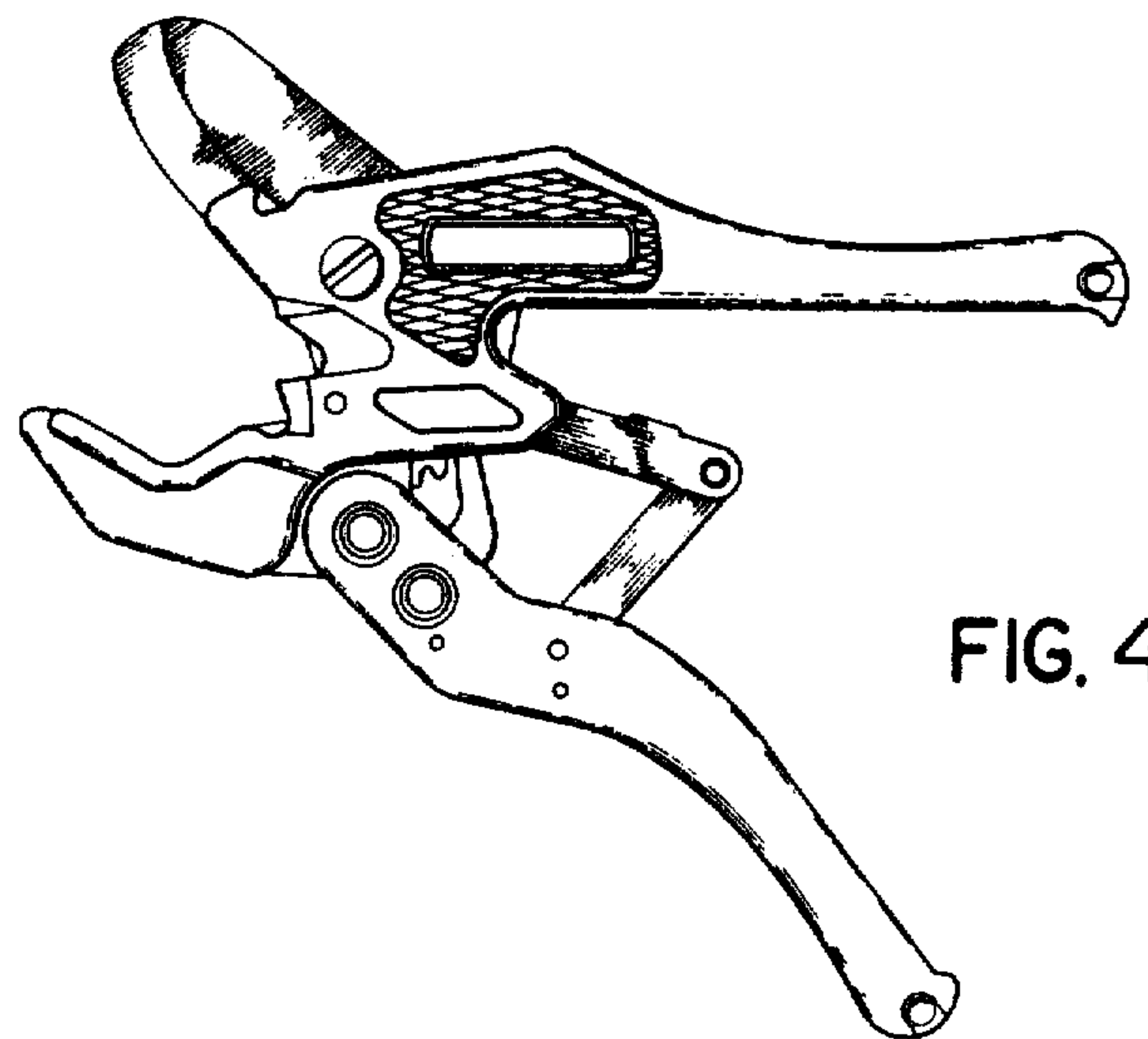


FIG. 4

FIG. 5



FIG. 6



FIG. 7

