

[54] **PHYSIOTHERAPEUTIC APPLIANCE  
ROLLER**

[75] Inventor: **Desmond K. Shiu**, Allston, Mass.

[73] Assignee: **Matrix International Industries, Inc.**,  
Boston, Mass.

[\*\*] Term: **14 Years**

[21] Appl. No.: **130,510**

[22] Filed: **Mar. 14, 1980**

[51] Int. Cl. .... **D24—04; D28—03**

[52] U.S. Cl. .... **D24/36; D21/197**

[58] Field of Search ..... **D21/197, 198; D24/36,  
D24/99; 272/96; 128/69, 57, 36, 24.3**

[56] **References Cited**

**U.S. PATENT DOCUMENTS**

D. 152,951	3/1949	Eldredge	272/96 X
D. 253,373	11/1979	Celeste	D24/36
D. 256,503	8/1980	Moustakas	D24/36
2,466,470	4/1949	Norris	128/57
3,705,579	12/1972	Morini	128/57
3,736,920	6/1973	Mathers	128/57
4,157,712	6/1979	Gaynor	128/57


*Primary Examiner*—Bernard Ansher

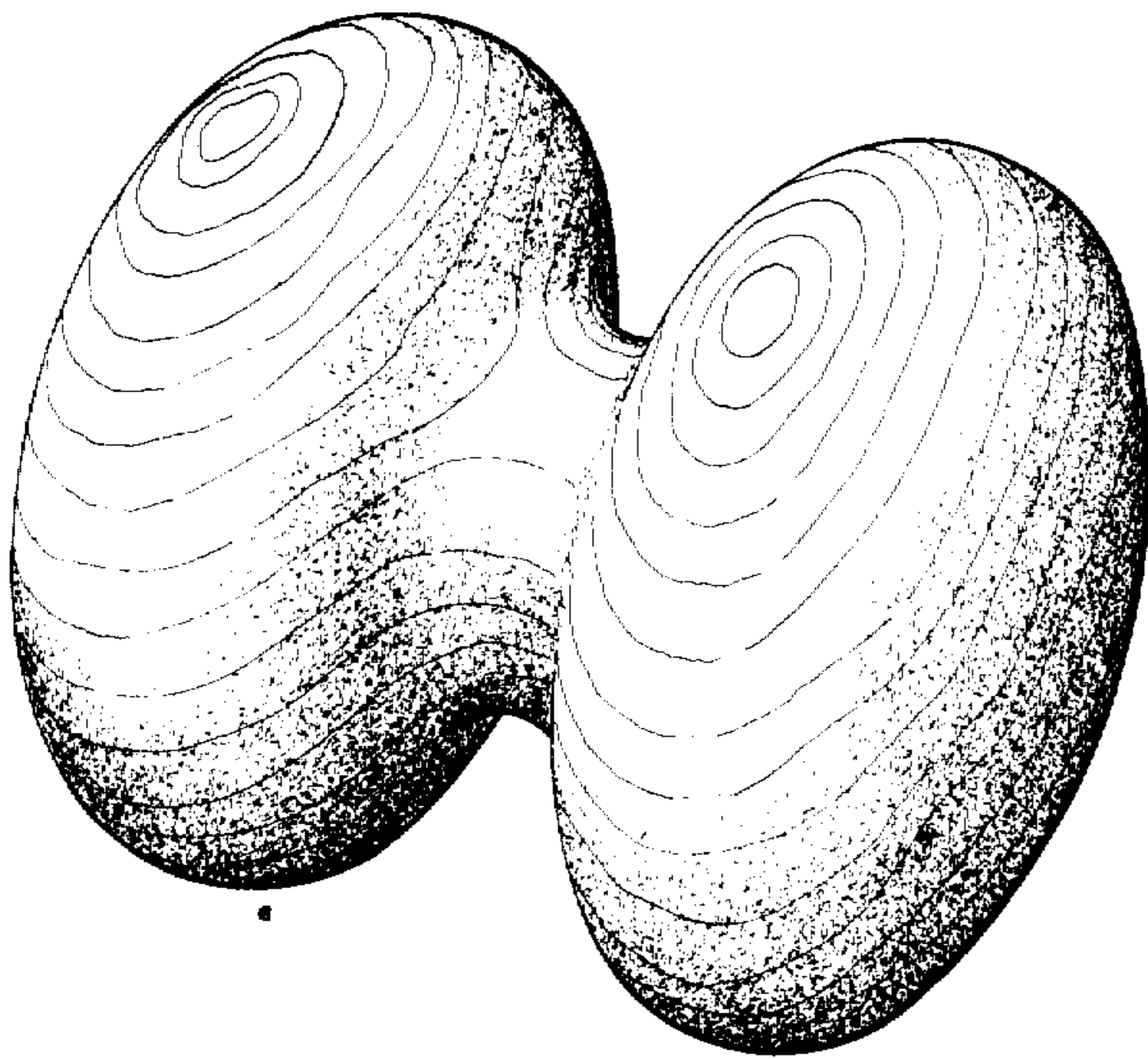
[57] **CLAIM**

The ornamental design for a physiotherapeutic appliance roller, as shown and described.

**DESCRIPTION**

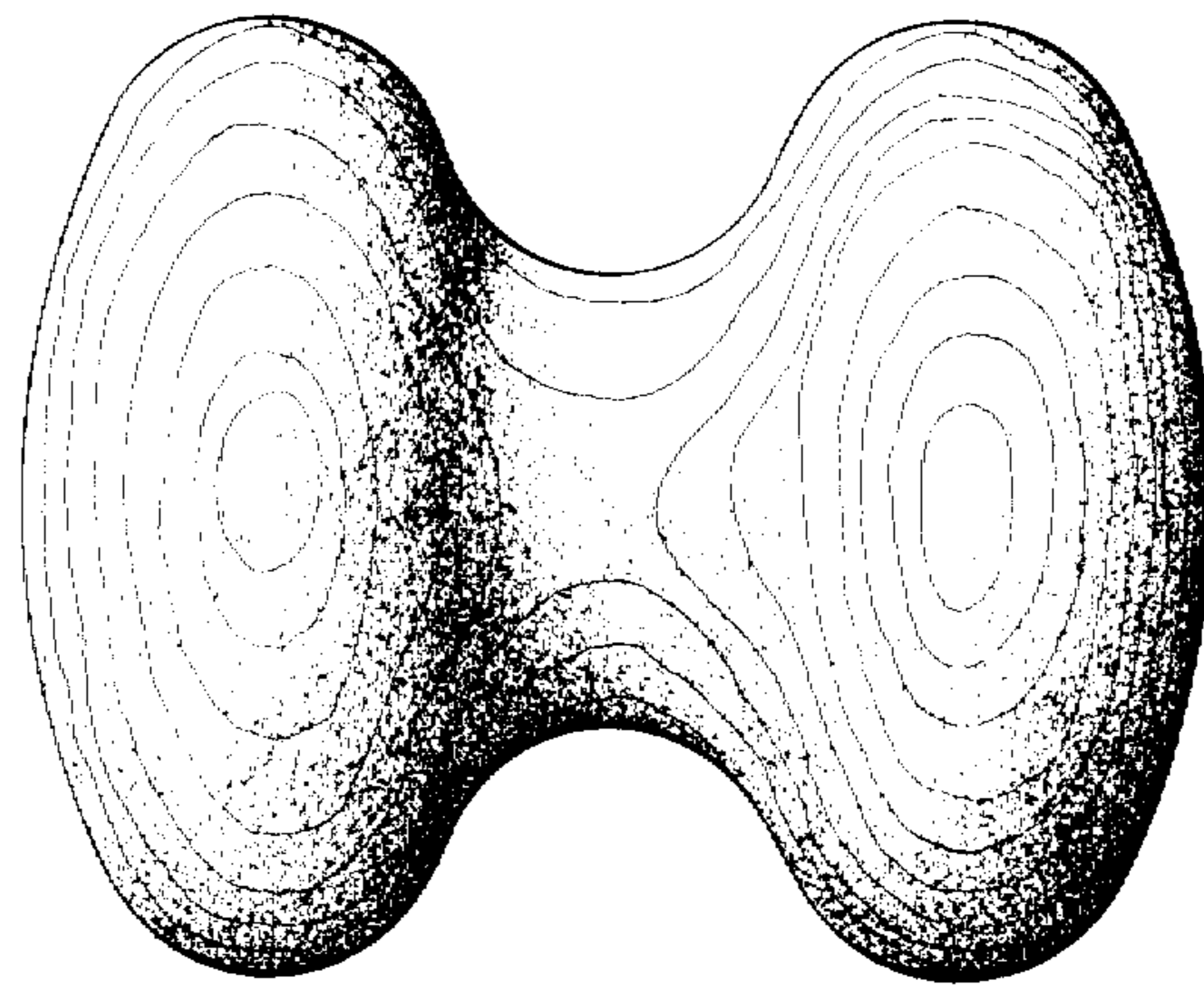
FIG. 1 is a perspective view of a physiotherapeutic appliance roller showing my new design; FIG. 2 is a side elevational view thereof, the roller being symmetrical about its axis; and FIG. 3 is an end view thereof, the opposite end being a mirror image thereof.





**FIG 1**

**FIG 2**



**FIG 3**

