

[54] **DECORATIVE WINDOW PANEL FOR DOORS**

[75] Inventor: **Lawrence R. Martinelli, Chicago, Ill.**

[73] Assignee: **United States Gypsum Company, Chicago, Ill.**

[**] Term: **14 Years**

[21] Appl. No.: **914,261**

[22] Filed: **Jun. 12, 1978**

[51] Int. Cl. **D25-01**

[52] U.S. Cl. **D25/72; D25/48; D25/52**

[58] Field of Search **D25/48, 52, 80, 87, D25/88, 89, 91, 92, 93, 94, 72; 404/42; D6/193; 52/311; 49/501**

[56] **References Cited**

U.S. PATENT DOCUMENTS

D. 33,669	12/1900	Cummings	D25/72 X
D. 33,670	12/1900	Cummings	D25/52
D. 165,878	2/1952	Schuttland	D25/72

D. 207,949	6/1967	Landsman	D25/52
D. 222,077	9/1971	Keller	D6/193

FOREIGN PATENT DOCUMENTS

12606 9/1971 Australia 52/311

Primary Examiner—A. Hugo Word
Attorney, Agent, or Firm—Glenn W. Ohlson; Samuel Kurlandsky; Robert H. Robinson

[57] **CLAIM**

The ornamental design for a decorative window panel for doors, substantially as shown and described.


DESCRIPTION

FIG. 1 is a front elevational view of a window panel for doors embodying my new design.

FIG. 2 is a top plan view of the new design.

FIG. 3 is a cross sectional view taken generally through the center of the window panel design as shown in FIG. 1.

FIG. 4 is a bottom elevational view of the new design. The front elevational view, shown in FIG. 1, of the new design for a window panel for doors is equally suitable to illustrate the rear elevational view of the panel.






Fig. 2




Fig. 1

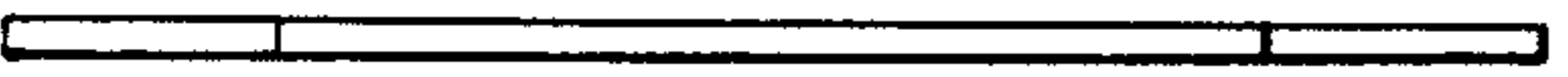


Fig. 4



Fig. 3