

[54] HOUSING FOR A WALL CLOCK

[76] Inventor: Jack V. Miller, 700 Auburn, Sierrre Madre, Calif. 91024

[\*\*] Term: 14 Years

[21] Appl. No.: 929,554

[22] Filed: Jul. 31, 1978

[51] Int. Cl. .... D10-01

[52] U.S. Cl. .... D10/1

[58] Field of Search ..... D10/1, 2, 15, 17, 21, D10/22, 23, 28, 29, 30-39, 122-128, 132; 58/53-56, 88 G, 88 R

[56] References Cited

U.S. PATENT DOCUMENTS

D. 69,193	1/1926	Whitehead	.....	D10/132
D. 70,202	5/1926	Whitehead	.....	D10/21
D. 96,474	8/1935	Ingraham	.....	D10/21
D. 98,249	1/1936	Goldblatt	.....	D10/132

D. 99,568	5/1936	Cohn	.....	D10/132
D. 103,760	3/1937	Brown	.....	D10/23 X
D. 112,607	12/1938	Kelley	.....	D10/30 X
D. 162,961	4/1951	Katz	.....	D10/132
D. 204,010	3/1966	Federman	.....	D10/32 X
D. 214,179	5/1969	Daher	.....	D10/21
D. 252,134	6/1979	Cook	.....	D10/21

Primary Examiner—Nelson C. Holtje  
Attorney, Agent, or Firm—Wagner & Bachand

[57] CLAIM

The ornamental design for housing for a wall clock, as shown and described.

DESCRIPTION

FIG. 1 is a front elevational view of a housing for a wall clock showing my new design;  
FIG. 2 is a left side elevational view thereof, the right side being a mirror image thereto;  
FIG. 3 is a top plan view thereof, the bottom plan being a mirror image thereto; and  
FIG. 4 is a rear elevational view thereof.

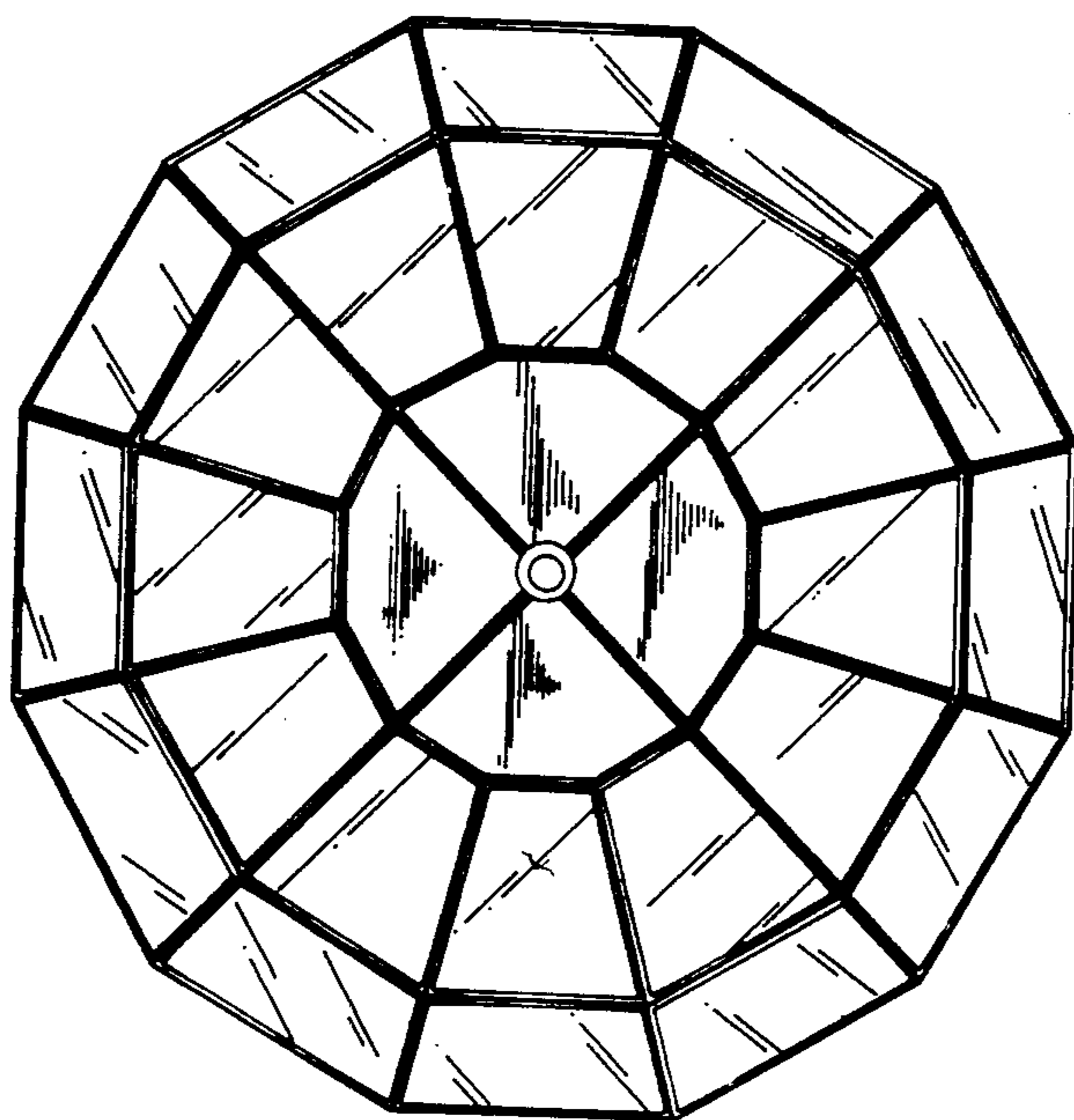


FIG. 1

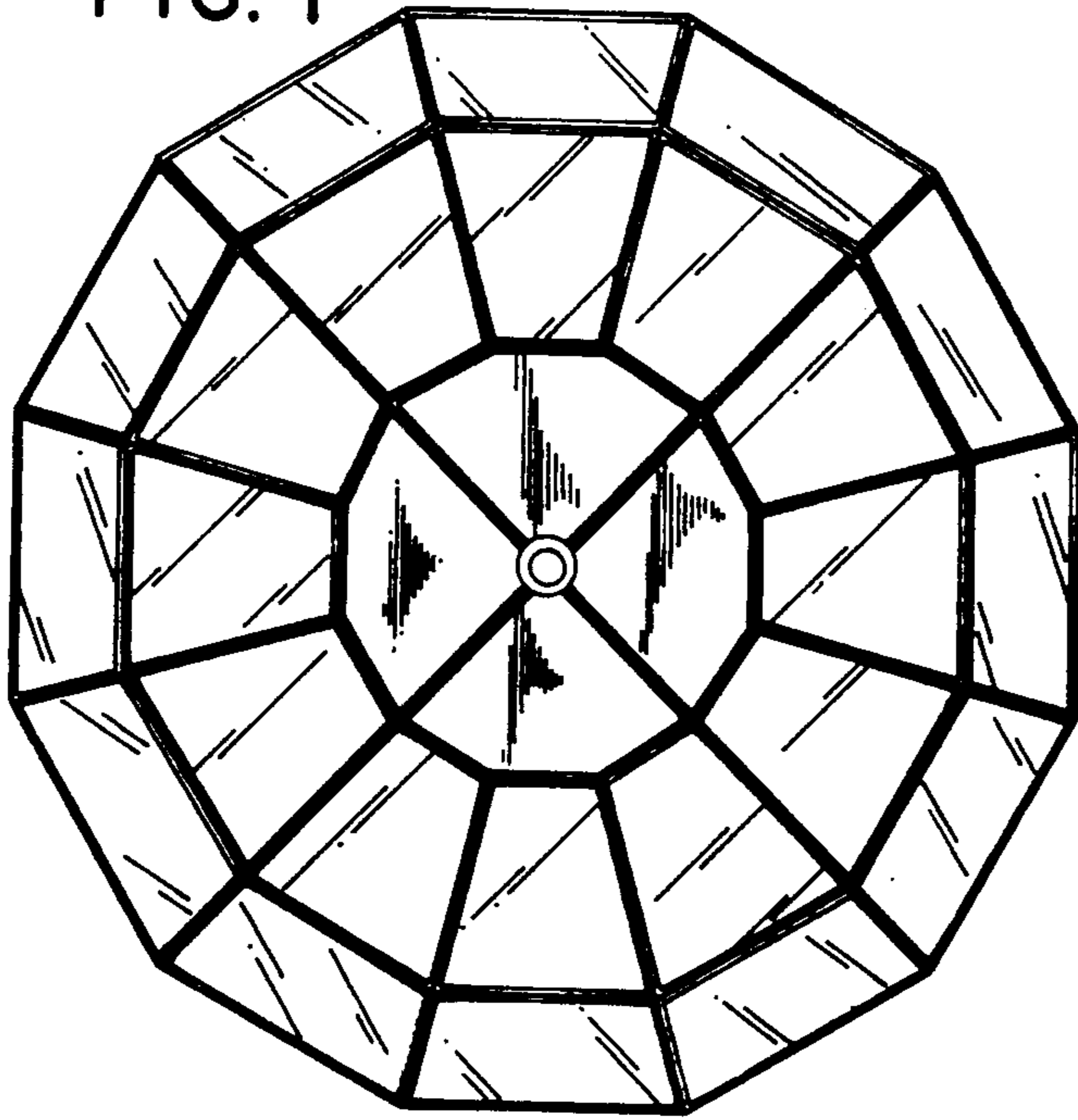


FIG. 2

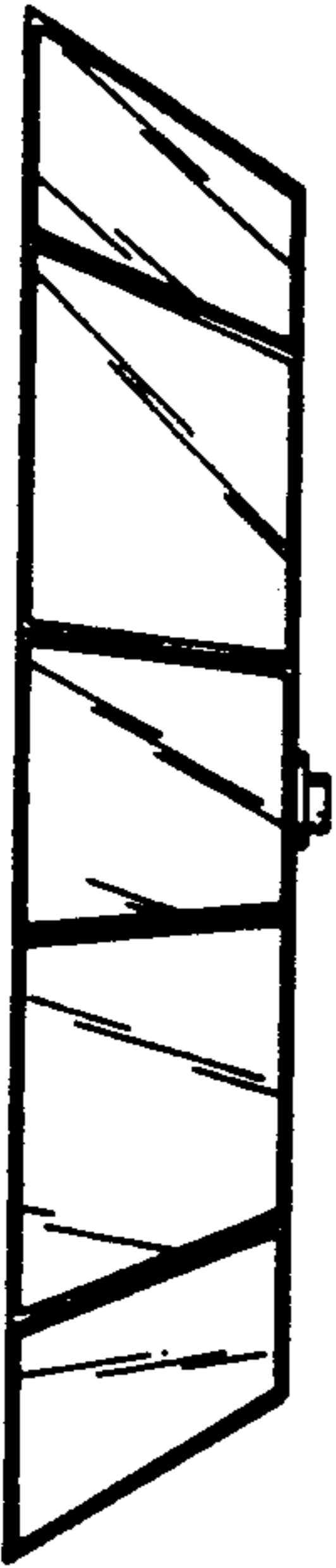


FIG. 3

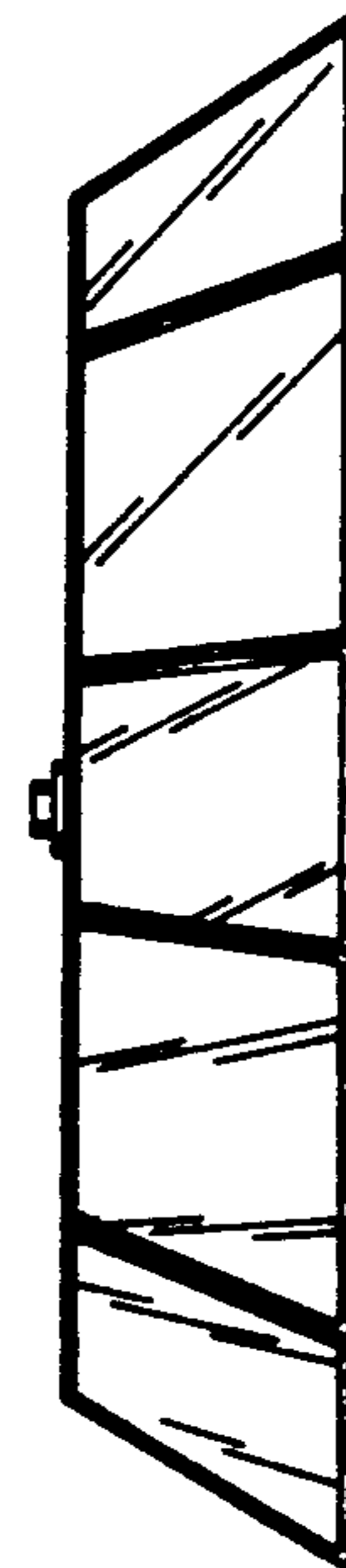


FIG. 4

