

[54] MICROWAVE OVEN

[75] Inventors: **Daisaku Mori; Yoichi Takahashi,**
both of Kouriyama; **Hanji Takahashi,**
Toyonaka, all of Japan

[73] Assignee: **Matsushita Electric Industrial Co.,**
Ltd., Kadoma, Japan

[**] Term: **14 Years**

[21] Appl. No.: **889,586**

[22] Filed: **Mar. 23, 1978**

[30] Foreign Application Priority Data

Oct. 4, 1977 [JP] Japan 52-39563

[51] Int. Cl. **D7-02**

[52] U.S. Cl. **D7/128**

[58] Field of Search **D7/128; 219/10.55, 385,**
219/386, 391, 392, 393, 399, 400; 99/324, 325,
326, 327, 330, 331, 339, 341; 216/1 R, 19 R, 273
R, 275 R, 275 E; 312/236

[56]

References Cited

U.S. PATENT DOCUMENTS

D. 248,606	7/1978	Mori et al.	D7/128
D. 249,623	9/1978	Kosako	D7/128
D. 249,996	10/1978	Suganoya et al.	D7/128
D. 251,406	3/1979	Yamamura et al.	D7/128

Primary Examiner—Catherine E. Kemper
Attorney, Agent, or Firm—Richard C. Sughrue

[57]

CLAIM

The ornamental design for a microwave oven, as shown.

DESCRIPTION

FIG. 1 is a front, top and right side perspective view of a microwave oven showing our new design; FIG. 2 is a rear, bottom and left side perspective view thereof; FIG. 3 is a top plan view thereof; and FIG. 4 is a right side elevational view thereof.




Fig. 1




Fig. 2

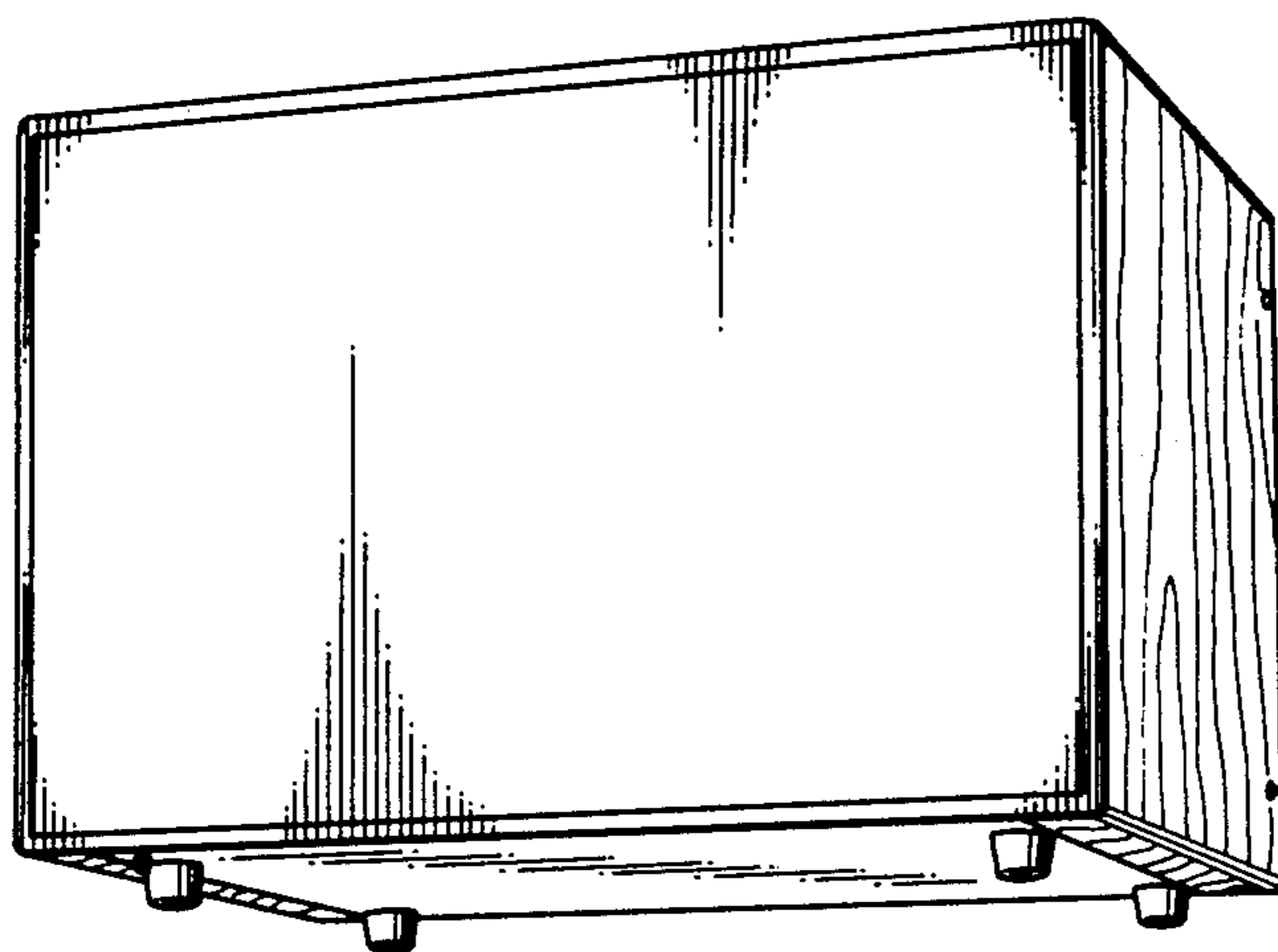


Fig. 3

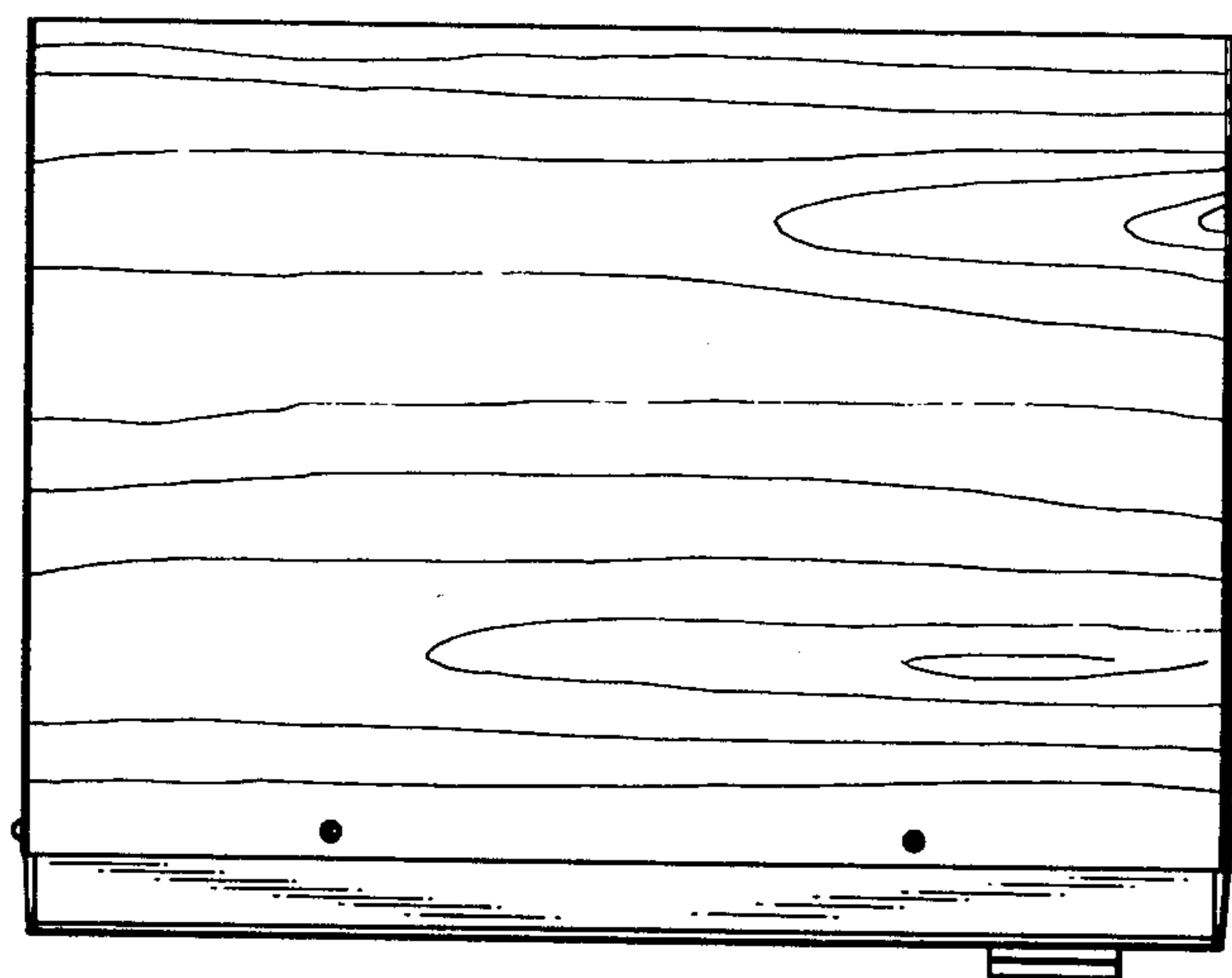


Fig. 4

