

[54] SPOON OR SIMILAR ARTICLE

[75] Inventor: Colin B. Richmond, II, Oneida, N.Y.

[73] Assignee: Oneida Ltd., Oneida, N.Y.

[\*\*] Term: 14 Years

[21] Appl. No.: 865,010

[22] Filed: Dec. 27, 1977

[51] Int. Cl. .... D7-03

[52] U.S. Cl. .... D7/137

[58] Field of Search ..... D7/138, 137, 150, 151, D7/152

[56] References Cited

U.S. PATENT DOCUMENTS

D. 39,342	6/1908	Clulee .....	D7/137
D. 40,424	1/1910	Strohhaker .....	D7/137
D. 202,653	10/1965	Perry .....	D7/137
D. 208,880	10/1967	Manderfield .....	D7/150
D. 210,910	4/1968	Perry .....	D7/137
D. 231,596	5/1974	Manderfield .....	D7/150
D. 236,068	7/1975	Lea .....	D7/137
D. 252,375	7/1979	Manderfield .....	D7/137

OTHER PUBLICATIONS

*Jewelers' Circular-Keystone Sterling Flatware Pattern Index*, 2nd. Edit., ©1970, p. 90, "Mediterranea" by Oneida, r. col.

*Jewelers' Circular-Keystone Sterling Flatware Pattern Index*, 2nd Edit., ©1970, p. 91, "Michelangelo" (1970), by Oneida, l. col.

*Primary Examiner*—Winifred E. Herrmann

*Attorney, Agent, or Firm*—Nims, Howes, Collison & Isner

[57] CLAIM

The ornamental design for a spoon or similar article, substantially as shown and described.

DESCRIPTION

FIG. 1 is a front view of a spoon showing my new design;

FIG. 2 is a rear view thereof;

FIG. 3 is a side view thereof, the undisclosed side being substantially identical with the side shown in FIG. 3;

FIG. 4 is an enlarged cross-section taken on line 4—4 of FIG. 1;

FIG. 5 is an enlarged cross-section taken on line 5—5 of FIG. 1.

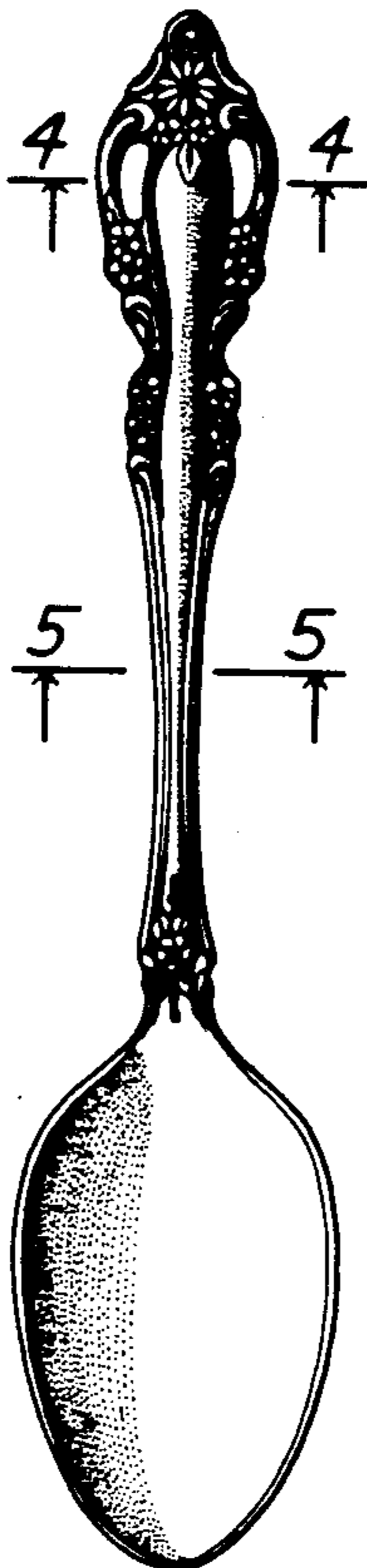


FIG. 1

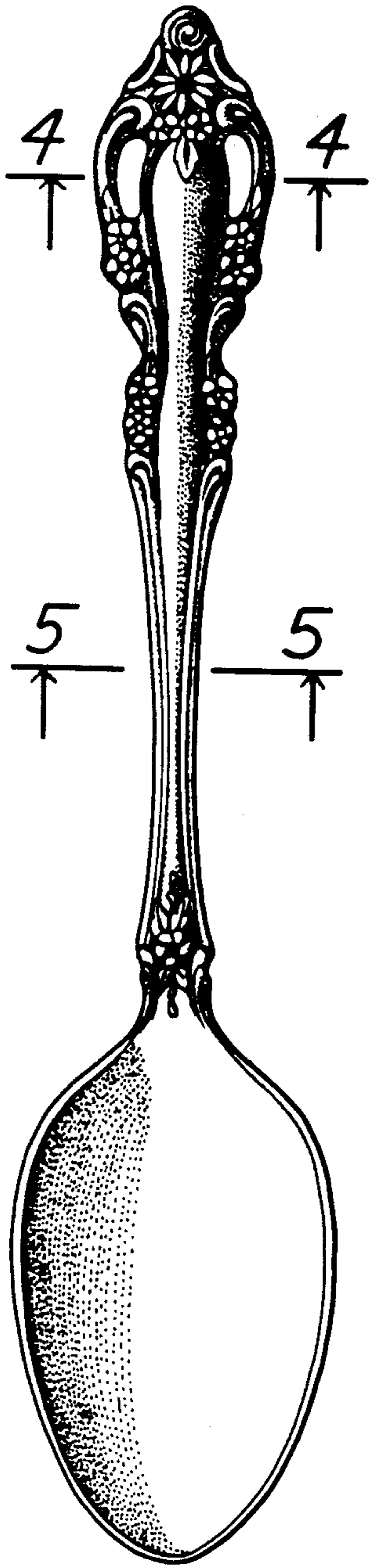


FIG. 2

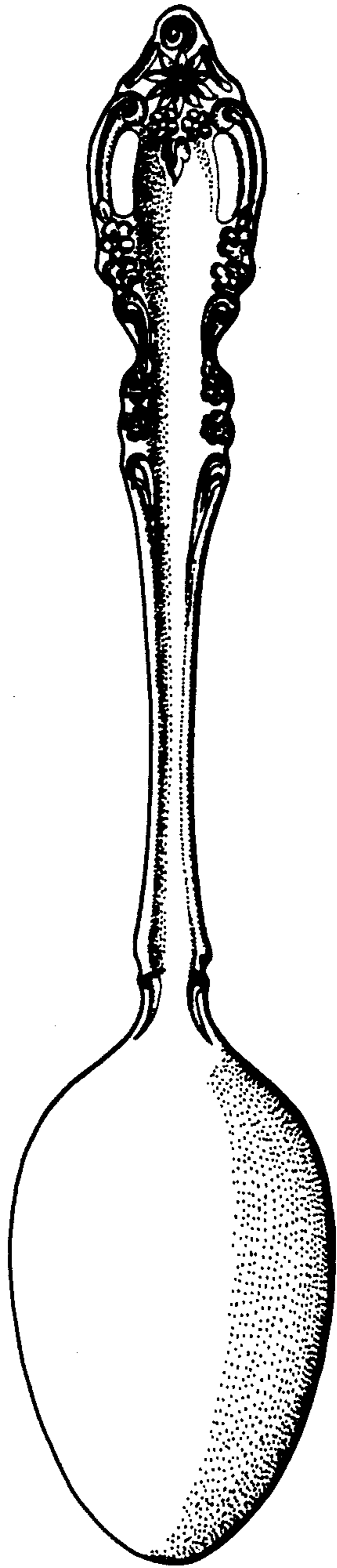


FIG. 3




FIG. 4



FIG. 5

