

[54] COMBINED ROPE AND TERMINAL UNIT THEREFOR

[76] Inventor: Frank D. Bruner, 10012 Emmet St., Omaha, Nebr. 68134

[**] Term: 14 Years

[21] Appl. No.: 763,784

[22] Filed: Jan. 31, 1977

[51] Int. Cl. D8-08

[52] U.S. Cl. D8/349; D8/356; D8/383; D8/396

[58] Field of Search 24/127, 115 L, 115 N, 24/129 R, 129 B, 136 L, 119, 136 K, 117, 118, 119, 120, 123; 339/276 T, 257 T, 276 S; D8/382, 383, 3-9, 354, 356, 382, 396

[56] References Cited

U.S. PATENT DOCUMENTS

212,553	2/1879	Haworth	24/129 R
D. 228,736	10/1973	Hall et al.	D8/383 X
1,470,261	10/1923	Harrington	24/127
2,677,863	5/1954	John	24/127
2,723,121	11/1955	Cartwright et al.	24/129 R

FOREIGN PATENT DOCUMENTS

35181	3/1906	Switzerland	24/127
-------	--------	-------------------	--------

Primary Examiner—A. Hugo Word
Attorney, Agent, or Firm—Louis J. Strom

[57] CLAIM

The ornamental design for a combined rope and terminal unit therefor, as shown.

DESCRIPTION

FIG. 1 is a perspective view of the inventive device showing my new design;
FIG. 2 is a side plan view of the device of FIG. 1;
FIG. 3 is a top plan view of FIG. 2; and
FIG. 4 is a bottom plan view of FIG. 2.





FIG. 1

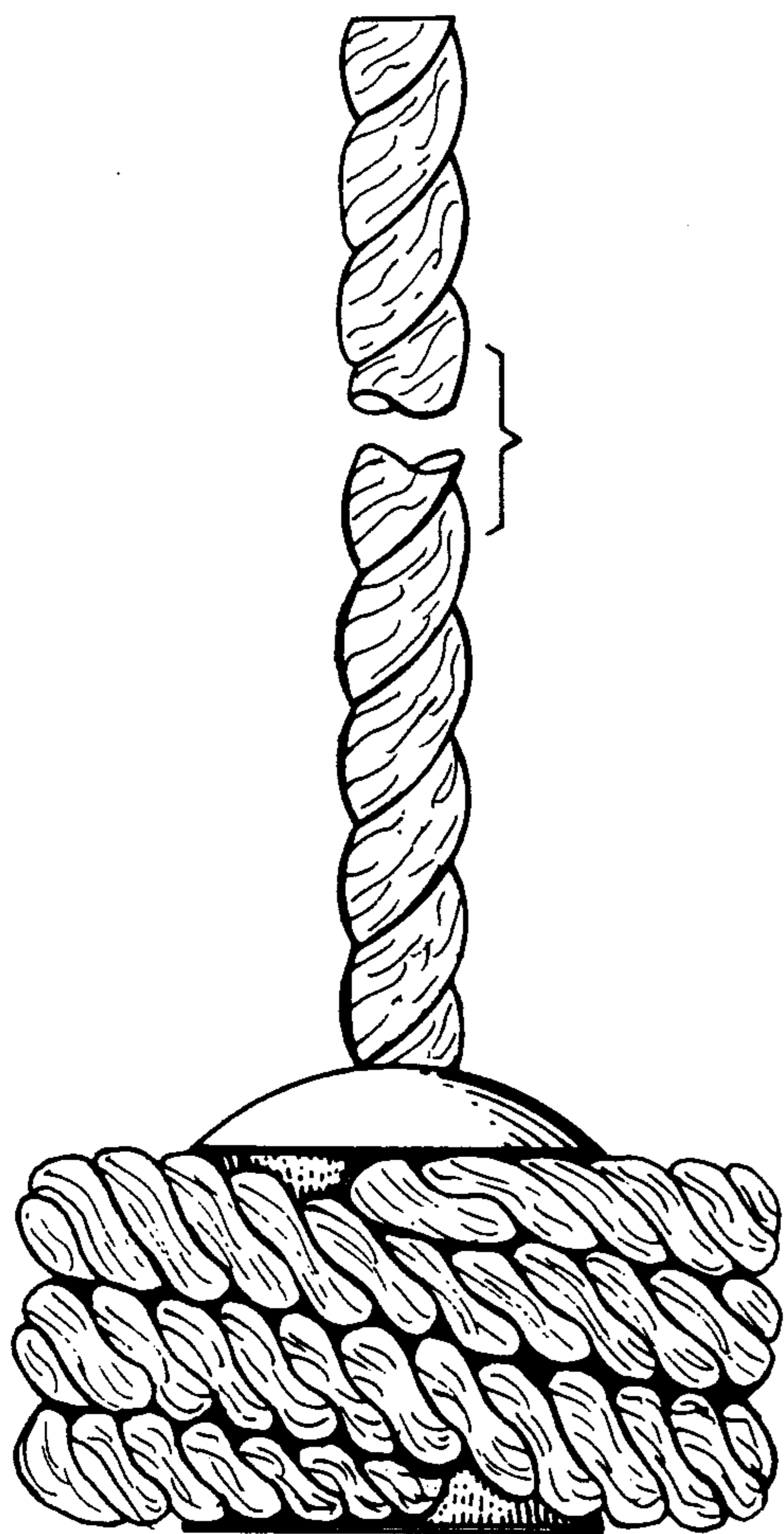


FIG. 2




FIG. 3




FIG. 4