

[54] **SHOE HEEL PROTECTOR**

[76] Inventor: **Michael Maccario**, 336 Huntley Rd.,  
Upper Darby, Pa. 19082

[\*\*] Term: **14 Years**

[21] Appl. No.: **844,119**

[22] Filed: **Oct. 20, 1977**

[51] Int. Cl. .... **D2-04**

[52] U.S. Cl. .... **D2/314**

[58] Field of Search ..... **D2/314, 277; 36/71,**  
**36/1, 88, 92, 93, 96, 7.1 A, 58.5, 58.6, 68, 69, 80,**  
**70 R, 73**

1,469,010 9/1923 Paladino ..... 36/55  
 2,090,683 8/1937 Koppe ..... 36/58.5  
 2,562,480 7/1951 Stout ..... 36/71 X  
 3,050,878 8/1962 Goeckner ..... 36/58.5  
 3,419,974 1/1969 Lange ..... 36/71 X

*Primary Examiner*—Nelson C. Holtje  
*Attorney, Agent, or Firm*—Karl L. Spivak

[57] **CLAIM**

The ornamental design for shoe heel protector, as shown and described.

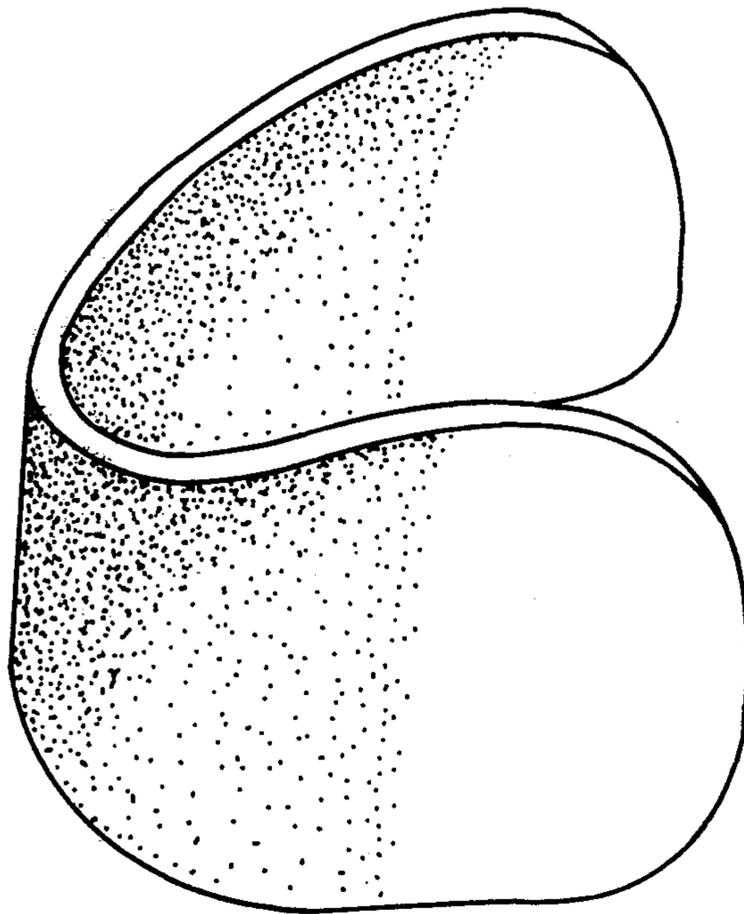
**DESCRIPTION**

FIG. 1 is an isometric view of a shoe heel protector showing my new design.  
 FIG. 2 is a right side elevational view thereof; the left side being a mirror image thereof.  
 FIG. 3 is a top plan view thereof;  
 FIG. 4 is a bottom plan view thereof;  
 FIG. 5 is a rear elevational view thereof;  
 FIG. 6 is a front elevational view thereof.

[56] **References Cited**

**U.S. PATENT DOCUMENTS**

D. 104,269 4/1937 Kuleff ..... D2/314  
 D. 120,419 5/1940 Elgin ..... D2/314  
 1,324,400 12/1919 Ludlam ..... 36/58.5



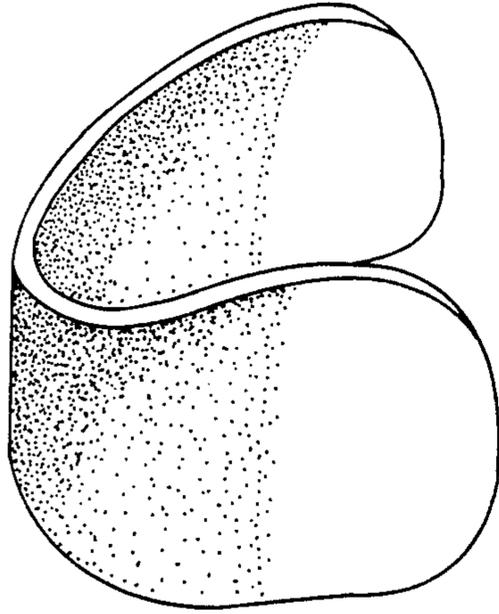


FIG. 1

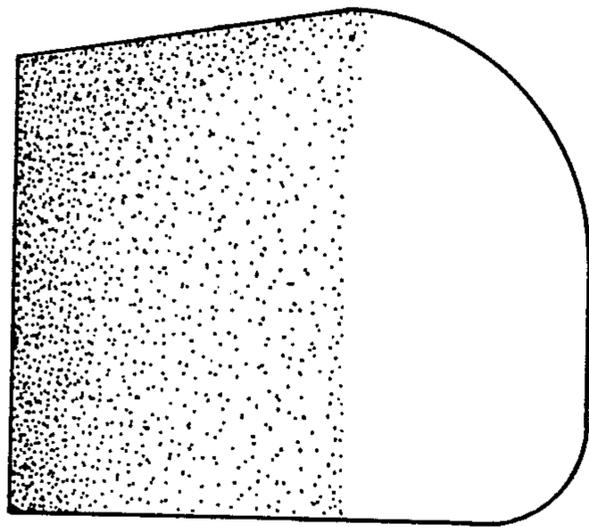


FIG. 2

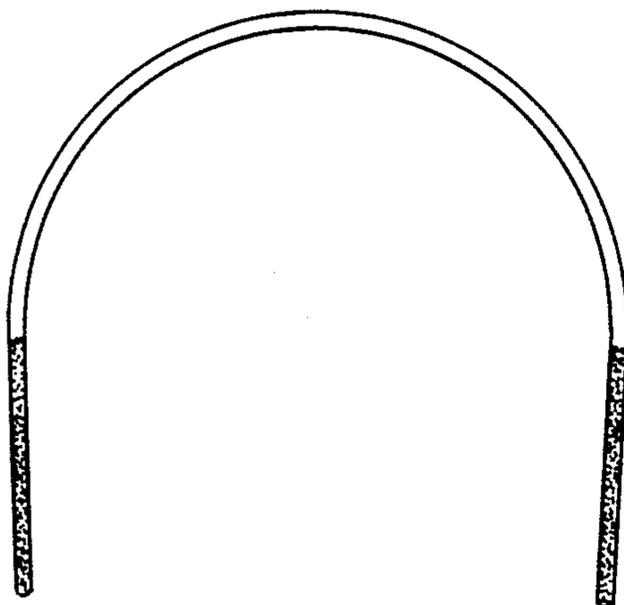


FIG. 3

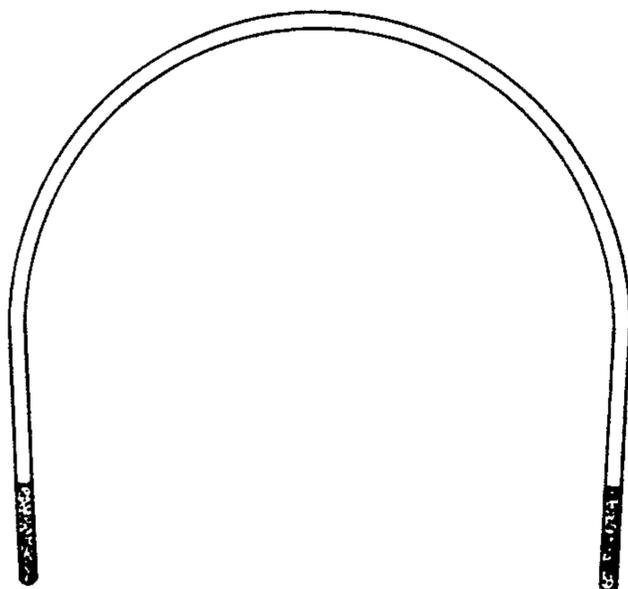


FIG. 4

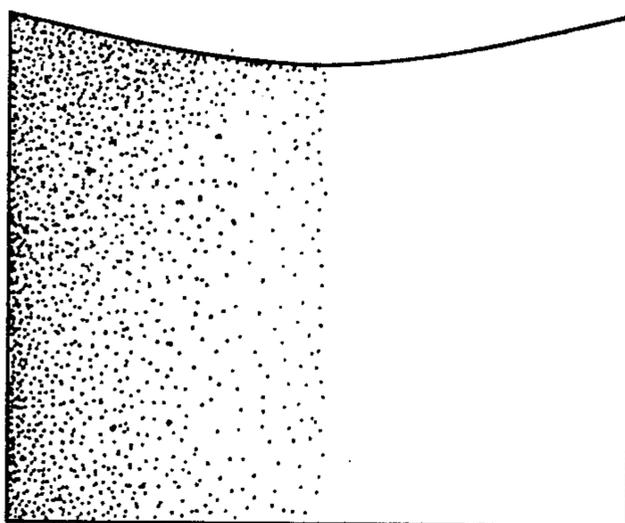


FIG. 5

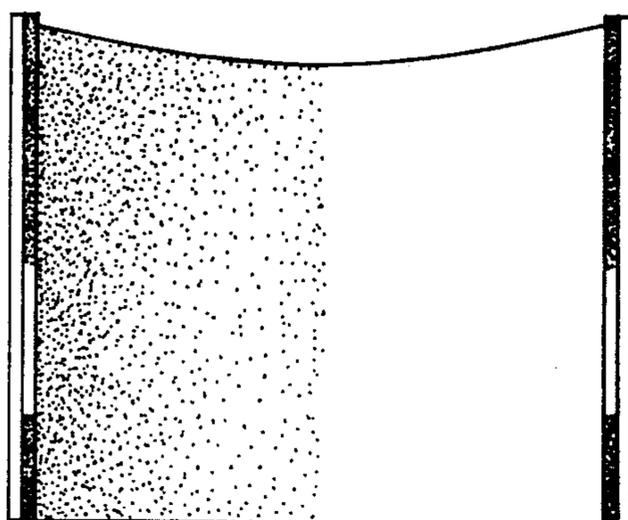


FIG. 6