

[54] FOOD OVEN OR SIMILAR ARTICLE

[75] Inventor: **Elvis Simon Zimmer**, Andover, Minn.

[73] Assignee: **Jeno F. Paulucci**, Duluth, Minn.

[**] Term: **14 Years**

[21] Appl. No.: **673,041**

[22] Filed: **Apr. 2, 1976**

[51] Int. Cl. **D15-08**

[52] U.S. Cl. **D15/108**

[58] Field of Search **D15/92, 104, 108; 126/25 R, 1 R, 4; 99/324, 325, 341, 352, 416-418, 422, 467, 468, 473, 480, 481, 360, 362, 365, 443 R, 443 C, 448; 219/214, 342, 443, 350, 352, 377, 429, 441, 388, 389, 400, 405, 411**

[56] **References Cited**

U.S. PATENT DOCUMENTS

2,908,791	10/1959	Torino et al.	99/352 UX
3,213,264	10/1965	Pritz	219/214
3,552,299	1/1971	Patoka	99/448 X
3,601,037	8/1971	Giaretta	99/443 C
3,847,069	11/1974	Guibert	99/365 X

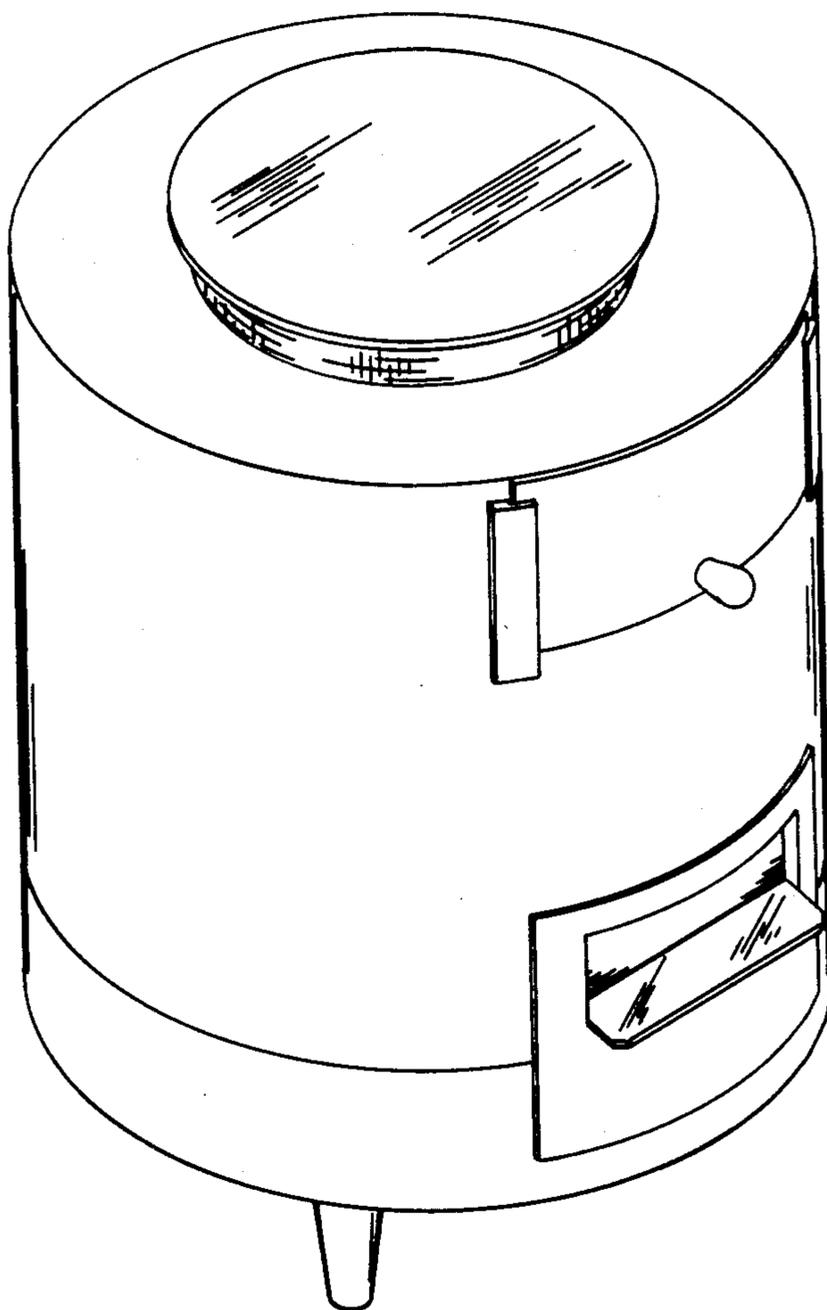
Primary Examiner—Wallace R. Burke
Assistant Examiner—Catherine Kemper
Attorney, Agent, or Firm—Henry C. Kovar

[57] **CLAIM**

The ornamental design for a food oven or similar article, substantially as shown and described.

DESCRIPTION

FIG. 1 is a perspective view from the upper front side of a food oven or similar article showing my new design; FIG. 2 is a top plan view thereof; FIG. 3 is a front elevational view thereof; FIG. 4 is a right side elevational view thereof, the left side being the mirror image of the right side; and FIG. 5 is a rear elevational view thereof. The bottom, not shown, is planar and unornamented.



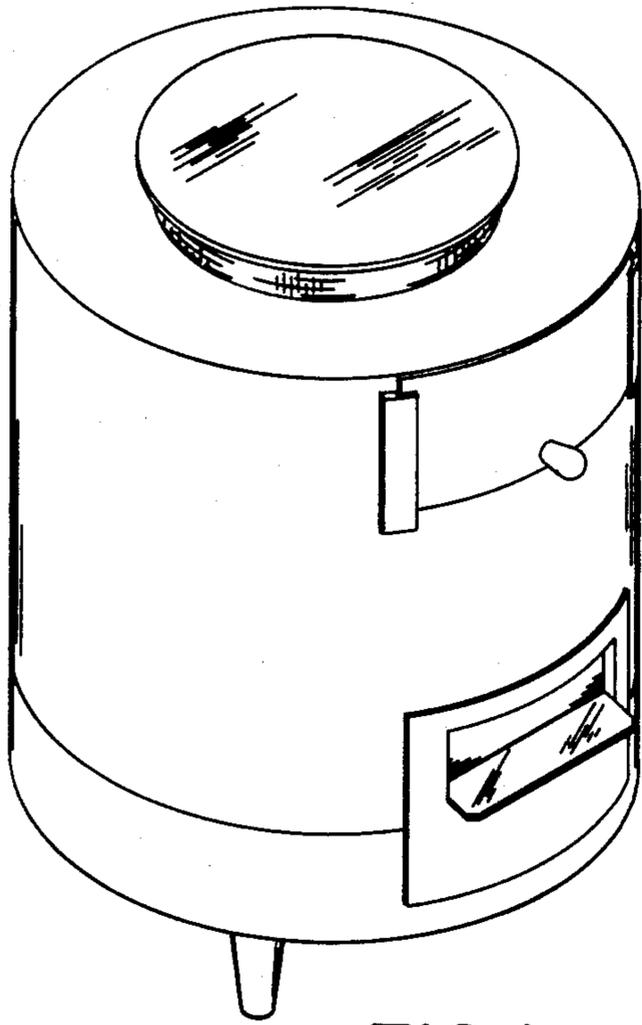


FIG. 1

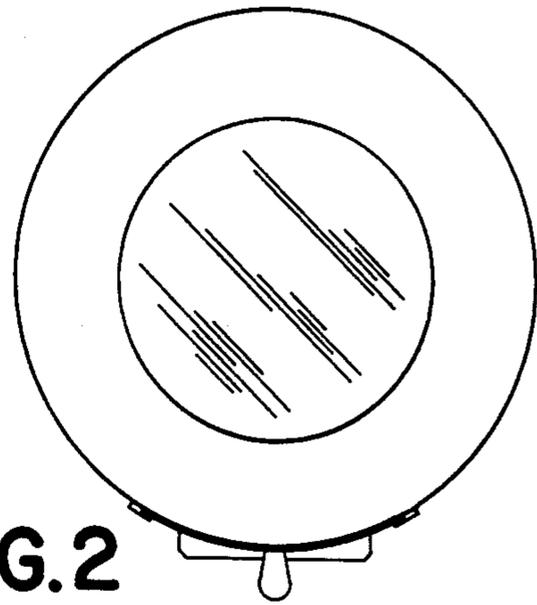


FIG. 2

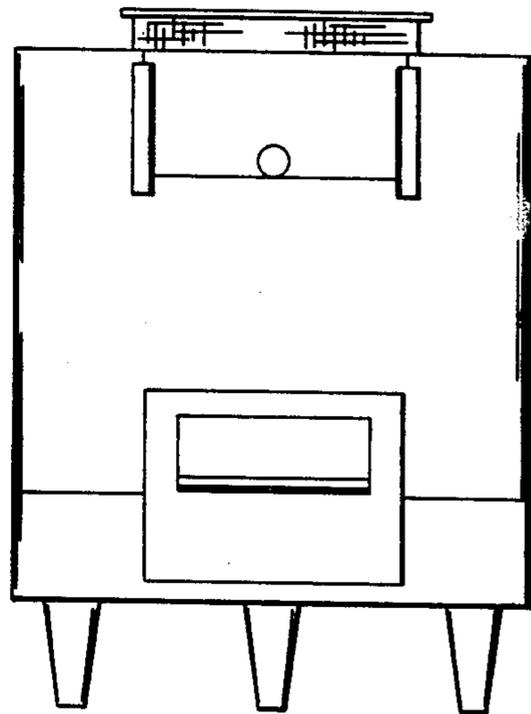


FIG. 3

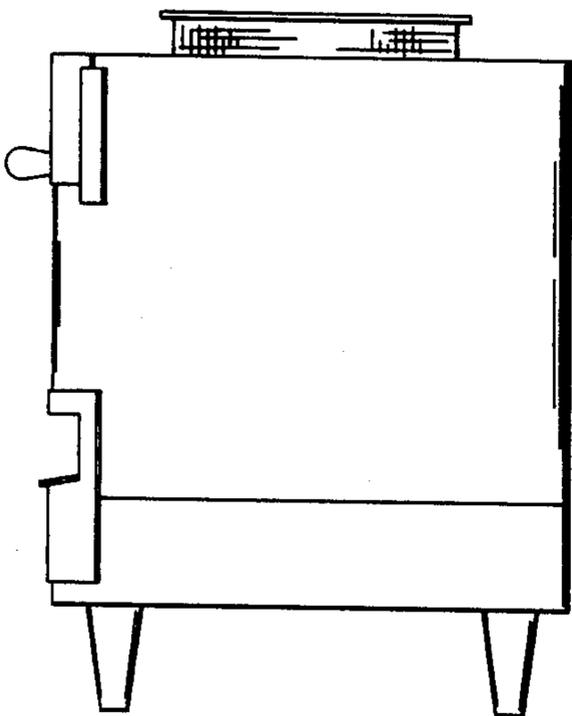


FIG. 4

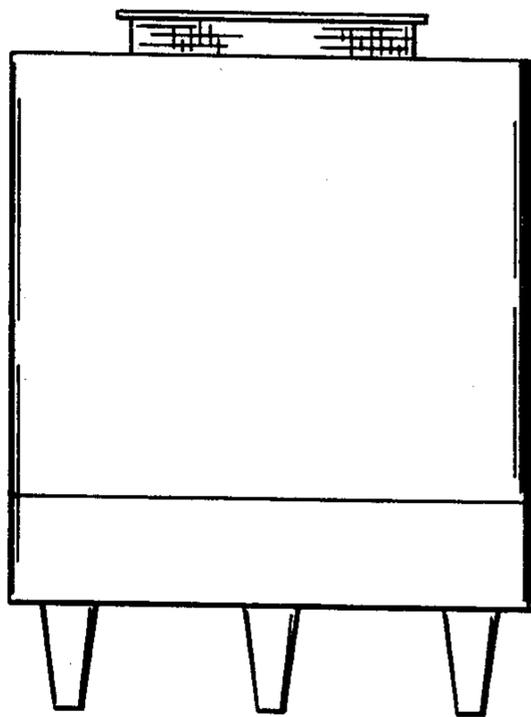


FIG. 5